

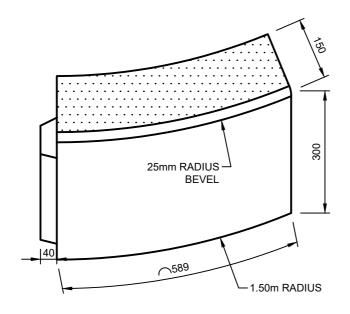
## Design and Construction Note 402.06

Standard Kerb Types and Installation Details

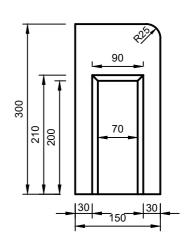
## Precast Concrete Radius Kerb

1.50m Radius

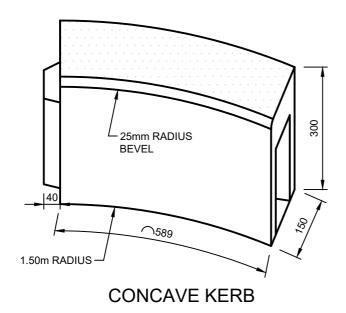
Reviewed: 17/10/2018

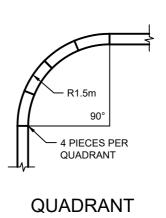


**CONVEX KERB** 



**END ELEVATION** 





## PRECAST CONCRETE RADIUS KERB - 1.50m RADIUS

ARC LENGTH: 589mm QTY PER QUADRANT: 4 CONVEX & CONCAVE

## General Note:

1. For more information on concrete, mixing and tolerances of precast concrete kerbs refer *Design and Construction Note* 402.00 - *Precast Concrete Kerbs General Specification*.