

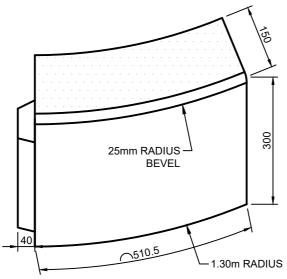
## Design and Construction Note 402.05

Standard Kerb Types and Installation Details

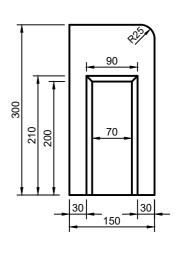
## Precast Concrete Radius Kerb

1.30m Radius

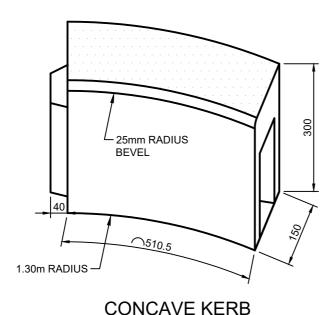
Reviewed: 17/10/2018




CONVEX KERB



**END ELEVATION** 





## PRECAST CONCRETE RADIUS KERB - 1.30m RADIUS

ARC LENGTH: 510.5mm QTY PER QUADRANT: 4 CONVEX & CONCAVE

## General Note:

 For more information on concrete, mixing and tolerances of precast concrete kerbs refer Design and Construction Note 402.00 - Precast Concrete Kerbs General Specification.