

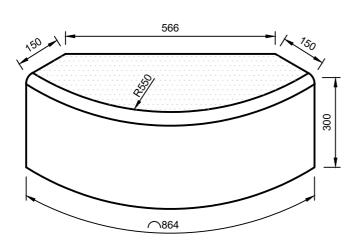
Design and Construction Note 402.04

Standard Kerb Types and Installation Details

Precast Concrete Radius Kerb

0.55m Radius

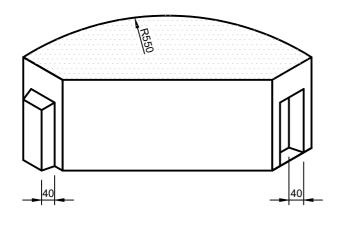
Reviewed: 17/10/2018

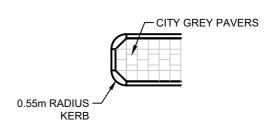


90 01 70 70 150

FRONT ISOMETRIC VIEW

END ELEVATION





REAR ISOMETRIC VIEW

TYPICAL USE

PRECAST CONCRETE RADIUS KERB - 0.55m RADIUS

ARC LENGTH: 864mm QTY PER QUADRANT: 1

General Note:

1. For more information on concrete, mixing and tolerances of precast concrete kerbs refer *Design and Construction Note* 402.00 - *Precast Concrete Kerbs General Specification*.