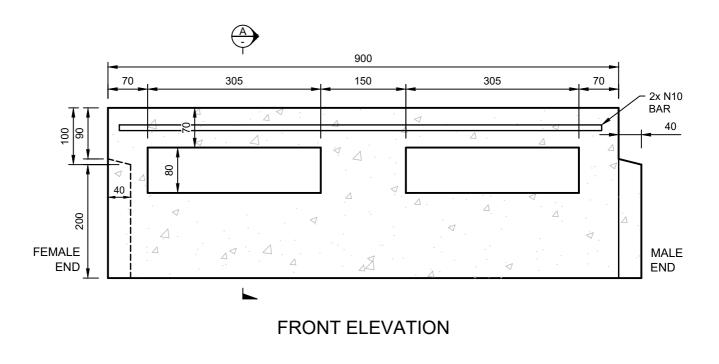
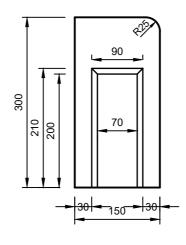


Design and Construction Note 402.03

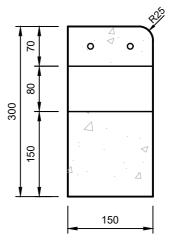
Standard Kerb Types and Installation Details Precast Concrete Lintel Kerb

For Side Entry Drainage Reviewed: 17/10/2018





END ELEVATION



SECTION A

PRECAST CONCRETE LINTEL KERB LENGTH: 900mm

General Note:

For more information on concrete, mixing and tolerances of precast concrete kerbs refer Design and Construction Note 1. 402.00 - Precast Concrete Kerbs General Specification.

Book 400 - Issued For Use