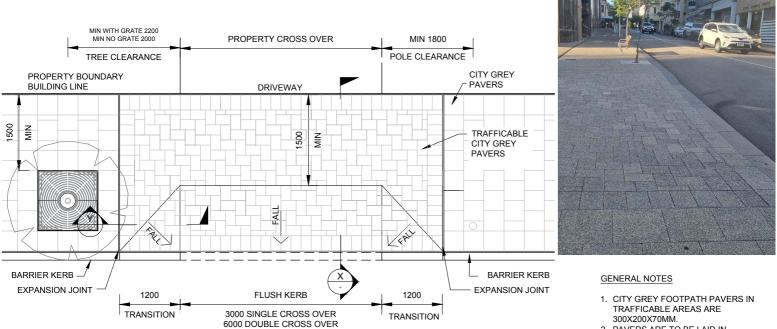
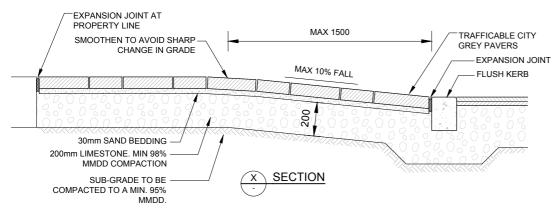
## VEHICLE CROSS-OVER - CITY GREY PAVING

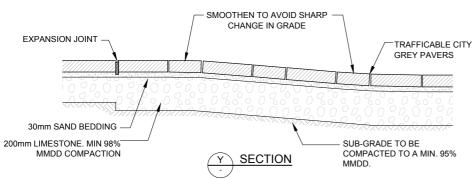
FOOTPATH AND PAVEMENT DESIGN

DRAWING NO





**PLAN** 



- 2. PAVERS ARE TO BE LAID IN HERRINGBONE PATTERN, AT A 90° ANGLE TO THE KERB.
- ON STREET WITH CURVE, PAVING TO BE ALIGNED WITH PREDOMINANT GEOMETRY OF ROAD, ALIGNMENT TO TRANSITION AT INTERSECTION OF **DRIVEWAYS**
- 4. LEAVE JOINTS OF 3-4MM BETWEEN THE SLABS AND FILL WITH 'PAVELOCK' SAND OR SIMILAR APPROVED.
- 5. ALL EXPANSION JOINTS SHALL BE 75MM X 10MM 'ABELFLEX' BUTYL MASTIC SEALANT (COLOUR: GREY)TO BE USED ON EXPANSION JOINTS OR SIMILAR APPROVED WITH 'PAVELOCK' SAND OR SIMILAR APPROVED
- CONCRETE PAVERS SHOULD BE A MINIMUM OF 28 DAYS OLD, PRIOR TO LAYING.
- 7. KERB OPTIONS:
  - GRANITE KERB
  - CONCRETE KERB