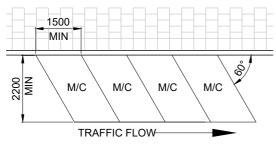
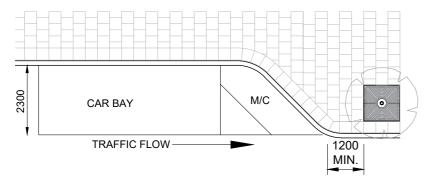
DESIGN & CONSTRUCTION NOTE ON-STREET MOTORCYCLE BAY DIMENSIONS

STREET LAYOUT AND PAVEMENT DESIGN GUIDELINES

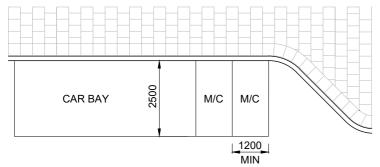
DRAWING NO 102.02 REVIEWED: 21.03.2024



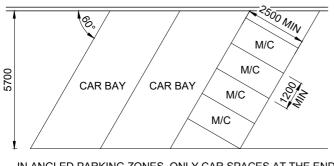
PREFERRED OPTION: 60° ANGLED BAYS. BAYS SHOULD BE ALIGNED WITH THE DIRECTION OF TRAFFIC FLOW. (Motorcycles reverse into bays and exit in forward motion.)



USE OF IRREGULAR SPACES AND UNDERSIZE REMNANTS SHOULD ALSO BE CONSIDERED FOR MOTORCYCLE PARKING



WHERE STREET TREES ARE SITUATED ON EXTENDED FOOTPATHS BETWEEN EMBAYMENTS, IT IS PREFERABLE FOR THE MOTORCYCLE BAY TO BE PLACED BETWEEN THE CAR BAY AND THE 'NIB'.

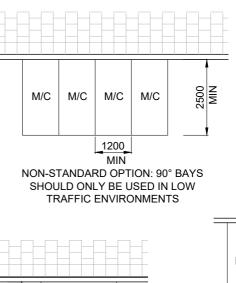


IN ANGLED PARKING ZONES, ONLY CAR SPACES AT THE ENDS CAN BE CONVERTED, AND THEN ONLY IF ROADWAY CROSSFALL IS NOT TOO STEEP.



General Notes

- Motorcycle parking zones are provided in most streetscapes.
- Use of irregular spaces and undersize kerbside remnants are usually used for motorcycles. however when there is a greater demand, motorcycle bays may be grouped together, in place of a car embayment.
- In situations where street trees are situated on extended footpaths between embayments, it is preferable for the motorcycle bay to be placed between the car bay and the 'nib'.
- 4. In accordance with AS2890.5:2020, the minimum size for a motorcycle parking space is 2.5m x 1.2m.
- 5. In narrow streets where parking embayments are less than 2.5m wide, angled motorcycle bays would be the preferred option.
- 6. Motorcycle parking is to be located in front of car bays.



M/C M/C M/C MIN SIZE OF A MOTORCYCLE PARKING SPACE IS: 2.5m x 1.2m MINIMUM 2.5m x 1.5m DESIRED



DISCLAIMER: THIS DOCUMENT HAS BEEN PREPARED BY THE CITY OF PERTH AND IS SUBJECT TO CHANGE. IT IS THE RESPONSIBILITY OF THE USER TO ENSURE THAT DESIGN AND CONSTRUCTION NOTE HAS NO FURTHER REVISIONS BY CHECKING https://perth.wa.gov.au/en/building-and-planning/building-and-works/building-and-construction-notes

MIN

M/C

2500

MIN

NON-STANDARD OPTION

SUITABLE IN NARROW STREETS