

Agenda

Agenda Briefing Session

17 November 2020

Notice of Meeting

To the Lord Mayor and Councillors

The next Agenda Briefing Session will be held on Tuesday, 17 November 2020 in the Council Chamber, Level 9, 27 St Georges Terrace, Perth commencing at 5pm.

Michelle Reynolds

Chief Executive Officer

12 November 2020

Information

This information is provided on matters which may affect members of the public. If you have any queries on procedural matters, please contact a member of the City's Governance team via governance@cityofperth.wa.gov.au

Question Time for the Public

An opportunity is available at Council meetings for members of the public to ask a question about any issue relating to the City. This time is available only for asking questions and not for making statements. Complex questions requiring research should be submitted as early as possible to allow the City time to prepare a response.

The Presiding Person may nominate a member of staff to answer the question and may also determine that any complex question requiring research be answered in writing. No debate or discussion can take place on any question or answer.

To ask a question, please complete the Public Question Time form available on the City's website <u>www.perth.wa.gov.au/council/council-meetings</u>.

Deputations

To submit a deputation request, please complete the Deputation Request form available on the City's website <u>www.perth.wa.gov.au/council/council-meetings</u>.

Disclaimer

Members of the public should note that in any discussion regarding any planning or other applications that any statement or intimation of approval made by any Commissioner or officer of the City during the course of any meeting is not intended to be, and is not to be taken as, notice of approval from the City. No action should be taken on any item discussed at a Council meeting prior to written advice on the resolution of the Council being received.

Any plans or documents contained in this agenda may be subject to copyright law provisions (*Copyright Act 1968, as amended*) and the express permission of the copyright owner(s) should be sought prior to their reproduction.

Table of Contents

1.	Declaration of opening5
2.	Acknowledgement of Country/Prayer5
3.	Attendance6
	3.1 Apologies6
	3.2 Leave of absence6
	3.3 Applications for leave of absence6
4.	Announcements by the Lord Mayor7
5.	Public Participation7
	5.1 Public Questions7
	5.2 Deputations7
6.	Disclosures of Interests7
7.	Confirmation of minutes7
8.	Questions by members which due notice has been given7
9.	Correspondence
10.	Petitions7
11.	Planning and Economic Development Alliance Reports8
	11.1 Signing of Memorandum of Understanding with Denpasar City, Indonesia8
12.	Community Development Alliance Reports
	12.1 COVID-19 Rebound Economic Development Sponsorship – Australasian Oil & Gas Exhibition & Conference
	12.2 Event Sponsorship Variations – West Coast Fever and Open House Perth 2020 22
	12.3 Lord Mayor's Distress Relief Fund – Appointment of Honorary Secretary and Honorary Treasurer
13.	' Infrastructure and Operations Alliance Reports
-	'Security Services – Facilities and Car Parks – RFT26-20/21' is presented under Item 17 as it contains confidential attachments
14.	Corporate Services Reports
	14.1 Monthly Financial Report for September 2020
	14.2 Schedule of Accounts Paid – September 2020

	14.3 Process for the Development of the 2021-2031 Strategic Community Plan	41
	14.4 Reserve Transfer Request	48
15.	Chief Executive Officer Reports	55
	15.1 Appointment of Government Architect to the Design Advisory Committee	55
16	Committee Reports	58
	Nil	58
17	Matters for which the meeting may be closed	59
	17.1 Security Services – Facilities and Car Parks – RFT26-20/21	59
18	Motions of which notice has been given	64
19	Urgent Business	64
20	Closure	64

1. Declaration of opening

2. Acknowledgement of Country/Prayer

Acknowledgement of Country

I respectfully acknowledge the Traditional Owners of the land on which we meet, the Whadjuk (Whad-juk) Nyoongar people of Western Australia, and pay my respects to Elders past and present. It is a privilege to be standing on Whadjuk Nyoongar country.

Prayer

Almighty God, under whose providence we hold responsibility for this City grant us wisdom to understand its present needs, foresight to anticipate its future growth, and grace to serve our fellow citizens with integrity and selfless devotion. And to Thee, be all blessing and glory forever. Amen.

3. Attendance

Elected members in attendance

Lord Mayor	Basil Zempilas (Presiding Member)
Deputy Lord Mayor	Sandy Anghie
Councillors	Di Bain
	Clyde Bevan
	Brent Fleeton
	Liam Gobbert
	Rebecca Gordon
	Viktor Ko
	Catherine Lezer

Officers in attendance	
Chief Executive Officer	Michelle Reynolds
General Manager Corporate Services	Bill Parker
General Manager Planning and Economic Development	Jayson Miragliotta
General Manager Community Development	Anne Banks-McAllister
General Manager Infrastructure and Operations	Chris Kopec
Project Director Strategic Finance (CFO)	Michael Kent
Alliance Manager Executive Services	Kylie Johnson
Alliance Manager Governance	Danielle Uniza
Governance Officer	Ashlee Rutigliano

3.1 Apologies

- 3.2 Leave of absence
- 3.3 Applications for leave of absence

This item will be dealt with at the Ordinary Council Meeting.

4. Announcements by the Lord Mayor

- 5. Public Participation
- 5.1 Public Questions
- 5.2 Deputations

6. Disclosures of Interests

7. Confirmation of minutes

This item will be dealt with at the Ordinary Council Meeting.

8. Questions by members which due notice has been given This item will be dealt with at the Ordinary Council Meeting.

9. Correspondence

This item will be dealt with at the Ordinary Council Meeting.

10. Petitions

This item will be dealt with at the Ordinary Council Meeting.

11. Planning and Economic Development Alliance Reports

11.1 Signing of Memorandum of Understanding with Denpasar City, Indonesia

Responsible Officer	Jayson Miragliotta
	General Manager Planning and Economic Development
Voting Requirement	Simple Majority
Attachments	Attachment 11.1A – Memorandum of Understanding between the City of Perth and Denpasar City
	Attachment 11.1B – Letter of Intent between the City of Perth and Denpasar City

Purpose

To seek Council's approval to execute a Memorandum of Understanding (MOU) between the City of Perth and Denpasar City regarding collaboration of economic development activities related to creative and digital economies.

Recommendation

That Council <u>APPROVES</u> the City signing and executing of a Memorandum of Understanding with Denpasar City, Indonesia, regarding cooperation between the two cities on the development of their creative and digital economies.

Background

- 1. In April 2017, the Australian Consul General in Bali, Dr Helena Studdert, met with representatives from the City of Perth to discuss the Consulate's role in Bali and to identify opportunities for possible collaborations between Perth and Bali.
- 2. Following initial discussions, Dr Studdert advised of an opportunity to progress a cooperative arrangement with Denpasar City around digital startups, and creative and digital economy exchanges. A six-person delegation from Denpasar City, including Mayor Ida Bagus Ria Mantra, visited Perth from 22-26 November 2018 to sign a Letter of Intent (Attachment 11.1B). As part of this visit, City Officers also coordinated a visit program that showcased the City's co-working spaces, business incubators, universities and digital ecosystem, as well as tourism and liveability aspects of Perth.
- 3. Council previously approved the signing of the MOU with Denpasar at its meeting on 29 October 2019, but due to the effects of COVID-19 and other issues, the MOU has not yet been executed. Given the recent election, it is considered appropriate for the newly elected Council to have visibility of the proposed MOU and to progress execution of the document.
- 4. A Memorandum of Understanding (MOU) (Attachment 11.1A) between the City of Perth and Denpasar City will include collaborations and exchange programs between startups, co-working spaces, universities and other related stakeholders over the next five years.

Discussion

- 5. The MOU (Attachment 11.1A) will establish a formal mechanism for Perth to collaborate with Denpasar City on initiatives related to the development of the digital and creative economy ecosystems within their respective cities. For this purpose, the term 'ecosystem' is regarded to mean the interrelation and activity between stakeholders, programs, workspaces, etc. within a specific location.
- 6. The MOU will be for a five-year period and cover areas such as training and development, business incubator programs, knowledge sharing and technology development. The MOU will establish connections and relationships between the ecosystems in each city, help facilitate exchange programs, give startup companies and entrepreneurs opportunities to learn more from experts in counterpart cities and provide potential market entry opportunities for local businesses to leverage the \$1.69 trillion-dollar Indonesian economy.
- 7. Progressing this MOU between Perth and Denpasar is in strong alignment with the City's economic development and international engagement objectives, which prioritise supporting emerging industries such as innovation and startup companies to increase economic diversification and increased engagement and economic activities with cities within the Indian Ocean Rim region.
- 8. Initiatives such as this will help to position Perth as a key destination for future Indonesian investment, which is timely given the rising middle class within Indonesia and the country's increasing economic

strength, with the nation pursuing an agenda of becoming one of the world's five largest economies by 2045.

- 9. The MOU is also in strong alignment with the WA State Government's Asian Engagement Strategy and the recently enacted Indonesia-Australia Comprehensive Economic Partnership Agreement (IA-CEPA).
- 10. The MOU will increase the level of collaboration and knowledge exchange related to startups and innovation between Perth and Denpasar which will benefit the stakeholders and residents of each of the respective cities. The City's role as a facilitator in helping to foster and encourage this collaboration will also strengthen connections and relationships between the City and local innovation sector stakeholders.
- 11. The current Mayor of Denpasar, Mayor Ida Bagus Ria Mantra, and his administration have been instrumental in the development of this opportunity. Regional elections will take place in Indonesia in December 2020 and as such, there is some time sensitivity around the commitment of the City of Perth to the MOU. The timely commitment of the City to the MOU will afford the Mayor the opportunity to realise this partnership whilst still in office.

Stakeholder Engagement

- 12. The City has liaised with various stakeholders involved in the local startup and innovation ecosystem regarding the collaboration opportunities with Denpasar including, but not limited to:
 - a. Startup WA.
 - b. Local co-working spaces and innovation centres.
 - c. Curtin University.
 - d. University of Western Australia.
 - e. Australia Indonesia Business Council.
 - f. Office of the Minister for Asian Engagement.
 - g. Department of Jobs, Tourism, Science and Innovation.
 - h. Australian Consulate-General in Bali.
 - i. Consulate-General of the Republic of Indonesia (WA).
 - j. Department of Foreign Affairs and Trade WA State Office.
- 13. All have expressed support for the City's relationship with Denpasar and are positive about the opportunities this collaboration may create.

Decision Implications

- 14. Following the City's previous support for the proposed MOU, a failure to approve and execute the MOU at this time may result in the City losing the opportunity for a positive economic development outcome.
- 15. The proposed MOU language has been developed over several months, with parties requiring feedback and multiple approvals from their respective levels of government. Any further changes to the current wording will need to be negotiated with all parties and will cause considerable delays to the execution of the document.

Strategic, Legal and Policy Implications

Strategic		
Strategic Community Plan Aspiration:	Prosperity A city with a diverse and resilient economy capitalising upon its unique competitive advantages and creative reputation, attracting sustainable investment in education, tourism, entertainment, commerce, technology and trade.	
Strategic Community Plan Objective:	Objective 4.7 Strategic investment and development driven by key opportunities such as direct international flights, student education, higher education and technology research and development.	
Issue Specific Strategies and Plans:	Not Applicable	

Legal and Policy		
Legislation:	Section 8 (g) of the City of Perth Act 2016	
	The proposed MOU with Denpasar City is in strong alignment with the objectives of the <i>City of Perth Act 2016</i> and the role the City has in representing the broader Perth area both nationally and internationally.	
Legal advice:	Not Applicable	
Policy	10.9 – City of Perth Common Seal and document Signing Authority, details the requirements for documents signed on behalf of the City.	
	Clause 3.2 - Specific Document Signing (Execution) Authorities in Accordance with Section 9.49A of the Act outlines the signatory required for specific documents to ensure requirements of section 9.49A of the <i>Local Government Act</i> <i>1995</i> are met.	

Financial Implications

The financial implications of the recommendation(s) are accommodated within the existing budget.

Account Number	1096-100-50-10117-7268	Operating
Account Description	Economic Development – International Engagement	
Total Budget	\$75,000	
Budget – This report	\$7,000	
Remaining Budget	\$68,000	

Budget Impact

Accommodated in existing approved budget

Relevant Documents

Indonesia-Australia Comprehensive Economic Partnership Agreement

Western Australia's Asian Engagement Strategy 2019-2030 'Our Future with Asia'

Further information

Not Applicable.

MEMORANDUM OF UNDERSTANDING BETWEEN THE CITY OF PERTH AND THE CITY GOVERNMENT OF DENPASAR BALI PROVINCE, THE REPUBLIC OF INDONESIA CONCERNING CREATIVE ECONOMY ECOSYSTEMS

The City of Perth and the City Government of Denpasar, Bali Province, the Republic of Indonesia hereinafter singularly referred to as "the Party" and collectively referred to as "the Parties":

RECOGNIZING the existence of friendly partnership and cooperation between the Republic of Indonesia and the Commonwealth of Australia;

NOTING the Letter of Intent between the City Government of Denpasar, Bali Province, the Republic of Indonesia and the City of Perth concerning Creative Economy Ecosystems signed by the Parties on November, 26th 2018 in Perth;

DESIRING to improve friendly relationship and cooperation between the Parties through the establishment of intergovernmental and inter-social relationship;

CONSIDERING the importance of equality and mutually beneficial principle;

PURSUANT to the prevailing laws and regulations in respective countries;

Have agreed as follows:

Article 1

Objective

The objective of this Memorandum of Understanding (MoU) is to establish cooperation between the Parties to collaborate in initiatives that support the development of creative economy ecosystem through exchanges and collaboration of skills, knowledge and resources between the two cities.

Article 2

Scope of Cooperation

The Parties have agreed the scope of cooperation of this MoU is as follows:

- a. Creative Economy;
- b. Business incubator program and curriculum; and
- c. Knowledge sharing and technology development.

Article 3

Technical Arrangement

- To facilitate the implementation of this MoU, the Parties shall conclude arrangements within the terms of this MoU, which shall cover the scope of cooperation as provided in Article 2 (two);
- Such arrangements shall be in conformity with this MoU, and shall specify the programs or project schedule, personnel involved, financial arrangement, responsibilities undertaken by the Parties and other necessary details:
- Subject to mutual written consent of the Parties, either Party may invite relevant third
 parties to take part in the implementation of the MoU as stated in Article 2 (two) as well
 as to arrange the involvement of third parties in each program to create the mutually
 beneficial cooperation in both cities;
- The Action Plan as referred in the paragraph 1 (one) should be signed no later than 6 (six) months after the signing of this MoU.

Article 4

Funding

Expenses arising out of the implementation of this MoU shall be borne by each Party and subject to the availability of funds and personnel.

Article 5

Intellectual Property Rights

- 1. Each Party shall respect the intellectual property rights of the other Party;
- Each Party shall be liable for any claim made by any third party on the ownership and legality of the use of the intellectual property rights which is brought in by the aforementioned Party for the implementation of the cooperation activities under this MoU;
- The Parties agree that any intellectual property developed by the Parties and arising under the implementation of this MoU will be jointly owned and:
 - Each Party shall be allowed to use such intellectual property for the purpose of maintaining, adapting, and improving the relevant property;
 - b. In the event the relevant intellectual property is used by the Party for commercial purposes, the other Party shall be entitled to obtain equitable portion of royalty.

Article 6

Joint Working Group

- The Parties shall establish a Joint Working Group to plan, prepare and recommend programs as well as to monitor and evaluate the progress of cooperation under this MoU;
- The members of the Joint Working Group will consist of representatives of the Parties and related government institutions. When needed, the Joint Working Group

may invite participation of representatives of the private sector subject to mutual written consent of the Parties;

 The Joint Working Group will meet annually or otherwise as agreed, alternately in Denpasar or Perth. If the annual meeting cannot be held in certain circumstances, documents shall be exchanged in lieu of such meeting.

Article 7

Confidentiality

If either Party wishes to disclose confidential data and/or information provided by the other Party for the implementation of this MoU, the disclosing Party shall obtain written consent from the other Party prior to the disclosure of such data and/or information.

Article 8

Limitation of Personnel Activities

- The Parties shall ensure that their personnel engaged in activities under this MoU shall comply with the laws and regulations and respect the sovereignty of both countries by refraining from conducting activities inconsistent with the objectives of this MoU.
- In the event of each Party's staffs or experts violating paragraph 1 (one) of this Article, the other Party may terminate this MoU and its programs under the scope of cooperation.

Article 9

Settlement of Differences

Any differences arising out of the interpretation or implementation of this MoU shall be settled amicably through diplomatic channel by means of consultation and/or negotiation between the Parties

Article 10

Amendment

- This MoU may be amended at any time in writing by mutual consent of the Parties. Concerned Party shall notify the other Party concerning the amendment through diplomatic channel. Such amendments shall enter into force on such date as may be determined by the Parties and shall form an integral part of this MoU;
- Any amendment shall not prejudice the rights and obligations arising from or based on this MoU prior to the date of such amendment.

Article 11

Entry into Force, Duration and Termination

- 1. This MoU shall enter into force on the date of its signing;
- This MoU shall be in force for a period of 5 (five) years and may be extended by mutual written consent of the Parties through diplomatic channel;

3. This MoU may be terminated by either party by giving 6 (six) months prior notice in writing to the other Party. Should this MoU be terminated, all arrangements or ongoing programs and activities made under this MoU shall remain in effect until their completion unless agreed otherwise by the Parties.

IN WITNESS WHEREOF, the undersigned, have signed this MoU.

DONE AND SIGNED duplicate in Denpasar on 2020 in Indonesian and English languages, all texts being equally authentic. In case of any difference in interpretation of this MoU, the English text shall prevail.

FOR THE CITY GOVERNMENT OF DENPASAR, BALI PROVINCE, THE REPUBLIC OF INDONESIA

FOR THE CITY OF PERTH,

I. B. RALDHARMAWIJAYA MANTRA MAYOR

LETTER OF INTENT BETWEEN THE CITY GOVERNMENT OF DENPASAR BALI PROVINCE, THE REPUBLIC OF INDONESIA AND THE CITY GOVERNMENT OF PERTH AUSTRALIA ON CREATIVE ECONOMY ECOSYSTEMS

The City Government of Denpasar, Bali Province, the Republic of Indonesia and the City Government of Perth, Australia, hereinafter referred as "the Parties";

Desiring to establish friendly relationship between two cities, and to develop mutual understanding as well as favorable cooperation between their citizens;

Recognizing the importance of the principles of equality and mutual benefit;

Pursuant to the prevailing laws and regulations of their respective countries;

Do hereby declare their intention to collaborate in initiatives that support the development of creative economy ecosystem through exchanges and collaboration of skills, knowledge and resources between the two cities, in the following fields:

1. Creative Economy;

Through the creation of an entrepreneur and startup founders exchange program between the city of Perth and Denpasar.

2. Business incubator program and curriculum;

Facilitating and encouraging collaboration and connections between coworking spaces and incubator programs in the city of Perth and Denpasar.

3. Knowledge sharing and technology development;

Engaging in regular knowledge exchange and information sharing regarding initiatives that helps to develop each cities innovation ecosystem.

The implementation of this cooperation will be based on agreed areas and will be followed by the signing of Memorandum of Understanding (MoU) and to be signed by the Parties no later than 1 (one) year after the signing of this document.

Done in duplicate in Perth, Australia on November 26 2018, in two sets of original copies, one each in Indonesian and English, all texts are being equally authentic.

for the City Government of Denpasar, Bali Province the Republic of Indonesia,

IDA BÁGUS RAI DHARMAWIJAYA MANTRA MAYOR OF DENPASAR for The City Government of Perth Australia

<u>ERIC LUMSDEN</u> CHAIR OF COMMISSIONERS

PERNYATAAN KEHENDAK ANTARA PEMERINTAH KOTA DENPASAR PROVINSI BALI, REPUBLIK INDONESIA DAN PEMERINTAH KOTA PERTH AUSTRALIA MENGENAI EKOSISTEM EKONOMI KREATIF

Pemerintah Kota Denpasar, Provinsi Bali, Republik Indonesia, dan Pemerintah Kota Perth, Australia, selanjutnya disebut sebagai "Para Pihak";

Berkeinginan untuk membentuk hubungan yang baik antara kedua kota dan membangun rasa saling pengertian dan kerja sama yang menguntungkan bagi masyarakat kedua kota;

Mengakui pentingnya prinsip persamaan dan saling menguntungkan;

Tunduk pada hukum dan peraturan yang berlaku di kedua negara;

Dengan ini menyatakan kehendak Para Pihak dalam membentuk kemitraan dan kerja sama sebagai dasar pengembangan ekosistem ekonomi kreatif melalui pertukaran dan kolaborasi keterampilan, pengetahuan dan sumber daya di antara kedua kota tersebut, dalam bidang-bidang berikut:

1. Ekonomi kreatif;

Dengan penciptaan program pertukaran wirausaha dan pemilik usaha rintisan antara kota Perth dan Denpasar.

2. Pengembangan program dan kurikulum inkubator bisnis;

Memfasilitasi dan mendorong kolaborasi dan hubungan antara ruang kerja bersama dan program inkubator di kota Perth dan Denpasar.

Pengembangan pengetahuan dan teknologi;

Kota Perth dan Denpasar terlibat dalam pertukaran pengetahuan dan berbagi informasi secara biasa mengenai inisiatif yang membantu mengembangkan ekosistem inovasi masing-masing kota.

Pelaksanaan kerja sama tersebut akan didasarkan pada bidang-bidang yang telah disetujui dan akan ditindaklanjuti dalam penandatanganan Memorandum Saling Pengertian (MSP) yang akan ditanda tangani Para Pihak tidak lebih dari 1 (satu) tahun setelah penandatanganan dokumen ini.

Dibuat secara duplikat di Perth, Australia pada tanggal 26 Nopember 2018 dalam 2 (dua) dokumen asli, masing-masing dalam bahasa Indonesia dan bahasa Inggris, semua naskah memiliki otentitas yang sama.

untuk Pemerintah Kota Denpasar, Provinsi Bali Republik Indonesia

IDA BAGUS RAI DHARMAWIJAYA MANTRA WALIKOTA DENPASAR

untuk Pemerintah Kota

Perth Australia

ERIS/LUMSDEN CHAIR OF COMMISSIONERS

12. Community Development Alliance Reports

12.1 COVID-19 Rebound Economic Development Sponsorship – Australasian Oil & Gas Exhibition & Conference

Responsible Officer	Anne Banks-McAllister, General Manager, Community Development
Voting Requirement	Simple Majority
Attachments	Nil

Purpose

To recommend that an Economic Development Sponsorship be awarded to Diversified Communication Australia Pty Ltd, under the COVID-19 Grants and Sponsorship Program.

Recommendation

That Council <u>APPROVES</u> an Economic Development Sponsorship of \$50,000 (ex GST) to Diversified Communication Australia Pty Ltd for the Australasian Oil & Gas Exhibition & Conference 2021.

Background

- 1. This request for sponsorship is for the Australasian Oil & Gas Exhibition & Conference 2021 (AOG), presented by Diversified Communication Australia Pty Ltd. AOG is Australia's largest and most international oil and gas industry event. The event has been staged in Perth annually for the past 39 years supported by the City through sponsorship since 2009. The City's contribution is a key factor in retaining the event in Perth, as it is highly attractive in terms of profile, visitation and economic impact. Other markets (Queensland in particular) have shown strong interest in attracting this event to move to their city.
- 2. As part of the City's economic development activities, the City seeks to strategically engage with key industry sectors to assist in nurturing a thriving, diverse and competitive business environment.
- 3. Mining, resources and energy are identified in the COVID-19 Rebound Grants and Sponsorship Program Guidelines as a sector of key strategic importance for the Perth economy. Funding is available to projects that:
 - a. promote Perth as an international energy and resources city (including emerging renewable energy technologies)
 - b. promote and showcase local expertise in resource and energy, (particularly regarding technological innovation, research and development)
 - c. foster and strengthen exports, international networks and collaboration in resources and energy, including knowledge exchange opportunities.

Energy and Resources Sector – WA Context

4. Western Australia has a natural endowment of minerals and energy resources and Perth has established itself as a global energy city. Perth is the resource and energy capital of the Indo-Pacific Region. The city is home to many international resource and energy companies, with eight of the world's 14 largest international energy companies having offices in Perth.

The Economic Value of the Energy and Resources Sector in WA

5. The energy and resource sector is a major contributor to the WA economy through revenue, investment and employment. In a statement¹ by the State Government published on the 25 September 2020, in 2019/20 WA's resources industry recorded \$172 billion in sales, \$19 billion in investment and 135,000 people employed in the resources sector. There are currently more than \$100 billion worth of projects under development.

Discussion

Applicant Details

Entity Name	Diversified Communications Australia Pty Ltd
Entity Type	Australian Private Company
ABN	18 006 002 286
ABN status	Active
ATO Endorsed Charity type	Not endorsed

6. Diversified Communications Australia is a media and communications company which specialises in bringing together targeted business audiences together through trade shows, exhibitions, conferences, summits and digital publishing solutions.

Project Details

Category	Economic Development Sponsorship	
Project title	Australasian Oil & Gas Exhibition & Conference (AOG)	
Project date	10 – 11 March 2021	
Venue	Perth Convention and Exhibition Centre (PCEC) Hyatt Regency is the Official hotel of AOG	
Estimated attendance 4,500		
Total project cost	\$1,222,000	
Total amount requested	\$50,000 (4% of the total project cost)	
Recommendation	Approval	
Recommendation amount	\$50,000 (4% of the total project cost)	
Assessment score	58.3 out of 65 (90%)	

Australasian Oil & Gas Exhibition & Conference

- 7. AOG is Australia's largest and most international oil and gas industry event. The event has been staged in Perth annually for the past 39 years and has grown to be the largest oil and gas event of its type in the southern hemisphere. The City of Perth has supported AOG through sponsorship since 2009.
- 8. AOG highlights Perth's significance as a major oil and gas city and showcases its local expertise, capability, desirability, opportunities in investment, supply chain, research and education. AOG connects the entire oil and gas supply chain fostering opportunity and facilitating the promotion of WA as a global leader.
- 9. AOG fosters and strengthens international networks and collaboration in resources and energy, including knowledge exchange opportunities. AOG informs and connects Perth's energy and resource sector with opportunities via the Operator Forward Work Plan² briefings, Industry Supply Forum and networking events.

- 10. In 2021, AOG will be rebranded "AOG Energy" to reflect the energy transition in the oil and gas industry and will have an increased focus on new energies such as hydrogen, renewables, emission reduction technology, and the importance of local capabilities in driving the industry forward.
- 11. The travel restrictions resulting from the COVID-19 pandemic have had a profound impact on tourism, including business travel, and have required AOG to review their event delivery mode.
- 12. To maintain engagement with international and interstate clients/attendees, the AOG conference will be delivered both in-person and virtually. All conference sessions will be recorded and repackaged for virtual access. Presenters will have an opportunity to present a more condensed presentation and be available for live Q&A sessions virtually via the Event Air platform. AOG will demonstrate to the international audience that WA is still open for business, thus ensuring the energy and resources sector in Perth is well-positioned to emerge strongly from COVID-19.
- 13. The event will feature an expected 100 company exhibition, 80 speaker conference, and a host of educational and networking events. Border restrictions currently in place will create more of a local focus on COVID recovery, job opportunities and local content.
- 14. In 2020, AOG was attended by 5987 industry professionals consisting of: 721 from overseas, 685 from interstate, 1465 from the City of Perth local government area and 3115 from the rest of Western Australia.
- 15. Event components comprise the following:
 - a. <u>Exhibition</u>

An opportunity for the local industry to showcase its operations and to meet exhibitors from around the world and network with attendees. Four specialised industry zones showcase the latest products and innovations across the oil and gas sectors. These industry zones are: Subsea & Marine, Automation & Digital Technology, Asset Integrity and Health & Safety.

b. <u>Conference Forums</u>

A platform for WA companies to present their capability and network with delegates from specific industry sectors. Leading thinkers share their knowledge and expertise, discuss trends and challenges across dedicated forums - Industry Supply, Knowledge and Subsea.

In 2021, organisers will introduce an Oil & Gas Industry Supplier Forum where major operators such as Woodside, Chevron and Shell will engage with local suppliers to provide information and better access to projects to increase local content by way of presenting their Forward Work Plans.

c. <u>Education and Networking Events</u>

Dedicated networking functions provide a platform for oil and gas professionals to celebrate the industry, connect with clients and develop relationships, including:

i. Subsea Welcome Drinks: a welcome event for Subsea industry exhibitors and delegates at Tiny's Bar.

- ii. AOG Diversity & Inclusion Breakfast: convened by the AOG Diversity & Inclusion Committee, this breakfast explores issues relevant to D&I in the oil and gas industry including issues of gender, LGBTI+, race, ability, religion and ages.
- iii. AOG Opening Party: the major networking event of AOG welcoming all speakers, delegates, exhibitors and visitors.
- 16. AOG receives major sponsorship from the State Government of Western Australia and Woodside Energy and is supported by the Federal Government-funded National Energy Resources Australia (NERA) Industry Growth Centre, Society for Underwater Technology, Subsea Energy Australia, Subsea UK, Engineers Australia, UWA, Curtin University, Institute of Instrumentation Control & Automation, Australian Institute for Non-destructive Testing, Royal Institution of Naval Architects, UK Trade & Industry, Scottish Development International, NORWEP Norway and the Petroleum Club of WA.

AOG's Support for the Energy and Resources Sector

- 17. AOG supports the growth and development of the industry supply chain by showcasing WA capability and business opportunities via the exhibition, conference presentations and networking; leading to investment from organisations outside of WA, including setting up local operations, joint ventures and partnerships with local companies.
- 18. In 2020, AOG engaged Audit Media Association of Australia to conduct an impact report. Key insights from the AOG 2020 post-event report, included:
 - a. AOG 2020 had a direct economic impact of over \$20 million from attendee spend on travel, accommodation, meals, hospitality, stand construction, equipment hire, staffing, promotion and tourism;
 - b. AOG generated significant investment in WA with 19% of exhibitors and 14.9% of visitors surveyed reported making an investment in WA as a result of the event. This is a 10.7% and 3.9% increase respectively on 2019.
 - c. 89.3% of exhibitors surveyed consider exhibiting at AOG important for their business; and
 - d. 92% of exhibitors and 81% of visitors surveyed would recommend Perth as a business or investment destination to friends or colleagues.

Year	Amount	Project
2015-16	\$50,000	AOG 2016
2016-17	\$50,000	AOG 2017
2017-18	\$50,000	AOG 2018
2018-19	\$50,000	AOG 2019
2019-20	\$50,000	AOG 2020
TOTAL	<u>\$250,000</u>	

Previous Support and Acquittals (5 year period)

19. The City of Perth has received an acquittal for the previous support and City Officers can confirm that all previous funding has been satisfactorily acquitted.

Sponsorship Recognition

- 20. In addition to the broader benefits of the sponsorship outlined above, the applicant will provide the following opportunities for acknowledgement of the City's support:
 - a. Recognition as a Principal Sponsor, with logo recognition on promotional material including:
 - i. The AOG website and registration page;
 - ii. Four(4) page lift out feature in the West Australian Newspaper;
 - iii. Electronic direct mails (includes a link) to over 30,000 industry contacts;
 - iv. Event promotional collateral over 60,000 will be distributed by direct mail pieces, EDM, inserts, activations and by exhibitor distribution;
 - v. Trade magazine advertisements in leading Australian and international journals including (based on AOG 2020 media deals): Oil and Gas Australia, Australasian Oil and Gas, Business News, Australian Energy Review, Gas Today, LNG Industry, OE Magazine, Safety Solutions, What's New in Process Technology, Upstream, World Pipelines, Oilfield Technology; and
 - vi. Event signage.
 - b. The opportunity to host the City of Perth 'Recharge Lounge' in the exhibition including the ability to meet the delegates and distribute promotional literature;
 - c. Opportunity to contribute two questions for the post event exhibitor and visitor survey; and
 - d. An advertisement in the official AOG Show Guide and an advertisement in the official AOG Map Guide.

Economic Development Sponsorship - Assessment Scorecard

- 21. The application was assessed by a panel of three staff from across the Community Development and Planning and Economic Development Alliances, in accordance with Policy 18.13 Grants and Sponsorship Policy.
- 22. The application has received an assessment score well above the 65% minimum threshold required for support. The assessment score of 90% is considered very high when benchmarked against other applications in this program and indicates a strong alignment with the objectives of the program.

Essential Assessment Criteria All applicants are assessed on the following criteria:	Score (max 5)
Alignment with a Key Sector	
To what extent does the project support the growth and development of an established or emerging key sector, that represents strategic importance to the City of Perth's economy?	
To what extent does the project assist the City of Perth in developing a compelling narrative on our unique selling points and raise the profile and reputation of the City or Perth as a premier Capital City to do business within the relevant sector?	
Prestige and Significance	
To what extent does the applicant demonstrate prestige and significance through the quality of proposed speakers, participants, sponsors, media or the involvement or endorsement from international federations and organisations?	
Project Plan and Other Funding Sources	
Has the applicant provided evidence of a robust project plan?	4.3

Has the applicant included a budget detailing investment through a variety of funding sources, illustrating that the project is not reliant on City of Perth funding to be delivered?	-
Has the applicant demonstrated what specific elements the City of Perth funding i supporting and what extra capacity the funding will enable?	s4
Sponsorship Benefits	
Please rate the level of benefits and recognition provided to the City	4.2
Sub-total 32 out of 35	
Additional Project Outcomes	Score (max 5)
Applicants must address at least two of the following six outcome areas. Applicants cal	า
address as many outcome areas as are relevant to the project or initiative.	
Outcome 1. Investment Attraction	4.3
Outcome 2. International Business Development	4.5
Outcome 3. Short term Direct Economic Benefits	4.3
Outcome 4. Long term Economic Development	4.2
Outcome 5. Professional Development, Training and Skill Development	4.3
Outcome 6. Linkages and Knowledge Exchange	4.7
Sub-total 26.3 out of 30	
TOTAL ASSESSMENT SCORE: 58.3 out of 65 (90%)	

23. An Economic Development Sponsorship of \$50,000 is recommended. City funding will enable AOG to present the conference at no cost to attendees, promote the show internationally (subject to COVID restrictions being lifted) and provide virtual access to international and interstate participants who are not able to attend in person due to border restrictions.

Stakeholder Engagement

Not applicable

Decision Implications

24. If the sponsorship is not approved at the recommended level or declined, this is likely to have a significant impact on the success of AOG 2021. Other markets (Queensland in particular) have shown strong interest in attracting this event to move to their city in the past. The City's support is important for keeping the event in Western Australia.

Strategic, Legal and Policy Alignment

Strategic		
Strategic Community Plan Aspiration:	Prosperity A city with a diverse and resilient economy capitalising upon its unique competitive advantages and creative reputation, attracting sustainable investment in education, tourism, entertainment, commerce, technology and trade.	
Strategic Community Plan Objective:	Objective 4.1 A sustained increase in leisure and business tourism visitation. Objective 4.7 Strategic investment and development driven by key opportunities such as direct international flights, student education, higher education and technology research and development.	
Issue Specific Strategies and Plans:	COVID-19 Economic Rebound Strategy 6.2 Re-invent and Revive, Table 4.	
Legal and Policy		
Legislation:	Not applicable	
Legal advice:	Not applicable	
Policy:	18.13 – Sponsorship and Grants The policy directs that there be a consistent and transparent assessment process and criteria to guide recommendations to Council. An eligibility check has been conducted on this application to ensure it is compliant with the Policy and the necessary assessment process has been followed.	

Financial Implications

The financial implications of the recommendation are accommodated within the existing budget.

Account Number	SP 1066 100 50 10095 7901	Operating
Account Description	Economic Development Sponsorship	
Total Budget	\$690,000	
Budget – This report	\$50,000	
Existing commitments previously approved by Council	\$385,000	
Remaining Budget	\$255,000	
Budget Impact	Accommodated in existing approved	budget

Relevant Documents

COVID-19 Grants and Sponsorship Program Guidelines

Further information

Not applicable

12.2 Event Sponsorship Variations – West Coast Fever and Open House Perth 2020

Responsible Officer	Anne Banks-McAllister, General Manager Community Development
Voting Requirement	Simple Majority
Attachments	Attachment 12.2A – Event Sponsorship Variation – West Coast Fever Attachment 12.2B – Event Sponsorship Variation – Open House Perth

Purpose

To recommend variations to existing contracts to decrease sponsorship contributions to:

- West Coast Fever Netball Club Ltd from \$150,000 to \$20,000
- Open House Perth from \$40,000 to \$20,000

Recommendation

That Council <u>APPROVES</u> the recommended variations to Sponsorship Contracts for:

- a. West Coast Fever Netball Club Ltd for the West Coast Fever 2020 season to be decreased from an existing sponsorship value of \$150,000 to a new total sponsorship value of \$20,000 excl GST
- b. Open House Perth for Open House Perth 2020 to be decreased from an existing sponsorship value of \$40,000 to a new total sponsorship value of \$20,000 excl GST

Background

- 1. The COVID-19 pandemic is having a significant impact on the City's arts, events, community and business sectors. Following the onset of the pandemic in March 2020, restrictions on public gatherings, physical distancing and travel have resulted in many events being cancelled, postponed or changing their mode of delivery.
- 2. As part of the City's response to COVID-19, the City has worked closely with funded organisations to develop alternative ways of achieving grant and sponsorship outcomes. The aim has been to work flexibly with organisations to support realistic variations to delivery outcomes in existing funding contracts.
- 3. Requests for variations to funding contracts have been assessed on the following criteria:
 - a. Alignment to the intended outcomes of the funding program and original proposal
 - b. Support to the organisation and industry / sector during this time
 - c. Contractual benefits already delivered or activities already undertaken
 - d. Demonstration of financial hardship
 - e. Alignment with the key priorities of the City's COVID-19 Economic Rebound Strategy.
- 4. Organisations have also been asked to include alternative sponsorship benefits for any contracted benefit that may no longer be able to be delivered.

Discussion

- 5. Part funding is recommended for both projects due to a significant reduction in benefits and outcomes to the City of Perth community.
- 6. Details on the proposed variations and officer comments are included at Attachment 12.2A and Attachment 12.2B.

Stakeholder Engagement

Not applicable

Decision Implications

- 7. The City currently has a legally binding contract with both proponents. Due the reasons outlined in the attachments, neither have been able to fulfil all the obligations under their agreements. The recommended variations are proportionate to the benefits already delivered.
- 8. Should the variations be approved for an amount higher that the recommended level, community and stakeholder perceptions of value-for-money and return-on investment of the City's funding programs may be reduced.

Event	Original Funding approved by Council	Recommendation for Variation
West Coast Fever 2020 Season	\$140,000 - Cash contribution \$10,000 – In-Kind contribution	\$20,000 – Cash contribution
Open House Perth 2020	\$40,000 – cash contribution	\$20,000 – Cash contribution
TOTAL	\$190,000	\$40,000

Strategic, Legal and Policy Implications

Strategic	
Strategic Community Plan Aspiration:	People A safe, activated and welcoming city that celebrates its diversity and sense of community, providing unique educational, cultural, sporting and lifestyle offerings.
Strategic Community Plan Objective:	Objective 1.6 Thriving and sustainable cultural, artistic and heritage industries, activities and events that encourage locals and visitors to come back for more.
Issue Specific Strategies and Plans:	COVID-19 Economic Rebound Strategy 6.2 Re-invent and Revive, Table 4
Legal and Policy	
Legislation:	Not applicable
Legal advice:	Not applicable
Policy:	18.13 – Sponsorship and Grants The policy directs that there be a consistent and transparent assessment process and criteria to guide recommendations to Council.

Financial Implications

- 9. This Report relates only to already committed sponsorships approved by a Council Resolution, and which have an existing funding contract with the City. No new sponsorships or additional financial commitments are proposed in this report.
- 10. The \$150,000 reduction in sponsorship commitment would be returned to the Event Sponsorship budget to support other events in the 2020/21 Financial Year.

Relevant Documents

Not applicable.

Further information

Not applicable.

Event Sponsorship Variation – West Coast Fever

Event Name	West Coast Fever's 2020 Home Season at Perth Arena

Applicant Details

Applicant Name	West Coast Fever Netball Club Limited
Entity Type	Australian Public Company
ABN	14 617 497 702
ABN status	Active
ATO Endorsed Charity type	Not endorsed

Applicant Description

1. West Coast Fever (WCF) is Western Australia's premier professional netball team in the domestic netball competition, Suncorp Super Netball.

Variation Details

Original event delivery date	May – August 2020
Revised event delivery date	August – October 2020
Original venue	RAC Arena, Perth
Revised venue	Nissan Arena, Brisbane
Original estimated attendance at Perth Arena	45,000 (across seven home games at Perth Arena)
Actual attendance at Perth Arena	0 (as all seven home games played in Brisbane)
Original amount approved by Council resolution on 30 October 2018 (three year Agreement)	 2020 Season: \$140,000 - cash contribution (\$20,000 per home game) \$10,000 - in-kind support for banner hire.
Recommended amount for Variation	 2020 Season: \$20,000 - cash contribution (for the benefits already delivered) Note: This is a \$120,000 reduction in cash contribution and \$10,000 reduction in in-kind support for the 2020 season.

- 2. The City of Perth has a three-year (2019 2021) strategic sponsorship agreement with West Coast Fever (Fever).
- 3. The purpose of the sponsorship is to support the Fever in making the full transition to RAC Arena from HBF Stadium in Claremont and stage all seven homes games in the city each year.

- 4. The 2020 West Coast Fever netball season was originally planned to commence in April however the start of the season was postponed as a result of COVID-19.
- 5. The National League announced at the end of July that the Queensland Government secured 50 of the 60 regular season matches that were to be played across Brisbane, Sunshine Coast, and some regional centres. This announcement meant that all national teams had to relocate to Queensland and the first six rounds of the season were to be played out of a Queensland "hub".
- 6. Following completion of round six, Fever were hopeful to return to Perth. The tentative schedule for September 2020 was five games in Perth; including three West Coast Fever home games and two additional games between visiting teams over three days.
- 7. At the end of August, it was announced by the Suncorp Super Netball League that the WA Hub had been rejected and Fever's full season would be played in Queensland with all seven "home" games delivered at the Nissan Arena, Brisbane.

	Original Proposal	Actual / Delivered
Games played in Perth city	• Delivery of all seven (7) Fever home games at the RAC Arena, Perth, with anticipated attendance of 49,000 in the City.	8
Come and Try Clinics	 Nine (9) West Coast Fever Come and Try Clinics 	 Six (6) West Coast Fever Come and Try Clinics were held in Yagan Square in January 2020.
Complementary events and activations	 Annual program of activities including pre-season matches and corporate events such as the Corporate Netball Challenge and Centre Circle Lunch. Annual Awards Night. 	 Game day viewing parties at Perth venues for corporate and (approximately 100 – 150 people) at six city locations. Fan Engagement Days with family activations 15 August – Yagan Square 22 August – Yagan Square 5 September – Yagan Square Grand Final Viewing Party at RAC Arena. Annual Awards Night

Previous Support and Acquittals (5-year period)

Year	Amount	Project
2014/15	Nil	
2015/16	Nil	
2016/17	\$85,000 – cash contribution; and	West Coast Fever 2017 Season
	\$25,000 – in-kind support for banner hire	(4 home games at the RAC Arena)
2017/18	\$120,000 – cash contribution	West Coast Fever 2018 Season
		(5 home games at the RAC Arena)
2018/19	\$140,000 – cash contribution, and	West Coast Fever 2019 Season
	\$10,000 – in-kind support for banner hire	(7 home games at the RAC Arena)
TOTAL	\$380,000	

Comments

- 8. Due to the relocation of the entire 2020 Suncorp Super Netball season to Queensland, Fever were unable to deliver on their contractual obligations of delivering seven home games at the RAC Arena.
- 9. A contractual Key Performance Indicator (KPI) is 7,000 spectators in attendance at each home game at the RAC Arena. Based on the original seven home games, this would mean 49,000 visitors to the city, with an estimated \$2.8 million total direct economic impact to the city. The decrease to zero home games in Perth city resulted in a minimal impact from the sponsorship for city businesses and the local community.
- 10. The corporate partner events and fan engagement days support local businesses by providing opportunities for engagement and increased patronage. However, due to small attendance numbers, the economic benefit is not considered significant.
- 11. It is recommended that the funding for the 2020 Season be reduced due to the significantly reduced outcomes expected for the community across visitation, economic impact, opportunities for community connection and vibrancy.
- 12. It is noted that some contractual benefits, such as six 'Come and Try Clinics' have already been delivered and this is reflected in the recommendation to support the Fever with a \$20,000 sponsorship.
- 13. The City's contracted commitment to support the Fever in 2021 will continue as agreed:
- \$105,000 cash contribution (\$15,000 per home game); and
 - \$10,000 in-kind support for banner hire.

Event Sponsorship Variation – Open House Perth

Event Name	Open House Perth 2020

Applicant Details

Applicant Name	Open House Perth
Entity Type	Australian Public Company
ABN	48160158467
ABN status	Active
ATO Endorsed Charity type	Not endorsed

Applicant Description

- 1. Open House Perth is a not-for-profit organisation that runs the annual Open House Perth (OHP) event.
- 2. The event is an annual architecture, design and built environment event, giving access to normally inaccessible locations to the general public for free over two days. The event has been running in Perth for 8 years.
- 3. OHP aims to create better awareness and demand for good design and help position Perth as a destination for world-class design.

Variation Details

Original event delivery date	November 2020
New event delivery date	Commencing online November 2020
Original venue	Perth city and surrounds
New venue	Online
Original estimated attendance	75,000
New estimated attendance	0 (as the event will be delivered online)
Original amount approved by Council resolution on 30 October 2018	2020 event: • \$40,000 – cash contribution
Recommended amount for Variation	 2020 Event: \$20,000 - cash contribution (specifically for the event website development) Note: This is a \$20,000 reduction in cash contribution for the 2020 event.

Original Proposal

- 1. The City of Perth has a two-year (2019 and 2020) event sponsorship commitment to Open House Perth to support the annual delivery of the two-day event across Perth city and the surrounds, free of charge to the general public.
- 2. The 2020 event planned to showcase design across the Perth metropolitan area, with an emphasis on Perth city, through the opening of a wide range of normally inaccessible venues.
- 3. When the sponsorship was approved by Council in July 2019 it had been assessed as having the following benefits for the City of Perth community:
 - a. An estimated 75,000 visitors to Perth over the OHP weekend;
 - Showcasing approximately 100 destinations across the Perth metropolitan area (of which 40 to 50 of these destinations were anticipated to be within the City of Perth local government area); and
 - c. Act as a catalyst for positive change in the WA built environment. With the Perth CBD as the core of the annual event, OHP showcases the city as a global leader, provides activation of city spaces and assists in generating interest in the local design, architecture and construction industries.

Revised Proposal

- 4. Due to COVID-19 Open House Perth considers there is too much risk in staging a physical event in 2020. This is based on perceived risks to public safety and an uncertain funding environment (The City of Perth sponsorship of \$40,000 represents approximately 19% of the total budget of \$210,000 in a normal event year).
- 5. Open House Perth plan to develop an online program for 2020.
- 6. This alternative proposal for the online program includes:
 - Digital Annual Event (14-15 November 2020)
 Video/pictorial tours of projects online via their website, Instagram, Facebook and YouTube.
 - b. 'What if Perth' (14, 28 October and 11 November 2020)
 Online (via webinar) presentations of unbuilt projects by 6 different design practices;
 promoting local business places and key learning objectives / inspirational outcomes.
 - c. Open House Worldwide (14-15 November 2020) Working with more than 50 other international Open House cities to promote Perth through a small selection of locations, video interviews and presentations. The festival will be broadcasted digitally from the Open House Worldwide website in a non-stop stream over the course of 48 hours.
 - Design Matters (25 November, 10 December and 4 talks in 2021)
 Online presentation of local design industry experts and key interstate invitees, presented via the website, YouTube and other social media platforms. The 4th December event will take place at the Rechabite.
- 7. Open House Perth note that the highest costs (up to \$30,000) for the new online format include upgrading the website infrastructure to handle the increased complexity in uploading and hosting the information.

Year	Amount	Project
2015/16	\$40,000	Open House Perth 2015
2016/17	\$45,000	Open House Perth 2016
2017/18	\$37,500	Open House Perth 2017
2018/19	\$50,000	Open House Perth 2018
2019/20	\$40,000	Open House Perth 2019
TOTAL	\$212,500	·

Previous Support and Acquittals (5-year period)

Comments

- 8. The variation submitted by Open House Perth was reviewed by subject matter experts at the City of Perth who provided the following comments:
 - a. The variation application lacked detail, which made it difficult to fully understand how the proposed program would benefit the City, its ratepayers and community.
 - b. An online event will have significantly reduced benefits for the Perth local businesses and community as the event traditionally has an attendance of 75,000 across the City of Perth and wider metropolitan area over the event weekend.
 - c. An online event is also likely to have no direct economic benefit to the local community and the value-for-money for the City's investment was not clearly demonstrated.
 - d. The Panel recognised that the digital platform proposed by Open House Perth has been successfully employed by other Open House cities during COVID-19, including Open House Melbourne in July (<u>https://www.openhousemelbourne.org/melbourne/the-weekend-july-2020/</u>).
- 9. The sponsorship variation is recommended at a reduced rate of \$20,000 for the online program. It is recommended that this is specifically tied to the development of the Open House Perth website to facilitate the online programming which would result in ongoing engagement, promotional benefits for Perth and the local design and architecture sectors.
- It is recognised that Open House Perth provides a valuable platform to engage with the design sector and Perth's public to discuss issues and how the built environment can improve our lives. The City's continued sponsorship, albeit a 50% reduction, should assist Open House Perth to survive the disruption of the COVID-19 pandemic.

12.3 Lord Mayor's Distress Relief Fund – Appointment of Honorary Secretary and Honorary Treasurer

Responsible Officer	Anne Banks-McAllister, General Manager Community Development
Voting Requirement	Simple Majority
Attachments	Not applicable

Purpose

To appoint the Chief Executive Officer and the General Manager Community Development to the Lord Mayor's Distress Relief Fund roles, Honorary Secretary and Honorary Treasurer, respectively.

Recommendation

That Council:

- 1. <u>NOMINATES</u> the Chief Executive Officer to the role of Honorary Secretary to the Lord Mayor's Distress Relief Fund
- 2. <u>NOMINATES</u> the General Manager Community Development to the role of Honorary Treasurer to the Lord Mayor's Distress Relief Fund

Background

- 1. The Lord Mayor's Distress Relief Fund (the Fund) was established in conjunction with the State Government in 1961 to provide financial assistance to individuals for the alleviation and relief of distress, suffering and personal hardships, brought about by any disaster or emergency within Western Australia declared by the Western Australia Government or for which the Board considers warrants assistance.
- 2. The Fund is incorporated under the *Associations and Incorporations Act 2015* and is a registered charity under WA's *Charitable Collections Act 1946* and the national *Australian Charities and Not-for-profits Commission (ACNC)*. It has Deductible Gift Recipient (DGR) status under the Australian Taxation Office.
- 3. The Fund is overseen by an independent board which meet on an 'as required' basis, but at least twice annually. The Board comprises:
 - Lord Mayor (Presiding Person)
 - Noelene Jennings
 - Robert Gillam
 - Rob Rowell
 - Ian Taylor
 - Michael Wallwork, PSM
 - Sue Ash, OA
 - WALGA President (new President to be invited)
- 4. The City of Perth provides all administrative functions for the Fund, including coordination of all appeals.

Discussion

- 5. As set out in the Lord Mayor's Distress Relief Fund's constitution, the positions of Honorary Secretary and Honorary Treasurer are held by ex-officio City of Perth officers as nominated by the City of Perth and appointed by a majority of the Lord Mayor's Distress Relief Fund Board.
- 6. Currently, the position of Honorary Secretary is performed by the Alliance Manager Community Services and the Honorary Treasurer role is fulfilled by the General Manager Community Development.
- 7. As all executive roles at the City are now permanently filled it is proposed the Alliance Manager Community Services steps down and the Chief Executive Officer be appointed to the role of Honorary Secretary.
- 8. It is proposed the Honorary Treasurer role continues to be fulfilled by the City of Perth's General Manager Community Development.
- 9. The terms of both positions will be until they are replaced by notice from the City of Perth or resign from their positions at the City.

Stakeholder Engagement

10. Once Council has confirmed its nominees, the City will formally advise the Board oif the Lord Mayor's Distress Relief Fund and the Chief Executive Officer and the General Manager Community Development will be formally appointed to the respective positions of Honorary Secretary and Honorary Treasurer at the Fund's next Board meeting.

Decision Implications

11. If Council does not approve the proposed appointments, the Honorary Secretary and Honorary Treasurer positions will continue to be fulfilled by the Alliance Manager Community Services and General Manager Community Development, respectively.

Strategic, Legal and Policy Implications

Strategic	
Strategic Community Plan Aspiration:	Performance A city led by a Council and supported by an administration that is committed to sound strategy and governance, excellence in customer service and effective and sincere engagement with stakeholders
Strategic Community Plan Objective:	Objective 5.6 Decision making that is informed and inclusive
Issue Specific Strategies and Plans:	Not applicable
Legal and Policy	
Legislation:	Not applicable
Legal Advice:	Not applicable
Policy:	Not applicable

Financial Implications

There are no direct financial implications with this report.

Relevant Documents

Not applicable.

Further information

Not applicable.

13. Infrastructure and Operations Alliance Reports

'Security Services – Facilities and Car Parks – RFT26-20/21' is presented under Item 17 as it contains confidential attachments.

14. Corporate Services Reports

14.1 Monthly Financial Report for September 2020

Responsible Officer	Michael Kent, Project Director Strategic Finance (CFO)
Voting Requirement	Simple Majority
Attachments	Attachment 14.1A – Financial Activity Statement (Sep 2020)
	Attachment 14.1B – Net Current Asset Position (Sep 2020)
	Attachment 14.1C – Financial Report (Sep 2020)
	Attachment 14.1D (1) and 14.1D(2) – Financial Variance Analysis (Sep
	2020)

Purpose

To provide timely, meaningful financial insights regarding the City's operating activities, financial performance and financial position to Council.

Recommendation

That Council <u>RECEIVES</u> the following financial reports for the period ended 30 September 2020:

- a. Financial Activity Statement (Attachment 14.1A)
- b. Net Current Asset Position (Attachment 14.1B)
- c. Financial Report (Attachment 14.1C)
- d. Financial Variance Analysis (Attachment 14.1D (1) and 14.1D (2)

Background

- 1. Presentation of a monthly financial report to Council is both a statutory obligation and good financial management practice that:
 - a. Demonstrates the City's commitment to managing its operations in a financially responsible and sustainable manner.
 - b. Provides timely identification of variances from budget expectations for revenues and expenditures and identification of emerging opportunities or changes in economic conditions.
 - c. Ensures proper accountability to the community for the use of financial resources.
- 2. Preparation of a monthly Financial Activity Statement (FAS) is the minimal statutory requirement of the *Local Government Act 1995* and regulation 34 of the *Local Government (Financial Management) Regulations 1996.* It is also a responsible financial management practice to allow Council to effectively execute their financial management responsibilities.
- 3. Financial information that is required to be reported directly to Council monthly includes:
 - a. Operational financial performance against budget expectations
 - b. Explanations for identified variances from expectations
 - c. Financial position of the City at each given month end
- 4. This statutory financial information may be supported by additional supporting information such as reports on rates or investments performance as determined by the City.
- 5. Other relevant information may be made available to Council through mechanisms including, but not limited to, a Council Bulletin or the Council Hub.

Discussion

- 6. The Financial Activity Statement (Attachment A & B) indicates that operating revenue currently sits at \$28.0M versus a budget of \$26.2M to the end of the reporting month (September 2020). This represents a year to date (YTD) favourable variance of 7.2%.
- 7. The major contributing factors to the favourable revenue variance were:
 - a. Rates revenues are disclosed as \$98.4M, slightly ahead of the YTD budget of \$98.3M. The first instalment payment date was 27 September. Some 58% of the rates levied were collected by 30 September. This was broadly in line with previous year's collection profiles.
 - b. Parking revenues for both on-street and off-street parking were \$2.3M or (21%) ahead of budgeted targets. This was because performance in July saw higher than expected patronage and the phased reintroduction of paid off street parking, resulting in a significantly positive impact. Performance since July has been ahead of budget expectations.
 - c. Waste fees and charges were \$526K (6.6%) ahead of budget expectations at month end due to incorrect budget phasing. This is a timing difference only that is progressively reversing out and should continue to do so in future months.
 - d. Interest revenues are \$438K (40%) below budget expectations with interest rates having dropped further since the budget was prepared. Also, the later issuing of rates notices this year meant lower investment volumes early in the year.

- e. Rental and hire revenues were \$68K (6.6%) lower than budget expectations with that shortfall being evenly split between commercial property vacancies and venue hire.
- f. Contributions were \$22K (12.7%) ahead of budget target.
- g. Other revenues were not materially different for the year to date.
- h. The Financial Activity Statement shows that operating expenditure currently sits at \$42.5M versus a budget of \$47.0M to the end of the reporting month (September 2020). This represents a year to date (YTD) favourable variance of 9.6%.
- 8. The major contributing factors to the expenditure variances were:

Expenditure Item	Variance	Variance %	Comment
Employee Costs	\$1.1M	6.0%	 Favourable variance due to vacant positions that now require greater rigour in the staff recruitment process. Favourable variance due to staff on long service leave (funded from long service leave provision). Timing variance for staff development costs.
Contractors and consultant	\$2.5M	37.1%	• Timing variance on operating projects including container deposit scheme, core systems consolidation, feasibility studies and safer city initiative. These are anticipated to reverse in later months.
Materials and services	\$1.1M	11.2%	 (\$236K) timing variance relating to waste tipping fees. \$523K timing variance relating to capacity issues on facility maintenance. \$251K realised cost savings on parking related activities including security and coin collection. \$320k timing variance for parks maintenance activities that will occur in the summer.
Utilities and Insurances	\$69k	7.6%	• Under budget as a result of temporarily closed venues in July and some small timing differences.
Depreciation	(\$161k)	(1.8%)	• Unfavourable non cash variance is likely to change once the revised building valuations are incorporated into the City's accounts in the next month.
Other Expenses	(\$1M)	(55.8%)	• Timing differences relating to sponsorships, the budget phasing for this area is not necessarily aligned with the timing of the funding rounds as these are not known with certainty.

9. The aggregation of operating revenues and operating expenses reflects a Net Cash Deficit from Operations of (\$5.1M) compared to a year to date budget of (\$11.7M). This is a favourable variance of \$6.6M.

- 10. Investing activities reflect a result of (\$7.6M) compared to a year to date budget of (\$14.5M). This is a variance of \$6.9M, attributable to slower than anticipated progress on capital program spending which should ramp up significantly in the next few months. The months early in the year are typically precursor activities with the major cash flows expected from now onwards. The City is also currently undertaking a reprioritisation of projects to be considered by council in December.
- 11. The major contributing factors to this variance were:
 - Capital expenditure Property, Plant & Equipment was \$1.96M (66%) behind budget largely due to a timing difference on the supply of Christmas decorations now to be invoiced in November (\$1.2M) and a deferral of spending on the Core Systems Consolidation Project to allow technology architecture discovery work to occur first. Further commentary is provided in Attachment 14.1D (2).
 - b. Capital expenditure Infrastructure was \$4.97M behind budget at 30 September, due to a \$2.2M timing difference on invoicing on the East End Revitalisation project, \$0.5M Council House Project, on Retail Core Refresh \$200K) and Pier St Solar Panels Project(\$200K).Further commentary is provided in Attachment 14.1D (2).
 - c. Grants for the acquisition of assets reflect a small grant payment received by the City earlier than expected.
- 12. Adjusting for opening funds (Net Current Asset Position), generates the Budget Deficiency before Rates. This then indicates the Amount Required to be Raised from Rates. The difference between the rates amount and the deficiency before rates is the closing position. The Financial Activity Statement for the period to 30 September shows that a rate yield of \$98.43M was levied on August 21, 2020 compared to the \$98.33M budget.
- 13. The disclosed year to date closing position of \$129.0M compares favourably to the year to date budgeted closing position of \$115.0M a variance of 12.1%, reflecting the combined impact of the variances noted in this report for revenues, expenses, financing activity and investing activity.
- 14. The Net Current Position Report (Attachment 14.1B) indicates a year to date adjusted net assets value of \$132.3M versus the budget of \$129.7M
- 15. The Financial Report (Attachment 14.1C) contains the statutory format financial information and supporting notes as well as some commentary about the City's financial position.
- 16. The Financial Variance Analysis (Attachments 14.1D (1) and 14.1D (2)) provide comments on the material variances disclosed relating to core services, operating projects and capital projects for each service area.

Stakeholder Engagement

17. As the contents of this report focus on the organisation's recent past financial performance, only internal consultation is relevant to the preparation of this report.

Decision Implications

18. Council's acknowledgement of receiving the Financial Activity Statement and supporting documents will meet its statutory obligation in respect of oversighting the City's financial resources.

Strategic, Legal and Policy Implications

Strategic					
Strategic Community Plan Aspiration:	Performance A city led by a Council and supported by an administration that is				
	committed to sound strategy and governance, excellence in customer service an effective and sincere engagement with all stakeholders.				
Strategic Community Plan Objective:	Objective 5.5				
	A financial business model underpinned by a culture of cost management, best value and strategic financial analysis that is subject to ongoing oversight, transparency and accountability.				
Issue Specific Strategies and Plans:	Not applicable				
Legal and Policy					
Legislation:	Section 6.4(1) and (2) of the Local Government Act 1995				
	Section 34(1) of the Local Government (Financial Management)				
	Regulations 1996				
	This section of the Act and the related Financial				
	Management Regulation prescribe the requirement to prepare and				
	present to Council (monthly), a Financial Activity Statement (FAS). That FAS should contain:				
	• Annual Budget estimates, and approved revisions to these for comparison purposes.				
	• Actual amounts of income and expenditure to the end of the month of the FAS.				
	• Material variances between the comparable amounts and				
	commentary on reasons for these variances.				
	• The net current assets at the end of the month to which the				
	FAS relates.				
	• An explanation of the composition of the net current assets				
	at the end of the month to which the FAS relates.				
Legal Advice	Not applicable				
Policy	Not applicable				

19. There are no direct financial implications of receiving this report as it reflects a historical accounting of financial transactions. When material variances are noted, appropriate remedial action will be initiated by the administration in a timely and prudent manner.

Relevant Documents

Not applicable

Further information

Not applicable



City of Perth Financial Activity Statement

30 Sep 2020

Detail	Annual Budget	YTD Budget	Actual	YTD Budget Variance \$	YTD Budget Variance %
Revenue from Operating Activities					
Operating Grants	932,965	233,241	283,186	49,945	21.4% 📀
Contributions and Donations	687,031	178,008	200,659	22,652	12.7%
Fees and Charges - Waste	10,111,117	8,905,141	9,431,726	526,586	5.9%
Fees and Charges - Community Services	4,615,637	1,241,186	589,262	(651,925)	(52.5%) 🕺
Rental and Hire Revenue	4,238,250	1,033,751	965,354	(68,396)	(6.6%) 😣
Parking Fees	50,882,017	11,006,893	13,368,411	2,361,518	21.5%
Fines and Costs	5,096,000	2,270,088	2,379,858	109,770	4.8% 🖉
Interest Earned	3,627,896	1,092,724	654,402	(438,322)	(40.1%) 👿
Profit on Disposal of Assets*	614,141	88,214	84,309	(3,905)	(4.4%) 🚫
Other Revenue	641,880	166,894	135,650	(31,244)	(18.7%) 🚫
Subtotal	81,446,934	26,216,140	28,092,818	1,876,678	7.2%
Expenses					
Employee Costs	(75,600,890)	(18,977,132)	(17,842,128)	1,135,004	6.0% 🕑
Advertising	(3,150,901)	(539 <i>,</i> 225)	(488,309)	50,916	9.4% 📀
Contractors and Consultants	(37,727,288)	(6,779,275)	(4,264,625)	2,514,650	37.1% 📀
Insurance	(1,073,587)	(268,397)	(271,121)	(2,725)	(1.0%) 🚫
Waste Tipping Charges	(3,303,099)	(825,775)	(1,123,807)	(298,032)	(36.1%) 🚫
Other Charges	(4,502,287)	(1,127,666)	(985,275)	142,391	12.6% 📀
Materials	(3,206,319)	(816,655)	(599,221)	217,434	26.6% 📀
IT Support and Maintenance	(4,208,425)	(1,052,106)	(1,005,519)	46,587	4.4% 📀
Plant and Fleet Costs	(1,056,616)	(264,154)	(159,238)	104,916	39.7% 📀
Utilities	(3,632,338)	(908 <i>,</i> 454)	(839 <i>,</i> 451)	69,003	7.6% 📀
Depreciation*	(36,189,735)	(9,157,497)	(9,318,591)	(161,095)	(1.8%) 🚫
Interest Expenses	(386,349)	(123 <i>,</i> 495)	(122,896)	599	0.5% 📀
Loss on Asset Disposal*	(2,958,594)	0	(48 <i>,</i> 006)	(48,006)	0.0% 🌔
Parking Bay Levy	(17,417,303)	(4,354,326)	(4,392,129)	(37,803)	(0.9%) 🚫
Other Expenses	(7,707,598)	(1,859,102)	(821 <i>,</i> 856)	1,037,246	55.8% 📀
Change in Investment Value *	0	0	(249,549)	(249,549)	0.0% 🅕
Subtotal	(202,121,329)	(47,053,258)	(42,531,721)	4,521,537	9.6%
Total - Operating Activities	(120,674,395)	(20,837,118)	(14,438,904)	6,398,215	30.7%
Add Back Non Cash Items*	38,534,188	9,069,283	9,282,288	213,005	2.3% 🥑
Net Surplus / (Deficit) from Operations	(82,140,207)	(11,767,835)	(5,156,615)	6,611,220	56.2%
Investing Activities					
Non Operating Grants	5,438,360	0	26,024	26,024	0.0% 🅕
Purchase of Property, Plant & Equipment	(21,281,430)	(2,969,302)	(1,003,526)	1,965,775	(66.2%) 🕺
Construction of Infrastructure	(42,005,933)	(11,550,580)	(6,579,997)	4,970,584	(43.0%) 🚫
Proceeds from Sale of Plant & Equipment	1,354,679	0	0	0	0.0% 🕕
Sub Total - Investing Activities	(56,494,324)	(14,519,882)	(7,557,499)	6,962,383	48.0%
Financing Activities					
New Loan Proceeds	10,000,000	0	0	0	0.0% 🌔
Repayment of Borrowings	(4,680,892)	(1,445,034)	(1,445,034)	0	0.0%
Lease Principal Payments	(4,080,892)	(1,445,054)	(1,445,054)	0	0.0%
Transfers to Reserves	(64,364,146)	(26,745,701)	(24,928,886)	1,816,815	6.8%
Transfers from Reserves	73,168,374	34,388,574	32,815,000	(1,573,574)	(4.6%) 😣
Sub Total - Financing Activities	14,123,336	6,197,839	6,441,080	243,241	1.7% 📀
Budget Deficiency before Rates	(124,511,195)	(20,089,878)	(6,273,034)	13,816,844	68.8% 📀
Opening Position at 1 July	36,844,431	36,844,431	36,844,431	0	0.0%
Amount Raised from Rates	98,332,904	98,292,904	98,436,950	144,045	0.1% 🥑
Closing Position Surplus (Deficit)	10,666,141	115,047,457	129,008,347	13,960,889	12.1% 🕑

* Denotes Non-Cash Item



City of Perth - Net Current Assets

30 Sep 2020

Detail	Annual Budget 2020/21	YTD Budget 2020/21	YTD Actual 2020/21	YTD Variar \$	ice %	
Current Assets						
Cash & Cash Equivalents - Unrestricted	7,524,453	20,000,000	25,737,697	5,737,697	29%	
Cash & Cash Equivalents - Restricted	2,066,022	5,000,000	5,261,008	261,008	5%	
Investments - Municipal Fund	25,000,000	70,000,000	68,296,873	(1,703,127)	(2%)	\otimes
Investments - Reserves	90,000,000	80,000,000	87,986,742	7,986,742	10%	
Receivables - Rates	2,400,691	60,000,000	55,962,893	(4,037,107)	(7%)	
Receivables - Trade & Other Receivables	8,204,618	7,000,000	6,271,194	(728,806)	(10%)	
Inventories	903,909	850,000	798,002	(51,998)	(6%)	
Deposits & Prepayments	1,152,689	14,000,000	16,817,147	2,817,147	20%	\otimes
Sub Total	137,252,382	256,850,000	267,131,556	10,281,556	4%	
Current Liabilities						
Trade & Other Payables	(22,516,806)	(30,000,000)	(29,801,851)	198,149	1%	
Borrowings	(4,751,628)	(3,576,788)	(3,468,399)	108,389	3%	
Lease Liabilities	(261,229)	(60,000)	(62,356)	(2,356)	(4%)	\otimes
Contract Liabilities	0	0	(312,657)	(312,657)	0%	
Provisions	0	0	(82,302)	(82,302)	0%	
Employee Entitlements	(12,065,755)	(12,000,000)	(11,431,238)	568,762	5%	
Sub Total	(39,595,418)	(45,636,788)	(45,158,803)	477,985	(1%)	
Unadjusted Net Assets	97,656,964	211,213,212	221,972,753	10,759,541	5%	
Less:						
Restricted Cash - Reserves	(92,066,022)	(85,000,000)	(93,247,750)	(8,247,750)	(10%)	
Add:						
Current Portion of Borrowings	4,751,628	3,500,000	3,468,399	(31,601)	(1%)	\otimes
Employee Benefit Provisions	0	0	82,302	82,302	0%	
Lease Liabilities	0	60,000	62,356	2,356	4%	
Adjusted Net Current Assets	10,342,570	129,773,212	132,338,060	2,564,848	2%	
Not Cosh Desition						
Net Cash Position		20,000,000		F 727 607	200/	
Cash on Hand - Unrestricted	7,524,453	20,000,000	25,737,697	5,737,697	29%	
Money Market Instruments - Unrestricted	25,000,000	70,000,000	68,296,873	(1,703,127)	(2%)	\otimes
Unrestricted Cash	32,524,453	90,000,000	94,034,570	4,034,570		
Cash on Hand - Restricted	2,066,022	5,000,000	5,261,008	261,008	5%	
Money Market Instruments Restricted	90,000,000	80,000,000	87,986,742	7,986,742	10%	
Restricted Cash	92,066,022	85,000,000	93,247,750	8,247,750		
Net Cash	124,590,475	175,000,000	187,282,320	12,282,320	7%	

Net Cash

124,330,473

187,282,320



Financial Statements and Commentary for the period ending

30 September 2020



Contents

1.0	Balance Sheet commentary	1
2.0	Statement of Comprehensive Income by Program	4
3.0	Statement of Comprehensive Income by Nature and Type	5
4.0	Statement of Financial Position	6
5.0	Statement of Changes in Equity	7
6.0	Statement of Cash Flow	8
7.0	Notes to the Financial Statements	9

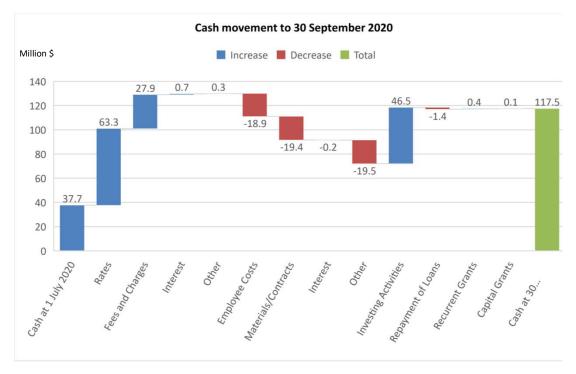


1.0 Balance Sheet commentary for the period ending 30 September 2020

Total net assets at 30 September 2020	\$1,326,774,616
Net current assets at 30 September 2020	\$222,157,306
Current Ratio:	3.91

1.01 Cash and Cash Equivalents

This line includes petty cash and floats, balances held in the Municipal bank accounts, On Call funds and Term Deposits of less than 3 months.



The chart below explains the movement in Cash from 1 July 2020 to 30 September 2020.

1.02 Deposits and Prepayments

Significant Prepayments include Parking Levy of \$13,133,335, insurance premiums of \$742,379, Data 3 Microsoft licenses of \$414,472, Technology One Support and Maintenance of \$349,983 and Pathways Annual Maintenance of \$192,546.

1.03 Other financial assets at amortised cost

This line reports funds held in Term Deposits with a maturity of greater than 3 months.

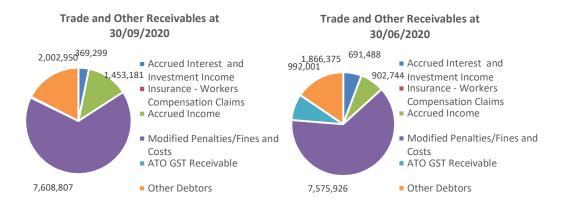


1.0 Balance Sheet commentary for the period ending 30 September 2020 (continued)

1.04 Trade and Other Receivables (current)

Current trade and other receivables include rates, rental and events income, GST receivable and fines and infringements.

Debtor days are currently 39.21, an improvement on August (42.28) due to an end of year adjustment for credit notes originally raised in July. In September \$612,930 debts were overdue > 90 days including \$339,851 deemed unrecoverable for which provision has been made in full.



1.05 Other Financial Assets at amortised cost

The City holds Mortgage Backed Securities to the value of \$2,351,502.

1.06 Financial Assets at fair value through profit and loss

This line discloses the City's 10,000 units share of Local Government House. WALGA revalues the units annually and the City makes financial adjustments accordingly.

1.07 Right of Use Assets

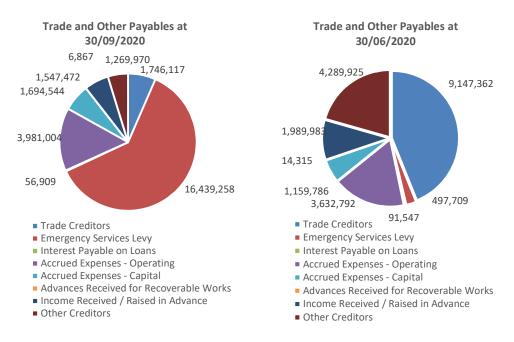
Under AASB16 leases must be recognised as liabilities with the corresponding asset also brought on and depreciated over the term of the lease. Currently three assets under lease have been brought on: AMP Access Ramp; Allendale/Trinity underpass and City Arcade/Trinity Underpass.



1.0 Balance Sheet commentary for the period ending 30 September 2020 (continued)

1.08 Trade and Other Payables

Trade and Other Payables include Bonds and retentions held, parking cards, trade creditors, accrued payroll and general accruals.



Average age of creditor invoices due for payment is currently 17.65 days.

1.09 Employee Benefits

Employee benefits includes Annual Leave and Long Service Leave entitlements and are accrued monthly. Long Service Leave is reconciled annually to anticipated probability of entitlement.

1.10 Lease Liabilities

Under AASB16 leases must be recognised as liabilities with the corresponding asset also brought on and depreciated over the term of the lease. Currently only three leases have been brought on in this way and all relate to properties leased.

1.11 Contract Liabilities

Under AASB15 and AASB1058 revenue for which performance obligations have not yet been met must be held as a liability and released when the goods/services relating to the contract have been provided or the asset completed.

Contract liabilities include \$1.425m PTA contract revenue for Moore Street capital works. and \$528,243 Main Roads for Parliament House Street Lighting



2.0 Statement of Comprehensive Income for the period ending 30 September 2020 by Program

Detail	Note	*Budget 2020/2021	** Revised Budget YTD	Actual YTD 30/09/2020	YTD Varia	ance
Operating Revenue						
Governance		469,201	116,290	158,864	42,574	36.6%
General Purpose Funding Rates		102,412,800	99,532,628	99,105,814	(426,814)	(0.4%)
General Purpose Funding Other		-	-	-	-	-
Law, Order, Public Safety		447,750	108,087	97,504	(10,583)	(9.8%)
Health		1,182,500	287,700	28,807	(258,893)	(90.0%)
Education and Welfare		1,952,000	495,750	351,807	(143,943)	(29.0%)
Housing		-	-	-	-	-
Community Amenities		10,413,081	8,974,966	9,421,537	446,571	5.0%
Recreation and Culture		780,418	154,344	193,150	38,806	25.1%
Transport		55,947,617	13,271,480	15,774,670	2,503,190	18.9%
Economic Services		5,573,997	1,394,086	1,292,049	(102,037)	(7.3%)
Other Property and Services	_	82,000	20,500	26,462	5,962	29.1%
Total Operating Income		179,261,364	124,355,831	126,450,664	2,094,833	1.7%
Operating Expenditure						
Governance		(21,556,338)	(3,996,123)	(3,716,910)	(279,213)	7.0%
General Purpose Funding		(1,234,324)	(371,229)	(305,840)	(65,389)	17.6%
Law, Order, Public Safety		(8,659,278)	(2,173,107)	(1,827,406)	(345,701)	15.9%
Health		(3,088,219)	(779,613)	(668,369)	(111,244)	14.3%
Education and Welfare		(3,670,148)	(921,001)	(807,686)	(113,315)	12.3%
Housing		-	-	-	-	-
Community Amenities		(24,574,863)	(6,054,108)	(5,104,273)	(949 <i>,</i> 835)	15.7%
Recreation and Culture		(25,771,932)	(5,716,226)	(4,986,691)	(729,535)	12.8%
Transport		(82,803,007)	(19,312,242)	(18,015,803)	(1,296,439)	6.7%
Economic Services		(20,753,761)	(5,900,874)	(5,758,003)	(142,871)	2.4%
Other Property and Services		(6,724,519)	(1,705,239)	(940,242)	(764,997)	44.9%
Total Operating Expenditure		(198,836,389)	(46,929,763)	(42,131,223)	(4,798,540)	10.2%
Net from Operations		(19,575,025)	77,426,068	84,319,441	6,893,373	8.9%
Finance Costs		(386,349)	(123,495)	(95,313)	(28,182)	22.8%
Net Result		(19,961,374)	77,302,573	84,224,128	6,865,191	8.9%
Grants/Contributions						
Non-operating Grants and Contributions		5,438,360	-	-	-	-
Total Grants/Contributions		5,438,360	-	-	-	-
Disposal/Write Off of Assets Gain/(Loss) on Disposal of Assets	2	(2,344,453)	(713)	36,301	37,014	(5191.3%)
Change in net assets resulting from operations before significant items		(16,867,467)	77,301,860	84,260,429	6,902,205	8.9%
Significant Items Distribution from TPRC Initial Recognition of Assets Contributed Assets			-	26,024	26,024	-
Change in net assets resulting from operations after significant items		(16,867,467)	77,301,860	84,286,453	6,928,229	9.0%

*/** 2020/2021 Budget adopted by Council on 4 August 2020



3.0 Statement of Comprehensive Income for the period ending 30 September 2020 by Nature or Type

		*Budget	Revised	Actual YTD		
Detail	Note	2020/2021	Budget YTD	30/09/2020	YTD Varia	ance
Operating Revenue						
Rates		98,332,904	98,227,905	98,691,703	463,798	0.5%
Grants and Contributions for Non Capital Purposes		1,584,996	411,249	483,846	72,597	17.7%
Fees and Charges		75,073,688	24,457,059	26,734,610	2,277,551	9.3%
Interest and Investment Income		3,627,896	1,092,724	404,853	(687,871)	(63.0%)
Other Revenue	_	641,880	166,894	135,652	(31,242)	(18.7%)
Total Revenue from Operating Activities		179,261,364	124,355,831	126,450,664	2,094,833	1.7%
Operating Expenditure						
Employee Costs		(75,525,890)	(18,977,132)	(17,834,499)	(1,142,633)	6.0%
Materials and Contracts		(57,318,437)	(11,404,855)	(8,625,994)	(2,778,861)	24.4%
Utilities		(3,632,338)	(908,454)	(839,451)	(69,003)	7.6%
Depreciation and Amortisation		(36,189,735)	(9,157,497)	(9,318,590)	161,093	(1.8%)
Interest		(386,349)	(123,495)	(122,896)	(599)	0.5%
Insurance		(1,073,587)	(268,397)	(271,121)	2,724	(1.0%)
Expenses Provision		(655,791)	(135,127)	(339,386)	204,259	(151.2%)
Other Expenses from Ordinary Activities		(24,440,611)	(6,078,300)	(4,874,599)	(1,203,701)	19.8%
Total Expenses from Ordinary Activities		(199,222,738)	(47,053,258)	(42,226,536)	(4,826,722)	10.3%
Change in Net Assets from Ordinary Activities before						
Capital Amounts		(19,961,374)	77,302,574	84,224,128	6,921,554	9.0%
Grants/Contributions						
Grants and Contributions- Capital		5,438,360	-	-	-	-
Net Operating Surplus		(14,523,014)	77,302,574	84,224,128	6,921,554	9.0%
Disposal/Write Off of Assets	2	(2,344,453)	(713)	36,301	37,014	(5191.3%)
Significant Items						
Distribution from TPRC		-	-	-	-	-
Initial Recognition of Assets		-	-	26,024	26,024	-
Contributed Assets		-	-	-	-	-
Change in net assets resulting from operations						
after capital amounts and significant items		(16,867,467)	77,301,861	84,286,453	6,984,591	9.0%

*/** 2020/2021 Budget adopted by Council on 4 August 2020



4.0 Statement of Financial Position as at 30 September 2020

Detail	Note	30/09/2020	30/06/2020
Current Assets Cash and Cash Equivalents	11	117,511,680	37,727,249
Deposits/Prepayments	4	16,817,147	1,961,292
Other financial assets at amortised cost	3, 11	69,955,193	123,229,198
Trade and Other Receivables	5	6,271,194	6,893,356
Rates Receivable	1	55,962,893	2,552,460
Inventories	-	798,002	806,691
Total Current Assets		267,316,109	173,170,246
Non Current Assets	-	0.054.500	
Other financial assets at amortised cost	3	2,351,502	2,370,916
Financial assets at fair value through profit and loss	3	178,053	178,053
Trade and Other Receivables	5	45,070	42,539
Investments accounted for using the equity method	3	10,271,152	9,999,506
Property, Plant and Equipment	8	697,318,854	702,541,598
Infrastructure	8	367,559,507	372,071,666
Right of Use Assets	8	3,176,298	3,201,792
Capital Work in Progress	8	34,935,180	27,351,655
Total Non Current Assets		1,115,835,616	1,117,757,725
Total Assets		1,383,151,725	1,290,927,971
Current Liabilities			
Trade and Other Payables	6	29,801,851	20,894,382
Employee Benefits	7	11,431,238	11,071,830
Provisions	7	82,302	80,000
Lease Liabilities		62 <i>,</i> 356	61,830
Contract Liabilities		312,657	264,042
Loan Liability	9	3,468,399	4,233,037
Total Current Liabilities		45,158,803	36,605,121
Non Current Liabilities			
Employee Benefits	7	1,954,198	1,954,198
Lease Liabilities		3,165,327	3,181,311
Contract Liabilities		2,233,243	2,153,243
Loan Liability	9	3,865,538	4,545,934
Total Non Current Liabilities		11,218,306	11,834,686
Total Liabilities		56,377,109	48,439,807
Net Assets		\$1,326,774,616	\$1,242,488,164
Equity			
Accumulated Surplus		800,890,734	708,718,168
Asset Revaluation Reserve	10	432,636,132	432,636,132
Reserves - cash/financial asset backed	10	93,247,750	101,133,864
Total Equity		\$1,326,774,616	\$1,242,488,164



5.0 Statement of Changes in Equity for the period ending 30 September 2020

			Reserves	
	Accumulated	Asset Revaluation	Cash/Investment	
Detail	Surplus	Reserve	Backed	Total Equity
Balance at 1 July 2019	\$	\$	\$	\$
New Accounting Standards	692,525,125	469,921,563	104,338,816	1,266,785,504
Change in Accounting Policy	(100,530)	-	-	(100,530)
Net result	13,279,574			13,279,574
Revaluation of Assets	-	(39,524,472)		(39,524,472)
Asset Revaluation Reserve Transfers	(190,954)	2,239,041	-	2,048,087
Reserve Transfers	3,204,953		(3,204,953)	-
Balance at 30 June 2020	\$708,718,168	\$432,636,132	\$101,133,863	\$1,242,488,163
Balance at 1 July 2020	708,718,168	432,636,132	101,133,863	1,242,488,162
Net Result	84,286,453	-	-	84,286,453
Asset Revaluation Reserve Transfers	-	-	-	-
Reserve Transfers	7,886,114	-	(7,886,114)	-
Balance at the end of the reporting period	\$800,890,734	\$432,636,132	\$93,247,749	\$1,326,774,614



6.0 Statement of Cash Flows for the period ending 30 September 2020

	Note	*Budget 2020/2021	YTD Actual 30/09/2020	YTD Variatio	on
Cash Flows from Operating Activities					
Receipts				/- · - · · ·	()
Rates		97,832,904	63,319,344	(34,513,560)	(35.3%)
Fees and Charges		74,473,687	27,936,713	(46,536,974)	(62.5%)
Interest		3,877,896	727,042	(3,150,854)	(81.3%)
Other	_	2,126,876	254,950	(1,871,926)	(88.0%)
Devenuesta		178,311,363	92,238,049	(86,073,314)	(48.3%)
Payments		(76 07E 900)	(19 900 160)	E7 176 701	75.2%
Employee Costs		(76,075,890)	(18,899,169)	57,176,721	
Materials and Contracts		(56,668,437)	(19,448,835)	37,219,602	65.7%
Interest Other		(386,350)	(157,534)	228,816 10,554,434	59.2% 35.2%
Other	-	(30,012,326) (163,143,003)	(19,457,892) (57,963,430)	105,179,573	64.5%
		(105,145,005)	(37,903,430)	103,179,373	04.370
Net Cash Flows from Operating Activities	12	15,168,360	34,274,619	19,106,260	(126.0%)
Cash Flows from Investing Activities					
Distribution from TPRC		-	-	-	-
Proceeds from Disposal of Assets		1,354,679	504,131	(850,548)	(62.8%)
Proceeds from Disposal of Investments		-	63,527,433	63,527,433	-
Purchase Land and Buildings		(10,478,447)	-	10,478,447	(100.0%)
Purchase Infrastructure Assets		(42,662,118)	-	42,662,118	(100.0%)
Purchase Plant and Mobile Equipment		(4,450,365)	-	4,450,365	100.0%
Purchase Office Furniture and Equipment		(6,055,669)	-	6,055,669	(100.0%)
Work in Progress		-	(7,048,767)	(7,048,767)	-
Purchase of Investments		-	(10,505,656)	(10,505,656)	-
Net Cash Flows from Investing Activities		(62,291,920)	46,477,141	108,769,061	(174.6%)
Cash Flows from Financing Activities					
New Loan Proceeds		10,000,000	-	(10,000,000)	(100.0%)
Repayment of Lease Liability		-	(15,458)	(15,458)	-
Repayment of Borrowings		(4,680,892)	(1,445,034)	3,235,858	69.1%
Transfers from/to Reserves	_	8,804,228	-	(8,804,228)	100.0%
		14,123,336	(1,460,492)	(15,583,828)	110.3%
Cash Flows from Government and Other Parties Receipts from Appropriations/Grants					
Recurrent		5,438,360	413,163	(5,025,197)	(92.4%)
Capital			80,000	80,000	-
	-	5,438,360	493,163	(4,945,197)	(90.9%)
Net Increase (Decrease) in Cash Held	_	(27,561,864)	79,784,431	107,346,296	(389.5%)
Cash at 1 July 2020		60,086,319	37,727,249	(22,359,070)	(37.2%)
Cash at end of reporting period	11	32,524,455	117,511,680	84,987,225	261.3%

*/** 2020/2021 Budget adopted by Council on 4 August 2020



7.0 Notes to the Balance Sheet for the period ending 30 September 2020

1	Rates Receivable	Actual YTD 30/09/2020	2019/20 30/06/2020
0.1.1.		2 552 460	044407
	nding Amount at 30 June 2020 Levied for the Year	2,552,460	914,187
		98,473,611 778	97,914,435 237,011
	ayment Penalties tia Rates	11,854	7,648
	Administration Fee	1,608	413,063
	Instalment Interest	5	393,101
Back R		206,238	345,332
Bins Le		2,247,025	147,969
	ency Services Levy	10,367,569	496,976
		113,861,148	100,869,722
Amour	nt Received during the Period	57,898,255	98,317,262
	anding Amount at 30 September 2020	\$55,962,893	\$2,552,460
2	Gain/(Loss) on Disposal/Write off of Assets	Annual	Actual YTD
		Budget	30/09/2020
	ind Buildings		
Procee	eds on Disposal	350,004	-
Less: C	Carrying amount of assets sold/written off	180,000	-
(Loss)	on Disposal/Write Off	170,004	-
	tructure		
	eds on Disposal	-	-
	Carrying amount of assets written off	2,722,794	-
. ,	on Write Off	(2,722,794)	-
	and Mobile Equipment		
	eds on Disposal	264,137	504,131
	Carrying amount of assets sold/written off	55,800	467,830
	n Disposal /Write Off	208,337	36,301
	ure and Equipment eds on Disposal		
	Carrying amount of assets sold /written off	-	-
	on Disposal/Write Off		
(1033)	on Disposal write on		
Gain/(Loss) on Disposal/Write off of Assets	(2,344,453)	36,301
3	Other Financial Assets		
Currer	nt	30/09/2020	30/06/2020
	Term Deposits	64,500,000	117,750,000
	ged Funds	5,455,193	5,479,198
Total C	Current Investments	\$69,955,193	\$123,229,198
Non C		30/09/2020	30/06/2020
	financial assets at amortised cost		
Mortg	age Backed Securities (MBS)	2,351,502	2,370,916
		2,351,502	2,370,916
Equity	in Local Government House	178,053	178,053
Equity	in Mindarie Regional Council	6,091,422	6,091,422
Equity	in Tamala Park Regional Council	4,179,730	3,908,084
Total f	inancial assets at amortised cost	10,271,152	9,999,506



7.0 Notes to the Balance Sheet for the period ending 30 September 2020 (continued)

4 Deposits/Prepayments

	30/09/2020	30/06/2020
Prepaid Insurance	742,379	-
Other	2,941,433	1,961,292
	\$16,817,147	\$1,961,292
5 Trade And Other Receivables		
	30/09/2020	30/06/2020
Current		
Accrued Interest and Investment Income	369,299	691,488
Accrued Income	1,453,181	902,744
Modified Penalties/Fines and Costs	7,608,807	7,575,926
Debtors - General:		
Australian Taxation Office - GST Refundable	30,659	992,001
Other Debtors	2,002,950	1,866,375
	11,464,896	12,028,534
Less: Provision for Doubtful Debts	(5,193,702)	(5,135,178)
	\$6,271,194	\$6,893,356
Non Current		
Pensioners' Rates Deferred	45,070	42,539
	\$45,070	\$42,539

6 Trade And Other Payables

	30/09/2020	30/06/2020
Current		
Trade Creditors	1,746,117	9,147,362
Emergency Services Levy	16,439,258	497,709
Interest Payable on Loans	56,909	91,547
Accrued Expenses - Operating	3,981,004	3,632,792
Accrued Expenses - Capital	1,694,544	1,159,786
Advances Received for Recoverable Works	6,867	14,315
Income Received / Raised in Advance	1,547,472	1,989,983
Deposits and Bonds	3,059,710	70,963
Australian Taxation Office - GST Payable	-	-
Other Creditors	1,269,970	4,289,925
	\$29,801,851	\$20,894,382



7.0 Notes to the Balance Sheet for the period ending 30 September 2020 (continued)

	Employee Benefits	30/09/2020	30/06/2020
Current	atitlements		
Annual L	ntitlements	5,414,549	5,222,850
	ded Leave	264,481	282,365
	ehicle Settlements	-	- 202,303
	vice Leave	5,631,496	5,443,117
-	tion of Employees- Presentations	120,712	123,498
0	. ,	\$11,431,238	\$11,071,830
Non Cur	rent		
Annual L	eave	438,821	438,821
Long Ser	vice Leave	1,515,377	1,515,377
		\$1,954,198	\$1,954,198
Provisio	ons	20/00/2020	20/06/2020
Current		30/09/2020	30/06/2020
Workers	Compensation	82,302	80,000
		\$82,302	\$80,000
•		<i>+)</i>	<i>+••,••••••••••••••</i>
8	Property, Plant and Equipment and Work in Progress	30/09/2020	30/06/2020
		50/09/2020	50/06/2020
Land - fa		374,223,986	374,223,986
Less: Acc	cumulated Depreciation	(7,453,292)	(7,322,958)
		366,770,694	366,901,028
Buildings	s - at fair value	503,843,162	503,843,162
-	cumulated Depreciation	(218,859,938)	(215,973,801)
		284,983,224	287,869,361
Leaseho	ld Improvements - at fair value	915,820	915,820
	cumulated Depreciation	(238,797)	(231,549)
		677,023	684,271
Infrastru	cture Assets - at cost/fair value	624,921,567	624,747,814
	cumulated Depreciation	(257,362,060)	(252,676,148)
		367,559,507	372,071,666
Diant an	d Mahila Fauinment at east/fair value		
	d Mobile Equipment - at cost/fair value	39,694,942 (28,599,667)	40,845,271
Less: Act	cumulated Depreciation	11,095,275	(28,641,131) 12,204,140
	irniture and Equipment - at cost/fair value	54,871,556	54,871,556
Less: Acc	cumulated Depreciation	(21,078,918)	(19,988,758)
		33,792,638	34,882,798
Property	r, Plant and Equipment	1,064,878,361	1,074,613,264
Work in	Progress - at cost	34,935,180	27,351,655
		34,935,180	27,351,655
Right of	Use (Leased) assets	3,302,938	3,302,938
-	cumulated Depreciation	(126,640)	(101,146)
2000.7100		3,176,298	3,201,792
Total Pre	operty, Plant and Equipment and Work in Progress	\$1,102,989,839	\$1,101,964,919
i otal Pli	opercy, mane and Equipment and WORK III Progress	\$1,102,303,033	<i>41,101,304,313</i>



7.0 Notes to the Balance Sheet for the period ending 30 September 2020 (continued)

8 Property, Plant and Equipment and Work in Progress - Movement at Cost

	Balance 30/06/2020	Acquisitions Actual YTD	Transfers Actual YTD	Discovered/Initial Recoginition of Assets Actual YTD	Disposals/ Write off/ Actual YTD	Reclassification Actual YTD	Balance 30/09/2020
Land	374,223,986	-	-	-	-	-	374,223,986
Buildings	503,843,162	-	-	-	-	-	503,843,162
Leasehold Improvements	915,820	-	-	-	-	-	915,820
Infrastructure Assets	624,747,814	-	-	173,753	-	-	624,921,567
Plant and Mobile Equipment	40,845,271	-	-	-	(1,150,329)	-	39,694,942
Office Furniture and Equipment	54,871,556	-	-	-	-	-	54,871,556
Right of Use (Leased) assets	3,302,938	-	-	-	-	-	3,302,938
Work in Progress	27,351,655	7,587,169	(3,644)	-	-	-	34,935,180
	\$1,630,102,202	\$7,587,169	(3,644)	173,753	(1,150,329)	-	\$1,636,709,151

9 Loan Liability

	30/09/2020	30/06/2020
Current Loans - Western Australian Treasury Corporation	3,468,399	4,233,037
Non Current Loans - Western Australian Treasury Corporation	3,865,538	4,545,934



7.0 Notes to the Balance Sheet for the period ending 30 September 2020 (continued)

10 Reserve Funds

Purpose of Reserve Fund	Balance 30/06/2020	Transfer from Accumulated Surplus	Transfer to Accumulated Surplus	Transfer Between Reserves	Balance 30/09/2020
Refuse Disposal and Treatment	4,349,665	12,326	-	-	4,361,991
Concert Hall - Refurbishment and Maint.	6,788,438	18,904	-	-	6,807,342
Asset Enhancement	25,030,765	71,767	(1,000,000)	-	24,102,532
Parking Levy	8,403,351	5,036,913	(16,000,000)	10,000,000	7,440,264
Art Acquisition	350,008	990	-	-	350,998
Heritage Incentive	707,291	2,005	-	-	709,296
Parking Facilities Development	28,666,159	82,788	-	(10,000,000)	18,748,947
Employee Entitlements	2,018,137	5,719	-	-	2,023,856
David Jones Bridge	397,653	1,127	-	-	398,780
Bonus Plot Ratio	685,033	1,940	-	-	686,973
Enterprise and Initative	6,462,578	18,313	-	-	6,480,891
Public Art	559,518	51,519	-	-	611,037
Council House Refurbishment	1,508,928	4,943	(500,000)	-	1,013,871
Technology Upgrade	2,727,861	7,288	-	-	2,735,149
Major Infrastructure	5,917,556	6,008,766	-	-	11,926,322
Provisional Capital	1,525,957	-	(1,525,957)	-	-
Organisational Reform	5,034,966	14,535	(200,000)	-	4,849,501
Covid 19 Rebound Reserve	-	5,115,000	(5,115,000)		-
	101,133,864	16,454,843	(24,340,957)	-	93,247,750
* Asset Revaluation	432,636,132	-	-	-	432,636,132
	\$533,769,996	16,454,843	(24,340,957)	-	\$525,883,882

* The Asset Revaluation Reserve is a non cash backed reserve and cannot be used ,except for adjustments to fixed assets on their revaluation, disposal or write off.



7.0 Notes to the Balance Sheet for the period ending 30 September 2020 (continued)

11 Cash Reconciliation		
	30/09/2020	30/06/2020
Cash and Cash Equivalents	117,511,680	37,727,249
Short Term Cash Investments	69,955,193	123,229,198
	\$187,466,873	\$160,956,447

12 Reconciliation of Net Cash Provided By Operating Activities to Operating Surplus

	30/09/2020	30/06/2020
Change in Net Assets Resulting from Operations Adjustment for items not involving the movement of Funds:	84,260,429	(782,008)
Depreciation	9,318,590	38,559,160
Doubtful Debts	58,524	683,455
(Gain)/Loss on Disposal/Write off/Contribution of Assets	(36,301)	1,477,961
	93,601,242	39,938,568
Revenues Provided By :		
Government Grants	(493,163)	(6,566,563)
Change in Operating Access and Liphilities	(493,163)	(6,566,563)
Change in Operating Assets and Liabilities		
Add Back		
Decrease in Inventories	8,689	22,918
Decrease in Accrued Interest and Dividend Income	322,189	177,344
Decrease in Deferred Debtors	-	16,754
Increase in Income Received /Raised in Advance	-	41,671
Increase in Accrued Expenses	348,212	296,668
Increase in Provisions	361,710	454,913
Increase in Trade and Other Payables	8,509,091	-
Increase in Contract Liabilities	128,615	2,417,285
Deduct		
Decrease in Trade and Other Payables	-	(4,388,533)
Decrease in Income Received /Raised in Advance	(449,959)	-
Decrease in Accrued Interest Payable	(34,638)	(61,164)
Increases in Deferred Debtors	(2,531)	-
Increase in Trade and Other Receivables	(52,618,547)	(1,065,989)
Increase in Prepayments	(14,855,855)	(577,199)
Increase in Accrued Income	(550,437)	(9,839)
	(58,833,461)	(2,675,171)
Net Cash Provided by Operating Activities	\$34,274,619	\$30,696,834



7.0 Notes to the Balance Sheet for the period ending 30 September 2020 (continued)

13	Ratios	30/09/2020	30/06/2020
1	Current Ratio <u>Current Assets minus Restricted Assets</u>		
	Current Liabilities minus Liabilities associated with Restricted Assets	3.91	2.03
2	Debt Ratio		
	Total Liabilities		
	Total Assets	4.08%	3.75%
3	Debt Service Ratio		
	Debt Service Cost		
	Available Operating Revenue	59.78%	6.68%
4	Rate Coverage Ratio		
	Net Rate Revenue		
	Operating Revenue	78.38%	51.99%
5	Outstanding Rates Ratio		
	Rates Outstanding		
	Rates Collectable	49.15%	2.53%
6	Untied Cash to Unpaid Creditors Ratio		
	Untied Cash		
	Unpaid Trade Creditors	55.31	6.80
7	Gross Debt to Revenue Ratio		
	Gross Debt		
	Total Revenue	5.80%	4.59%
8	Gross Debt to Economically Realisable Assets Ratio Gross Debt		
	Economically Realisable Assets	0.72%	0.96%
	Lonomically realisable Assets	0.7270	0.50%

Restricted Assets includes reserve funds and tied contributions not utilised at 30 September 2020.



Detail	YTD Budget	YTD Actuals	YTD Variance	YTD Variance %	Con
Summary Service Unit Varianc	es				
CEO Alliance					
Service Unit					
Audit and Risk	188,387	180,635	7,752	4.1%	
Chief Executive Officer	308,241	463,730	(155,489)	(50.4%)	8
Corporate Communications	709,936	680,577	29,359	4.1%	
Executive Services	215,343	166,080	49,263	22.9%	
Governance	715,692	557,881	157,811	22.1%	
Net Operating Result after Allocations	2,137,599	2,048,903	88,696	4.1%	_
Corporate Services Alliance					
Service Unit					
Financial Services	(101,172,017)	(99,435,937)	(1,736,080)	(1.7%)	\otimes
Corporate Services	(2,246,288)	(1,712,473)	(533,815)	(23.8%)	\otimes
ICT	0	32,605	(32,605)	0.0%	
Human Resources	0	11,099	(11,099)	0.0%	
Strategy and Reporting	473,061	400,953	72,108	15.2%	
Net Operating Result after Allocations	(102,945,244)	(100,703,753)	(2,241,491)	2.2%	-
Community Development Alliance					
Service Unit					
Activation and Cultural Experience	1,200,345	1,088,350	111,995	9.3%	
Community Safety and Amenity	2,587,424	2,600,517	(13,093)	(0.5%)	\otimes
Community Services	2,801,022	2,749,612	51,410	1.8%	
Customer Experience	98,854	76,244	22,610	22.9%	\checkmark
Marketing	243,579	249,114	(5,535)	(2.3%)	\otimes
Net Operating Result after Allocations	6,931,224	6,763,837	167,387	2.4%	-
Planning and Economic Development Al	liance				
Service Unit					
Planning and Economic Development	113,184	99,723	13,461	11.9%	
Economic Development	720,635	683,327	37,308	5.2%	\checkmark
Development Approvals	731,018	771,587	(40,569)	(5.5%)	\otimes
City Planning	773,436	629,040	144,396	18.7%	\checkmark
Transport and Urban Design	1,018,606	933,818	84,788	8.3%	\checkmark
Net Operating Result after Allocations	3,356,879	3,117,495	239,384	7.1%	
Infrastructure and Operations Alliance					
Service Unit					
Operations	(1,643,444)	(3,315,690)	1,672,246	101.8%	\bigcirc
Infrastructure and Operations	0	732	(732)	0.0%	
Parking Services	2,270,563	(924,090)	3,194,653	140.7%	
Infrastructure and Assets	8,172,453	7,140,083	1,032,370	12.6%	
Net Operating Result after Allocations	8,799,572	2,901,035	5,898,537	67.0%	-

omments on Material Variances - Year to Date

ATTACHMENT 14.1D (1)



Core Services - Year to Date Variances

Detail	YTD Budget	YTD Actuals	YTD Variance	YTD Variance %		Comments on Material Variances - Year to Date
Detailed Subservice Variances						
CEO Alliance						
CEO Alliance Admin						
Expenditure - Cash	184,669	189,478	(4,809)	(2.6%)	\otimes	
Internal Allocation	47,191	45,880	1,311	2.8%	\checkmark	
Net Operating Result after Allocations	231,860	235,358	(3,498)	(1.5%)	-	
CEO Alliance						
Internal Audit						
Expenditure - Cash	64,942	68,422	(3,480)	(5.4%)	\otimes	
Internal Allocation	33,584	30,040	3,544	10.6%	\checkmark	Under allocation from council house maintenance.
Net Operating Result after Allocations	98,526	98,462	64	0.1%	-	
CEO Alliance						
Advocacy and Inter-Govt Relations					-	
Expenditure - Cash	44,923	199,388	(154,465)	(343.8%)	\otimes	Contract settlement.
Internal Allocation	15,583	14,558	1,025	6.6%	\checkmark	
Net Operating Result after Allocations	60,506	213,946	(153,440)	(253.6%)	_	
CEO Alliance						
Stakeholder Management					-	
Expenditure - Cash	10,593	9,279	1,314	12.4%		
Internal Allocation	5,282	5,147	135	2.6%	\checkmark	
Net Operating Result after Allocations	15,875	14,426	1,449	9.1%		
CEO Alliance						
Risk Management					-	
Expenditure - Cash	35,901	30,657	5,244	14.6%		Timing variance business continuity testing and risk manage
Internal Allocation	14,018	12,466	1,552	11.1%	\checkmark	Under allocation mainly from IT.
Net Operating Result after Allocations	49,919	43,123	6,796	13.6%		
CEO Alliance						
Business Continuity					_	
Expenditure - Cash	25,317	25,947	(630)	(2.5%)	8	
Internal Allocation	14,625	13,103	1,522	10.4%	\checkmark	Under allocation mainly from IT.
Net Operating Result after Allocations	39,942	39,050	892	2.2%		
CEO Alliance						
Communications						
Expenditure - Cash	170,069	143,611	26,458	15.6%		Vacant position partly causing the underspent has been fille reduced hours.
Internal Allocation	79,299	74,515	4,784	6.0%		Under allocation from council house maintenance.
Net Operating Result after Allocations	249,368	218,126	31,242	12.5%	-	

Attachment D (1)

agement roadmap.

lled. Staff within team are also working

Detail	YTD Budget	YTD Actuals	YTD Variance	YTD Variance %		Comments on Material Variances - Year to Date
CEO Alliance						
Creative Services						
Expenditure - Cash	136,624	110,742	25,882	18.9%	\checkmark	Timing variance in subscriptions.
Internal Allocation	58,107	54,556	3,551	6.1%	\checkmark	
Net Operating Result after Allocations	194,731	165,298	29,433	15.1%	-	
CEO Alliance						
Digital Channels						
Expenditure - Cash	208,513	242,711	(34,198)	(16.4%)	\otimes	Timing variance on website consultancy and contractors budge
Internal Allocation	57,324	54,442	2,882	5.0%	Ø	
Net Operating Result after Allocations	265,837	297,153	(31,316)	(11.8%)	-	
CEO Alliance						
Executive Administrative Services						
Net Operating Result after Allocations	0	0	0	0.0%	-	
CEO Alliance						
Governance						
Expenditure - Cash	560,025	434,353	125,672	22.4%		Timing variance in relation to elected members allowances, sitt
Expenditure - non Cash	766	0	766	100.0%	\checkmark	
Internal Allocation	122,009	109,720	12,289	10.1%		Under allocation mainly from legal services, corporate services maintenance.
Net Operating Result after Allocations	682,800	544,073	138,727	20.3%	-	
CEO Alliance						
Policy Development						
Expenditure - Cash	24,208	7,917	16,291	67.3%	\checkmark	Vacant position causing the underspend has been recently filled
Internal Allocation	26,848	24,090	2,758	10.3%	\checkmark	Under allocation mainly from business systems and corp servic
Net Operating Result after Allocations	51,056	32,007	19,049	37.3%	-	
CEO Alliance						
Legal Services						
Expenditure - Cash	170,225	107,825	62,400	36.7%	\checkmark	Vacant position
Internal Recovery	(175,512)	(111,987)	(63,525)	(36.2%)	\otimes	Under recovery due to vacant position
Internal Allocation	5,287	4,162	1,125	21.3%		Under allocation from council house maintenance.
Net Operating Result after Allocations	0	0	0	0.0%		
CEO Alliance						
Civic and Hospitality Services						
Expenditure - Cash	58,378	76,225	(17,847)	(30.6%)	\otimes	Timing variance in catering expenses.
Internal Recovery	0	(14,939)	14,939	0.0%		Budget for internal catering services to be addressed at the mid
Internal Allocation	43,128	40,186	2,942	6.8%	\checkmark	
Net Operating Result after Allocations	101,506	101,472	34	0.0%	-	

Attachment D (1)

get to be adjusted at mid year review.

sitting fees and commissioners fees.

es administration and council house

lled. vice alliance admin.

nid year budget review.

Detail	YTD Budget	YTD Actuals	YTD Variance	YTD Variance %		Comments on Material Variances - Year to Date
CEO Alliance						
Citizenship						
Expenditure - Cash	41,975	12,093	29,882	71.2%	\bigcirc	Timing variance related to citizenship ceremonies.
Internal Allocation	20,806	20,508	298	1.4%	\bigcirc	
Net Operating Result after Allocations	62,781	32,601	30,180	48.1%		
CEO Alliance						
Internal Printing Services						
Expenditure - Cash	24,349	14,153	10,196	41.9%		Timing variance on printer maintenance
Expenditure - non Cash	0	764	(764)	0.0%		Recovery for the cost of service from internal printing requests
Internal Recovery	0	(9,559)	9,559	0.0%		mid year review.
Internal Allocation	8,543	8,450	93	1.1%	\checkmark	
Net Operating Result after Allocations	32,892	13,808	19,084	58.0%	-	
CEO Alliance Council Support						
Net Operating Result after Allocations	0	0	0	0.0%	-	
Corporate Services Alliance Integrated Strategic Planning						
Expenditure - Cash	85,787	34,559	51,228	59.7%		Timing variance in consultancy for corporate planning, reportin development.
Internal Allocation	14,132	13,851	281	2.0%		
Net Operating Result after Allocations	99,919	48,410	51,509	51.6%	-	
Corporate Services Alliance						
Corporate Recovery						
Expenditure - Cash	20,155	49,677	(29,522)	(146.5%)	\otimes	Timing variance in consultancy expenses.
Internal Allocation	11,385	10,951	434	3.8%	\checkmark	
Net Operating Result after Allocations	31,540	60,628	(29,088)	(92.2%)	-	
Corporate Services Alliance						
Integrated Corporate Performance						
Expenditure - Cash	26,832	27,726	(894)	(3.3%)	\otimes	
Internal Allocation	7,969	8,159	(190)	(2.4%)	\otimes	
Net Operating Result after Allocations	34,801	35,885	(1,084)	(3.1%)	-	
Corporate Services Alliance						
Organisational Capability						
Expenditure - Cash	69,003	39,363	29,640	43.0%	\checkmark	Timing variance in consultancy for Organisational culture prog
Internal Allocation	5,317	6,105	(788)	(14.8%)	\otimes	
				. ,		

Attachment D (1)

sts. This budget will be addressed at the

ting and stakeholder framework

ogram.

Detail	YTD Budget	YTD Actuals	YTD Variance	YTD Variance %		Comments on Material Variances - Year to Date
Corporate Services Alliance						
Organisational Systems Improvement						
Expenditure - Cash	36,689	37,281	(592)	(1.6%)	\otimes	
Internal Allocation	7,082	7,274	(192)	(2.7%)	8	
Net Operating Result after Allocations	43,771	44,555	(784)	(1.8%)		
Corporate Services Alliance						
Project Management Office					-	
Expenditure - Cash	105,621	84,897	20,724	19.6%		Timing variance in staff training \$13k and unpaid leave \$8k.
Internal Allocation	83,089	81,110	1,979	2.4%	\checkmark	
Net Operating Result after Allocations	188,710	166,007	22,703	12.0%	_	
Corporate Services Alliance						
Corporate Service Alliance Admin					-	
Expenditure - Cash	171,250	139,414	31,836	18.6%	\bigcirc	\$31k timing variance across stationery, catering ,printing, staff salary.
Internal Recovery	(191,278)	(157,429)	(33,849)	(17.7%)	8	Under recovery due to \$31k timing variance across stationery, catering ,printing and
Internal Allocation	20,029	18,016	2,013	10.1%		
Net Operating Result after Allocations	1	1	0	0.0%		
Corporate Services Alliance						
Financial Services						
Expenditure - Cash	416,427	424,660	(8,233)	(2.0%)	\otimes	Overspent in July pay for a contracted position extended beyond end of financial yea ceased.
Internal Recovery	(508,181)	(504,091)	(4,090)	(0.8%)	\otimes	Over recovery due to contracted position extended beyond end of financial year.
Internal Allocation	91,755	79,432	12,323	13.4%	\checkmark	Mainly timing variance in under allocations from council house maintenance.
Net Operating Result after Allocations	1	1	0	0.0%	-	
Corporate Services Alliance						
ICT Governance and Architecture						
Expenditure - Cash	154,786	147,693	7,093	4.6%		
Internal Recovery	(194,503)	(179,588)	(14,915)	(7.7%)	8	
Internal Allocation	39,717	31,896	7,821	19.7%		Under allocation from council house maintenance and corporate services administra
Net Operating Result after Allocations	0	1	(1)	0.0%		
Corporate Services Alliance						
Technology Infrastructure						Timing variance in consultancy provision on network system support, security, syster
Expenditure - Cash	767,411	694,064	73,347	9.6%		telecommunication charges.
Expenditure - non Cash	213,605	172,814	40,791	19.1%		Depreciation budget to be revised at mid year review to include newly capitalised ass
Internal Recovery	(1,008,709)	(888,755)	(119,954)	(11.9%)	\otimes	Under recovery due to timing variance in consultancy provision on network system si system software and telecommunication charges.
Internal Allocation	27,693	21,877	5,816	21.0%		Under allocation from corporate services alliance and council house maintenance.

Net Operating Result after Allocations

0

0

0

0.0%

Attachment D (1)

aff salary. ery, catering ,printing and staff salary.

yond end of financial year and has now

orate services administration.

support, security, system software and

ude newly capitalised assets.

sion on network system support, security,

Detail	YTD Budget	YTD Actuals	YTD Variance	YTD Variance %		Comments on Material Variances - Year to Date
Corporate Services Alliance						
Technology Service and Support						
Expenditure - Cash	288,533	250,761	37,772	13.1%		\$15k vacancy recently filled, \$22k timing variance due to conting purchase.
Expenditure - non Cash	140,445	177,022	(36,577)	(26.0%)	\otimes	Depreciation budget to be revised at mid year review to include
Internal Recovery	(454,050)	(414,633)	(39,417)	(8.7%)	×	Under recovery as a result of \$6k vacancy, \$27k timing variance minor hardware.
Internal Allocation	25,072	19,454	5,618	22.4%		Under recovery from council house maintenance.
Net Operating Result after Allocations	0	32,604	(32,604)	0.0%	_	
Corporate Services Alliance						
Business Systems						
Expenditure - Cash	721,489	660,401	61,088	8.5%	\bigcirc	Timing variance for software invoices.
Expenditure - non Cash	250,234	390,079	(139,845)	(55.9%)	8	Depreciation budget to be revised at mid year review to include
Internal Recovery	(996,851)	(1,069,963)	73,112	7.3%		Under recovery mostly related to timing variance in software inv
Internal Allocation	25,128	19,483	5,645	22.5%		Under allocation from council house maintenance and corporate
Net Operating Result after Allocations	0	0	0	0.0%		
Corporate Services Alliance						
Insight and Technology Solutions						
Expenditure - Cash	465,777	452,591	13,186	2.8%		Timing variance in consultancy for report writing and 0.5 FTE va
Expenditure - non Cash	0	14,647	(14,647)	0.0%		Depreciation budgeted in Technology Infrastructure
Internal Recovery	(515,118)	(505,602)	(9,516)	(1.8%)	8	
Internal Allocation	49,340	38,364	10,976	22.2%	\checkmark	Under allocation from council house maintenance.
Net Operating Result after Allocations	(1)	0	(1)	100.0%		
Corporate Services Alliance						
Financial Accounting	(04, 700)		75.050	400.00/		-
Revenue - Cash	(61,793)	(137,745)	75,952	122.9%		Timing variance, advanced payment for local road and assistan
Revenue - non Cash Expenditure - Cash	(87,501) 230,894	0 237,890	(87,501) (6,996)	(100.0%) (3.0%)		Timing variance sale of land at Tamala park.
Expenditure - Cash Expenditure - non Cash	0	(2,170)	2,170	0.0%		
Internal Recovery	(328,490)	(327,122)	(1,368)	(0.4%)	8	
Internal Allocation	101,345	93,218	8,127	8.0%	0	Mainly timing variance in allocations from corporate services ad maintenance.
Net Operating Result after Allocations	(145,545)	(135,929)	(9,616)	6.6%	-	
Corporate Services Alliance						
Transactional Accounting						
Expenditure - Cash	142,794	240,340	(97,546)	(68.3%)	\otimes	Contract settlement.
Internal Recovery	(208,906)	(301,944)	93,038	44.5%	$\overline{\bigcirc}$	Under recovery due to internal staff movement.
Internal Allocation	66,112	61,603	4,509	6.8%		

tingency provision for minor IT asset

de newly capitalised assets. nce due to contingency provision for

de newly capitalised assets. invoices and depreciation. rate service alliance

vacancy.

ance grant.

administration and council house

Detail	YTD Budget	YTD Actuals	YTD Variance	YTD Variance %		Comments on Material Variances - Year to Date
Corporate Services Alliance						
Revenue Services						
Revenue - Cash	(99,532,628)	(99,105,814)	(426,814)	(0.4%)	\otimes	Managed fund investment performance and low interest rates ha
Expenditure - Cash	283,403	231,311	52,092	18.4%		Timing variance on bad debt provision.
Internal Recovery Internal Allocation	(1,865,074) 87,826	(1,626,489) 1,200,984	(238,585) (1,113,158)	(12.8%) (1,267.5%)		Timing variance of internal rates generation of City of Perth prop Timing variance related to internal rates commercial parking
Net Operating Result after Allocations	(101,026,473)	(99,300,008)	(1,726,465)	1.7%	-	
Corporate Services Alliance						
Payroll						
Expenditure - Cash	97,906	82,800	15,106	15.4%	\checkmark	Timing variance due to no utilisation of agency staff.
Internal Recovery	(105,534)	(88,951)	(16,583)	(15.7%)	\otimes	Under recovery due to no utilisation of agency staff.
Internal Allocation	7,628	6,151	1,477	19.4%	\checkmark	Under allocation from corp services admin and council house m
Net Operating Result after Allocations	0	0	0	0.0%	-	
Corporate Services Alliance						
Procurement	040.007	040 744	(37)			
Expenditure - Cash Internal Recovery	212,637	212,714	(77)	(0.0%)		
Internal Allocation	(276,163) 63,526	(270,835) 58,121	(5,328) 5,405	(1.9%) 8.5%	8	
Net Operating Result after Allocations	00,020	0	0	0.0%	-	
Corporate Services Alliance						
Strategic HR Management Expenditure - Cash	215,597	167,677	47,920	22.2%		Timing variance in relation to staff organisational development of
Internal Recovery	(260,581)	(204,126)	(56,455)	(21.7%)		Under recovery due to timing variance on staff organisational de
	· · · ·	. ,		. ,		Mainly timing variance in allocations from legal services, corpora
Internal Allocation	44,985	36,450	8,535	19.0%	 Image: A start of the start of	facilities maintenance.
Net Operating Result after Allocations	1	1	0	0.0%		
Corporate Services Alliance						
Recruitment						
Expenditure - Cash	142,991	123,287	19,704	13.8%	\bigcirc	Timing variance due to low utilisation of staff recruitment and ca
Internal Recovery	(152,348)	(130,799)	(21,549)	(14.1%)	\otimes	Under recovery due to low utilisation of staff recruitment and ca
Internal Allocation	9,356	7,511	1,845	19.7%	\checkmark	Under allocation from corp services admin and council house m
Net Operating Result after Allocations	(1)	(1)	0	0.0%		
Corporate Services Alliance						
Employee Relations Expenditure - Cash	193,334	108,045	85,289	44.1%		\$73k staff vacancies and \$11k timing variance indirect employe
						Under recovery due to \$73k staff vacancies, \$11k timing variance
Internal Recovery	(225,459)	(130,922)	(94,537)	(41.9%)	8	from legal services allocations.
Internal Allocation	32,125	22,877	9,248	28.8%	\checkmark	Mainly timing variance in allocations from legal services.
Net Operating Result after Allocations	0	0	0	0.0%		

have reduced earnings for the quarter.

operties.

maintenance.

t courses and consultancy. development courses and consultancy. orate services administration and

casual staff. casual staff. maintenance.

yee costs. ance in indirect employee costs and \$9k

Detail	YTD Budget	YTD Actuals	YTD Variance	YTD Variance %		Comments on Material Variances - Year to Date
Corporate Services Alliance						
Occupational Health and Safety						
Expenditure - Cash	161,286	133,234	28,052	17.4%		Timing variance in medical safety provision.
Internal Recovery	(170,058)	(128,499)	(41,559)	(24.4%)	\otimes	Under recovery due to timing variance in medical safety provisio
Internal Allocation	8,772	6,364	2,408	27.5%	\checkmark	
Net Operating Result after Allocations	0	11,099	(11,099)	0.0%	-	
Corporate Services Alliance						
Commercial Property Management						
Revenue - Cash	(1,044,027)	(1,021,850)	(22,177)	(2.1%)	\otimes	Lower income due to rental vacancies and rent free period.
Expenditure - Cash	178,269	656,888	(478,619)	(268.5%)	×	Reallocation of budget from facilities maintenance to commercia review.
Expenditure - non Cash	1,758,511	1,749,207	9,304	0.5%		
Internal Recovery	(3,645,146)	(3,645,146)	0	0.0%		
Internal Allocation	506,104	548,427	(42,323)	(8.4%)	\otimes	Budget to be adjusted and moved in the review and facilities main
Net Operating Result after Allocations	(2,246,289)	(1,712,474)	(533,815)	23.8%	-	
Corporate Services Alliance						
Records Management						
Revenue - Cash	0	(694)	694	0.0%		
Expenditure - Cash	187,008	171,226	15,782	8.4%	\checkmark	Timing variance in software application (\$4k), archive rentals (\$4
Expenditure - non Cash	217	0	217	100.0%	\checkmark	
Internal Recovery	(278,022)	(248,608)	(29,414)	(10.6%)	\otimes	Under recovery due to timing variance in software application, an
Internal Allocation	90,797	78,076	12,721	14.0%	Ø	Mainly timing variance in under allocations from IT and council h
Net Operating Result after Allocations	0	0	0	0.0%	-	
Community Development Alliance						
Marketing						
Expenditure - Cash	160,110	171,208	(11,098)	(6.9%)	\otimes	
Internal Allocation	83,469	77,906	5,563	6.7%	\checkmark	
Net Operating Result after Allocations	243,579	249,114	(5,535)	(2.3%)	_	
Community Development Alliance						
Community Development Alliance Admin	n					
Expenditure - Cash	150,516	130,541	19,975	13.3%	\bigcirc	Timing variance mainly related to learning & development expen
Internal Recovery	(211,509)	(186,136)	(25,373)	(12.0%)	\otimes	Alliance admin recovery timing variance.
Internal Allocation	60,993	55,595	5,398	8.9%		Reduced recovery for council house maintenance, mainly as res expenses.

sion

cial properties at the mid year budget

maintenance under allocation.

(\$4k) and postage (\$3k).

, archive rentals and postage. il house maintenance.

enses.

result of delayed learning & development

Detail	YTD Budget	YTD Actuals	YTD Variance	YTD Variance %		Comments on Material Variances - Year to Date
Community Development Alliance						
Customer Relationship Management						
Revenue - Cash	(44,497)	(20,425)	(24,072)	(54.1%)	8	Mainly relating to reduced hire charges banners and settlement
Expenditure - Cash	362,912	335,746	27,166	7.5%		Reduced expenditure due to cancellation of banners contractor to Covid.
Internal Recovery	(507,941)	(498,191)	(9,750)	(1.9%)	8	
Internal Allocation	200,253	180,599	19,654	9.8%		Mainly reduced recovery for expenses relating to council house
Net Operating Result after Allocations	10,727	(2,271)	12,998	121.2%	-	
Community Development Alliance						
Community and Stakeholder Engagement						Mainly relating to hosted services charged to customer relations
Expenditure - Cash	60,496	52,550	7,946	13.1%		correction journal pending.
Internal Allocation	27,631	25,965	1,666	6.0%	\checkmark	
Net Operating Result after Allocations	88,127	78,515	9,612	10.9%		
Community Development Alliance						
Community Planning	40 402	28 500	11 602	29.0%		Favourable variances relates to staff costs being charged to inco
Expenditure - Cash	40,193	28,590	11,603	28.9%		pending.
Internal Allocation	33,174	29,280	3,894	11.7%	-	Mainly reduced recovery for expenses council house maintenan
Net Operating Result after Allocations	73,367	57,870	15,497	21.1%		
Community Development Alliance						
Access and Inclusion					_	
Expenditure - Cash	53,207	40,748	12,459	23.4%		Favourable variances due to staff member returning from mater
Internal Allocation	28,753	27,682	1,071	3.7%		
Net Operating Result after Allocations	81,960	68,430	13,530	16.5%		
Community Development Alliance						
Aboriginal Engagement and Reconciliation					-	
Expenditure - Cash	54,642	34,923	19,719	36.1%	\checkmark	Mainly related to staff vacancy community development officer (
Internal Allocation	20,925	20,521	404	1.9%	\checkmark	
Net Operating Result after Allocations	75,567	55,444	20,123	26.6%	-	
Community Development Alliance						
Community Facilities						Reduced revenue due to temporary closure Perth town hall as a
Revenue - Cash	(51,000)	(24,520)	(26,480)	(51.9%)	8	reduced capacity.
Revenue - non Cash	(713)	0	(713)	(100.0%)	8	Temporary closure Perth town hall due to Covid and re-opening
Expenditure - Cash	115,467	78,008	37,459	32.4%	\checkmark	casual staff salaries.
Expenditure - non Cash	65,209	62,865	2,344	3.6%		
Internal Allocation	96,524	97,103	(579)	(0.6%)	\otimes	
Net Operating Result after Allocations	225,487	213,456	12,031	5.3%		

nt enquiry fees.

or expense as result of cancellations due

se maintenance and IT allocation.

onship management subservice,

ncorrect subservice, correction journal

ance.

ternity leave at reduced hours.

er (advertised for recruitment in October).

s a result of Covid and re-opening at

ng at reduced capacity & savings in

Detail	YTD Budget	YTD Actuals	YTD Variance	YTD Variance %		Comments on Material Variances - Year to Date
Community Development Alliance						
Children's Services						
Revenue - Cash	(375,000)	(273,888)	(101,112)	(27.0%)	\otimes	Free child care initiative as part of City's Covid response and fe
Expenditure - Cash	419,528	347,667	71,861	17.1%		Timing variance mainly related to timing of rental/outgoings exp to date expenditure for agency staff as there are fewer child car
Expenditure - non Cash	700	2,198	(1,498)	(214.0%)	×	Variance mainly related to review of asset use/ownership by sub of new chart of accounts
Internal Allocation	114,890	125,996	(11,106)	(9.7%)	8	Mainly higher than budgeted recovery by facilities maintenance.
Net Operating Result after Allocations	160,118	201,973	(41,855)	(26.1%)	-	
Community Development Alliance						
Seniors Services Revenue - Cash	(120,000)	(77,919)	(42,081)	(35.1%)	\otimes	Temporary closure Community Centre due to Covid and re-ope
Expenditure - Cash	255,808	237,701	18,107	7.1%		Mainly timing variance related to security services and rental/our expenditure for catering and kitchen consumables as result of s
Expenditure - non Cash	59,451	7,477	51,974	87.4%		Variance mainly related to review of asset use/ ownership by su implementation of new chart of accounts
Internal Allocation	61,149	84,124	(22,975)	(37.6%)	\otimes	Mainly higher than budgeted recovery by facilities maintenance.
Net Operating Result after Allocations	256,408	251,383	5,025	2.0%	-	
Community Development Alliance Visitor Services						
Revenue - Cash	(30,000)	(19,971)	(10,029)	(33.4%)	8	Reduced income as result of temporary closure Rest Centre du capacity.
Expenditure - Cash	259,144	231,874	27,270	10.5%		Timing variance related to security service, rental and uniforms.
Expenditure - non Cash	13,279	2,204	11,075	83.4%		Variance mainly related to review of asset use/ ownership by su implementation of new chart of accounts.
Internal Allocation	69,387	91,391	(22,004)	(31.7%)	\otimes	Mainly higher than budgeted recovery by facilities maintenance.
Net Operating Result after Allocations	311,810	305,498	6,312	2.0%	_	
Community Development Alliance Community Support						
Expenditure - Cash	22,871	11,628	11,243	49.2%		Timing of community enhancement grants.
Internal Allocation	9,687	9,725	(38)	(0.4%)	8	
Net Operating Result after Allocations	32,558	21,353	11,205	34.4%	-	
Community Development Alliance Volunteer Services						
Expenditure - Cash	5,802	7,557	(1,755)	(30.2%)	\otimes	Variance related to salary costing allocation to incorrect subserv October
Internal Allocation	11,070	11,139	(69)	(0.6%)	\otimes	
Net Operating Result after Allocations	16,872	18,696	(1,824)	(10.8%)	-	

Attachment D (1)

fewer child care enrolments to date.

xpenses. There has also been zero year are enrolments. sub services following the implementation

ce.

pened at reduced capacity.

outgoings, as well as reduced f services offered at reduced capacity.

sub services following the

ce.

due to Covid and re-opening at reduced

ns. sub services following the

ce.

ervice. Adjustment has been made in

Detail	YTD Budget	YTD Actuals	YTD Variance	YTD Variance %		Comments on Material Variances - Year to Date
Community Development Alliance						
Homelessness Response						
Expenditure - Cash	94,908	124,691	(29,783)	(31.4%)	\otimes	Related to prepaid annual expenses for hosted services, to be a
Internal Allocation	45,603	44,077	1,526	3.3%	\checkmark	
Net Operating Result after Allocations	140,511	168,768	(28,257)	(20.1%)	-	
Community Development Alliance						
LMDRF Coordination						
Expenditure - Cash	4,620	4,948	(328)	(7.1%)	\otimes	
Internal Allocation	4,148	4,456	(308)	(7.4%)	\otimes	
Net Operating Result after Allocations	8,768	9,404	(636)	(7.3%)	-	
Community Development Alliance						
Life long Learning and Development					-	
Revenue - Cash	(40,082)	(17,087)	(22,995)	(57.4%)	\otimes	Library events running at reduced capacity due to Covid. More f
Expenditure - Cash	919,064	848,685	70,379	7.7%	\bigcirc	
Expenditure - non Cash	270,204	294,826	(24,622)	(9.1%)	\otimes	
Internal Allocation	268,410	250,913	17,497	6.5%	\bigcirc	
Net Operating Result after Allocations	1,417,596	1,377,337	40,259	2.8%	-	
Community Development Alliance						
Cultural Development						
Expenditure - Cash	106,603	60,994	45,609	42.8%	\checkmark	Northbridge screen curation and cultural exchange programs po
Internal Allocation	49,600	43,891	5,709	11.5%	\checkmark	Mainly reduced recovery due to timing expenses council house
Net Operating Result after Allocations	156,203	104,885	51,318	32.9%	-	
Community Development Alliance						
Cultural Collections Management						
Expenditure - Cash	220,722	178,181	42,541	19.3%	\checkmark	Timing variance related to collection management of conservati
Internal Allocation	63,024	58,216	4,808	7.6%	\bigcirc	
Net Operating Result after Allocations	283,746	236,397	47,349	16.7%	-	
Community Development Alliance						
Cultural Heritage Management						
Revenue - Cash	0	(18)	18	0.0%		
Expenditure - Cash	110,809	98,761	12,048	10.9%	\checkmark	Timing variance related to contractor expenses for condition as
Internal Allocation	36,093	34,469	1,624	4.5%	\checkmark	
Net Operating Result after Allocations	146,902	133,212	13,690	9.3%	-	
Community Development Alliance Heritage Policy						
Expenditure - Cash	69,050	67,755	1,295	1.9%		Contractor budget for new heritage property owners customer in
Internal Allocation	24,428	23,866	562	2.3%	$\overline{\mathbf{O}}$	documentation as well as heritage support material yet to be ut
Net Operating Result after Allocations	93,478	91,621	1,857	2.0%	-	
Net operating nesarcarter Anotations	55,70	51,021	1,007	2.070		

e addressed at budget review.

e free events to encourage attendance.

postponed due to Covid. se maintenance.

ation art and displays.

assessment and reporting services.

r information, heritage place utilised.

Detail	YTD Budget	YTD Actuals	YTD Variance	YTD Variance %		Comments on Material Variances - Year to Date
Community Development Alliance						
Place Activation						
Expenditure - Cash	109,795	112,904	(3,109)	(2.8%)	8	
Internal Allocation	52,109	48,726	3,383	6.5%		
Net Operating Result after Allocations	161,904	161,630	274	0.2%		
Community Development Alliance						
Events Management				<i></i>		
Expenditure - Cash	133,369	146,766	(13,397)	(10.0%)	\otimes	Pending budget review movement for internal staff transfer.
Internal Allocation	69,135	65,609	3,526	5.1%		
Net Operating Result after Allocations	202,504	212,375	(9,871)	(4.9%)		
Community Development Alliance						
Sponsorships Grants and Donations	07.044	04.400	0.005	0.00/		
Expenditure - Cash Internal Allocation	97,644 57,964	94,439 53,791	3,205 4,173	3.3% 7.2%		
	155,608	148,230	7,378	4.7%	-	
Net Operating Result after Allocations	155,008	140,230	7,570	4.770		
Community Development Alliance						
Ranger Services	((/ -	- / /		
Revenue - Cash	(22,000)	(28,817)	6,817	31.0%		Favourable variance relates to income from auction of impound
Expenditure - Cash	429,842	430,937	(1,095)	(0.3%)	8	Variance mainly related to review of asset use/ownership by su
Expenditure - non Cash	8,595	4,186	4,409	51.3%		of new chart of accounts.
Internal Allocation	176,229	193,269	(17,040)	(9.7%)	<u>×</u>	Mainly relating to internal mileage allocations from fleet.
Net Operating Result after Allocations	592,666	599,575	(6,909)	(1.2%)		
Community Development Alliance						
Surveillance Services						Reduced revenue video footage fees and CCTV monitoring at
Revenue - Cash	(2,400)	(796)	(1,604)	(66.8%)	\otimes	of events as result of Covid).
Expenditure - Cash	595,249	573,542	21,707	3.6%	\checkmark	
Expenditure - non Cash	159,984	174,069	(14,085)	(8.8%)	\otimes	Variance mainly related to review of asset use/ ownership by s implementation of new chart of accounts.
Internal Allocation	204,668	181,467	23,201	11.3%	\bigcirc	Mainly relating to internal mileage allocations from fleet and all Infrastructure.
Net Operating Result after Allocations	957,501	928,282	29,219	3.1%	-	
Community Development Alliance						
Community Safety						
Revenue - Cash	(6,188)	0	(6,188)	(100.0%)	\otimes	Anticipated rollout of the city youth grant initiative planned for C
Expenditure - Cash	63,495	51,846	11,649	18.3%		Anticipated rollout of the city youth grant initiative planned for C
Internal Allocation	16,853	16,749	104	0.6%		
Net Operating Result after Allocations	74,160	68,595	5,565	7.5%		

unded vehicles.

sub services following the implementation

at events (mostly related to lower volume

v sub services following the

allocations from Technology

r October. r October.

Detail	YTD Budget	YTD Actuals	YTD Variance	YTD Variance %		Comments on Material Variances - Year to Date
Community Development Alliance						
Emergency Management						
Expenditure - Cash	38,647	33,029	5,618	14.5%		Variance mainly related to timing of traffic management expense
Internal Allocation	10,617	11,245	(628)	(5.9%)	×	
Net Operating Result after Allocations	49,264	44,274	4,990	10.1%	-	
Community Development Alliance						
Obstruction Approvals						
Revenue - Cash	(77,499)	(67,891)	(9,608)	(12.4%)	\otimes	Lower than anticipated year to date approval application volume
Expenditure - Cash	90,079	84,145	5,934	6.6%	\checkmark	
Internal Allocation	78,851	72,921	5,930	7.5%	\checkmark	
Net Operating Result after Allocations	91,431	89,175	2,256	2.5%	-	
Community Development Alliance						
Event Approvals						
Revenue - Cash	(16,254)	(75,143)	58,889	362.3%	\bigcirc	Positive variance results from higher than anticipated event activ
Expenditure - Cash	162,838	138,693	24,145	14.8%	\bigcirc	Favourable variance mainly relates to staff vacancy and long ser
Internal Allocation	73,229	68,791	4,438	6.1%		
Net Operating Result after Allocations	219,813	132,341	87,472	39.8%		
Community Development Alliance						
Activity Approvals Compliance	0	(5.400)	5 400	0.00/		
Revenue - Cash	0	(5,166)	5,166	0.0%	U	Revenue to be realigned to Health Approvals. Under expenditure relates to staff vacancies as well as yet to be
Expenditure - Cash	86,168	76,929	9,239	10.7%	\checkmark	development requirements.
Expenditure - non Cash	1,881	0	1,881	100.0%		Variance mainly related to review of asset use/ ownership by sul implementation of new chart of accounts.
Internal Allocation	27,627	26,950	677	2.5%		
Net Operating Result after Allocations	115,676	98,713	16,963	14.7%	-	
Community Development Alliance						
Health Approvals					-	
Revenue - Cash	(263,700)	(22,512)	(241,188)	(91.5%)	\otimes	Delays in annual invoicing for eating and lodging house licences
Expenditure - Cash	229,070	206,302	22,768	9.9%	\bigcirc	Positive variance is a result of staff vacancies
Internal Allocation	104,826	99,100	5,726	5.5%		
Net Operating Result after Allocations	70,196	282,890	(212,694)	(303.0%)		
Community Development Alliance						
Health Monitoring and Compliance						<u>-</u>
Revenue - Cash	(24,000)	(6,295)	(17,705)	(73.8%)	\otimes	Timing variance swimming pool registration and inspection fees.
Expenditure - Cash	346,671	269,620	77,051	22.2%		Mainly related to timing contractor expenses for premises inspec
Expenditure - non Cash	0	2,080	(2,080)	0.0%		
Internal Allocation	94,046	91,267	2,779	3.0%	\bigcirc	
Net Operating Result after Allocations	416,717	356,672	60,045	14.4%		

nses as a result of lower event activity.

ne.

ctivity. service leave utilisation.

be utilised staff learning and

sub services following the

ces as well as food premises inspections.

es. pections.

Detail	YTD Budget	YTD Actuals	YTD Variance	YTD Variance %		Comments on Material Variances - Year to Date
Planning and Economic Development A	lliance					
Planning and Economic Dev Alliance Ad	lmin					
Expenditure - Cash	140,576	179,823	(39,247)	(27.9%)	\otimes	Unanticipated consultancy costs relating to the Alliance review
Internal Recovery	(201,562)	(236,677)	35,115	17.4%		Increased recovery from general manager's admin sub servic alliance review.
Internal Allocation	60,986	56,853	4,133	6.8%	\bigcirc	
Net Operating Result after Allocations	0	(1)	1	0.0%	-	
Planning and Economic Development A	lliance					
City Design Studio						
Expenditure - Cash	67,442	54,862	12,580	18.7%	\odot	Staff vacancy
Internal Allocation	45,742	44,862	880	1.9%	\checkmark	
Net Operating Result after Allocations	113,184	99,724	13,460	11.9%		
Planning and Economic Development A	lliance					
Urban Strategy and Policy		110.005	10.045	00.00/		
Expenditure - Cash Internal Allocation	153,510 76,645	110,265 70,725	43,245 5,920	28.2% 7.7%	\sim	Staff vacancies and long service/annual leave utilisation.
Net Operating Result after Allocations	230,155	180,990	49,165	21.4%	<u></u>	
			,			
Planning and Economic Development A	lliance					
Planning Schemes and Planning Policy	444 074	100 007	44.077	0.40/		Claff upper size
Expenditure - Cash Internal Allocation	141,074 46,129	129,697 46,260	11,377 (131)	8.1% (0.3%)	8	Staff vacancies.
					-	
Net Operating Result after Allocations	187,203	175,957	11,246	6.0%		
Planning and Economic Development A	lliance					
Neighbourhood Planning and Renewal Expenditure - Cash	161,259	111,114	50,145	31.1%		Timing variance for staff on long service and annual leave.
Internal Allocation	55,902	55,961	(59)	(0.1%)	×	
Net Operating Result after Allocations	217,161	167,075	50,086	23.1%	-	
Planning and Economic Development A	lliance					
Heritage Planning						
Expenditure - Cash	20,357	19,074	1,283	6.3%		
Internal Allocation	17,312	17,222	90	0.5%	\checkmark	
Net Operating Result after Allocations	37,669	36,296	1,373	3.6%	-	
Planning and Economic Development A	lliance					
City Research						
Expenditure - Cash	70,939	38,327	32,612	46.0%	\checkmark	Staff vacany and long service leave.
Internal Allocation	30,309	30,395	(86)	(0.3%)	\otimes	
Net Operating Result after Allocations	101,248	68,722	32,526	32.1%	-	

ew. vice as result of consultancy expenses

Detail	YTD Budget	YTD Actuals	YTD Variance	YTD Variance %		Comments on Material Variances - Year to Date
Planning and Economic Development Al	liance					
Development Assessment						
Revenue - Cash	(84,999)	(40,250)	(44,749)	(52.6%)	\otimes	Subdued market conditions and continuing waiver of fees as pa
Expenditure - Cash	243,849	214,387	29,462	12.1%	\checkmark	Staff vacancies.
Internal Allocation	149,252	140,181	9,071	6.1%	\checkmark	
Net Operating Result after Allocations	308,102	314,318	(6,216)	(2.0%)	-	
Planning and Economic Development Al	liance					
Development Compliance						
Expenditure - Cash	72,575	66,351	6,224	8.6%	\bigcirc	Staff vacancies as well as underutilised learning and developme
Internal Allocation	40,307	38,674	1,633	4.1%	\checkmark	
Net Operating Result after Allocations	112,882	105,025	7,857	7.0%	-	
Planning and Economic Development Al	liance					
Building Approvals Revenue - Cash	(165,060)	(66,844)	(98,216)	(59.5%)		Subdued market conditions and the value of building application
	, , , , , , , , , , , , , , , , , , ,		· · · ·	. ,	8	variance.
Expenditure - Cash	224,881	183,947	40,934	18.2%	\bigcirc	Staff vacancies.
Internal Allocation	115,060	112,856	2,204	1.9%	\checkmark	
Net Operating Result after Allocations	174,881	229,959	(55,078)	(31.5%)		
Planning and Economic Development Al	liance					
Building Compliance					-	
Expenditure - Cash	86,384	76,762	9,622	11.1%	\bigcirc	Staff vacancies.
Internal Allocation	48,769	45,523	3,246	6.7%	\bigcirc	
Net Operating Result after Allocations	135,153	122,285	12,868	9.5%	_	
Planning and Economic Development Al	liance					
Public Realm Concept Design						
Expenditure - Cash	457,149	399,302	57,847	12.7%	\bigcirc	Staff vacancies.
Internal Recovery	(20,000)	0	(20,000)	(100.0%)	\otimes	Timing of internal staff allocation to capital projects.
Internal Allocation	187,254	183,270	3,984	2.1%	\checkmark	
Net Operating Result after Allocations	624,403	582,572	41,831	6.7%	-	
Planning and Economic Development Al	liance					
Transport Planning						
Expenditure - Cash	230,524	189,425	41,099	17.8%	\bigcirc	Timing variance related to transport modelling service not requi
Expenditure - non Cash	751	750	1	0.1%	\bigcirc	
Internal Allocation	114,632	111,088	3,544	3.1%	\bigcirc	
Net Operating Result after Allocations	345,907	301,263	44,644	12.9%	-	

part of the City's Covid response.

oment budget.

tions have lead to an unfavourable

quiring consulting expenditure to date.

Detail	YTD Budget	YTD Actuals	YTD Variance	YTD Variance %		Comments on Material Variances - Year to Date
Planning and Economic Development A	lliance					
Traffic Management Approvals						
Expenditure - Cash	18,093	19,518	(1,425)	(7.9%)	\otimes	
Internal Allocation	30,203	30,465	(262)	(0.9%)	×	
Net Operating Result after Allocations	48,296	49,983	(1,687)	(3.5%)	-	
Planning and Economic Development A Sector Development	lliance					
Expenditure - Cash	197,024	135,115	61,909	31.4%		Timing variance related to Sector Development tender complete September and work has commenced. Additional \$30K has bee
Internal Allocation	67,805	64,096	3,709	5.5%		
Net Operating Result after Allocations	264,829	199,211	65,618	24.8%	-	
Planning and Economic Development A Investment and Attraction	lliance					
Expenditure - Cash	65,274	55,427	9,847	15.1%	\checkmark	Staff vacancy.
Internal Recovery	(38,196)	0	(38,196)	(100.0%)	\otimes	No capital recovery of staff time allocated to smart cities projec
Internal Allocation	23,704	23,591	113	0.5%	\checkmark	
Net Operating Result after Allocations	50,782	79,018	(28,236)	(55.6%)		
Planning and Economic Development A	lliance					
Economic Modelling and Analysis	05 070	64.046	24.057	20.0%		\$10k valeted to staff version and \$10k valeted to subscriptions
Expenditure - Cash	85,973	61,016	24,957	29.0%	\checkmark	\$10k related to staff vacancy and \$13k related to subscription e
Internal Allocation	43,838	52,109	(8,271)	(18.9%)	×	Variance is a result of an IT allocation relating to Smart Cities e expected
Net Operating Result after Allocations	129,811	113,125	16,686	12.9%	-	
Planning and Economic Development A	lliance					
Business Support			()	(2.20())		
Expenditure - Cash	97,747	98,327	(580)	(0.6%)	8	
Internal Allocation	41,691	41,870	(179)	(0.4%)	8	
Net Operating Result after Allocations	139,438	140,197	(759)	(0.5%)		
Planning and Economic Development A International Engagement	lliance					
Expenditure - Cash	100,806	117,242	(16,436)	(16.3%)	⊗	\$9k related to temporary additional staff requirement, \$3k relate to subscription expenses.
Internal Allocation	34,969	34,534	435	1.2%		
Net Operating Result after Allocations	135,775	151,776	(16,001)	(11.8%)	-	
	-	-				

leted in August. \$50K awarded in been assessed for awarding contract.

ects to date.

n expenses.

expenses which were higher than

ated to timing contractors and \$2k related

Detail	YTD Budget	YTD Actuals	YTD Variance	YTD Variance %		Comments on Material Variances - Year to Date
Infrastructure and Operations Alliance						
Infrastructure Design						
Expenditure - Cash	201,889	181,320	20,569	10.2%		Staff Vacancy
Internal Recovery	0	(32,694)	32,694	0.0%		Unbudgeted recovery of staff timesheets posted to capital proje
Internal Allocation	57,919	52,831	5,088	8.8%	\checkmark	
Net Operating Result after Allocations	259,808	201,457	58,351	22.5%	-	
Infrastructure and Operations Alliance						
Building Design					-	
Expenditure - Cash	5,904	5,381	523	8.9%	\bigcirc	
Internal Allocation	10,825	10,594	231	2.1%	\checkmark	
Net Operating Result after Allocations	16,729	15,975	754	4.5%		
Infrastructure and Operations Alliance						
Infrastructure and Ops Alliance Admin						
Expenditure - Cash	162,229	151,718	10,511	6.5%	\checkmark	
Internal Recovery	(235,771)	(217,774)	(17,997)	(7.6%)	\otimes	
Internal Allocation	73,542	66,788	6,754	9.2%	\checkmark	
Net Operating Result after Allocations	0	732	(732)	0.0%	_	
Infrastructure and Operations Alliance						
Strategic Asset Planning						
Expenditure - Cash	212,903	163,351	49,552	23.3%	\bigcirc	\$37k related to staff vacancy and \$4k related to timing variance
Internal Allocation	112,065	107,801	4,264	3.8%		
Net Operating Result after Allocations	324,968	271,152	53,816	16.6%		
Infrastructure and Operations Alliance						
Asset Performance Management						
Expenditure - Cash	62,989	54,862	8,127	12.9%	\checkmark	Staff vacancy
Internal Allocation	34,019	33,587	432	1.3%	\checkmark	
Net Operating Result after Allocations	97,008	88,449	8,559	8.8%	_	
Infrastructure and Operations Alliance						
Infrastructure Maintenance						
Revenue - Cash	(25,750)	(4,905)	(20,845)	(81.0%)	\otimes	Timing variance Main Roads direct grant.
Expenditure - Cash	828,841	474,400	354,441	42.8%		\$63k related to staff vacancies and remaining variance related delays in raising purchase orders.
Expenditure - non Cash	3,316,909	3,464,751	(147,842)	(4.5%)	\otimes	Variance mainly related to review of asset use/ownership by su of new chart of accounts.
Internal Recovery	(253,142)	(224,916)	(28,226)	(11.2%)	\otimes	Lower than anticipated recovery of staff time.
Internal Allocation	524,100	460,199	63,901	12.2%	$\overline{\bigcirc}$	Lower than anticipated allocation of staff time.
					-	

ojects.

nce for valuation and consultancy fees.

ted to timing of contractor expenses due to

sub services following the implementation

Detail	YTD Budget	YTD Actuals	YTD Variance	YTD Variance %		Comments on Material Variances - Year to Date
Infrastructure and Operations Alliance						
Facility Maintenance						
Revenue - Cash	0	(1,967)	1,967	0.0%		
						Timing variance, \$225k pending transfer of budget expenses to
Expenditure - Cash	2,315,328	1,354,441	960,887	41.5%	\checkmark	contribution to Perth theatre trust, \$49k in utilities, \$585k resource reactive maintenance and \$39k parking bay licence fees.
Funanditura ann Oach	004 070	970 946	110 700	44.20/		Variance mainly related to review of asset use/ownership by sub
Expenditure - non Cash	981,079	870,316	110,763	11.3%		of new chart of accounts.
Internal Recovery	(2,239,619)	(1,810,905)	(428,714)	(19.1%)	8	Resource capacity issues for planned & reactive maintenance.
Internal Allocation	146,401	148,907	(2,506)	(1.7%)	\otimes	
Net Operating Result after Allocations	1,203,189	560,792	642,397	53.4%		
Infrastructure and Operations Alliance						
Electrical Maintenance						
Revenue - Cash	0	(220)	220	0.0%		
Expenditure - Cash	466,373	374,111	92,262	19.8%		\$65k related to staff vacancy and \$32k related to timing variance contractors.
Expenditure - non Cash	365,935	429,450	(63,515)	(17.4%)	\otimes	Variance mainly related to review of asset use/ownership by sub
Internal Allocation	60,115	64,432	(4,317)	(7.2%)	8	of new chart of accounts.
Net Operating Result after Allocations	892,423	867,773	24,650	2.8%	-	
Infrastructure and Operations Alliance						
Infrastructure and Operations Alliance Public Furniture Maintenance						
Revenue - Cash	(12,500)	0	(12,500)	(100.0%)	8	
Expenditure - Cash	207,124	165,180	41,944	20.3%		\$23k related to position re-allocated internally, \$9k timing varian
Expenditure - non Cash	248,260	290,406	(42,146)	(17.0%)	8	Variance mainly related to review of asset use/ownership by sub
Internal Recovery	(106,324)	(83,680)	(22,644)	(21.3%)	8	of new chart of accounts. Lower than anticipated recovery of staff time.
Internal Allocation	184,869	87,328	97,541	52.8%	Ø	Lower than anticipated allocation of staff time and fleet manager
Net Operating Result after Allocations	521,429	459,234	62,195	11.9%	-	
Infrastructure and Operations Alliance						
Major Project Delivery				10 70/		
Expenditure - Cash	445,102	362,003	83,099	18.7%	\bigcirc	Staff vacancies
Internal Recovery	(193,505)	(52,369)	(141,136)	(72.9%)	8	Lower than anticipated recovery of staff time against capital proj
Internal Allocation	214,344	196,088	18,256	8.5%	\checkmark	Mainly timing variance in allocations from HR and legal services.
Net Operating Result after Allocations	465,941	505,722	(39,781)	(8.5%)		
Infrastructure and Operations Alliance						
Parks Planning						
Revenue - Cash	(98,008)	(92,169)	(5,839)	(6.0%)	\otimes	
Expenditure - Cash	128,875	112,875	16,000	12.4%		Timing variance for agency staff (\$4k) and indirect employee co
-					_	
Internal Allocation	73,471	66,205	7,266	9.9%	\sim	

to commercial property, \$63k in urce capacity issues for planned &

ub services following the implementation

nces for electrical and st lighting

ub services following the implementation

ance of contractor expenses. ub services following the implementation

gement allocation

rojects. es.

cots (\$5k).

Detail	YTD Budget	YTD Actuals	YTD Variance	YTD Variance %		Comments on Material Variances - Year to Date
Infrastructure and Operations Alliance						
Parks and Reserves Maintenance						
Revenue - Cash	0	(3,567)	3,567	0.0%		
Expenditure - Cash	1,981,059	1,526,678	454,381	22.9%		\$134k related to staff vacancies, \$320k related to timing of cont summer.
Expenditure - non Cash	277,142	253,772	23,370	8.4%		Variance mainly related to review of asset use/ownership by sub of new chart of accounts.
Internal Recovery	(1,118,425)	(1,151,038)	32,613	2.9%		Lower recovery of staff time due to vacancies
Internal Allocation	1,534,378	1,559,238	(24,860)	(1.6%)	×	
Net Operating Result after Allocations	2,674,154	2,185,083	489,071	18.3%	-	
Infrastructure and Operations Alliance						
Fleet Acquisition and Management Revenue - Cash	(20,500)	(24,495)	3,995	19.5%		Higher fuel tax credit revenue.
Revenue - non Cash	0	(84,309)	84,309	0.0%		Unbudgeted profit on disposal of fleet and plant assets.
Expenditure - Cash	434,484	353,165	81,319	18.7%		Timing variance in general motor vehicle maintenance \$49k, sa \$32k.
Expenditure - non Cash	331,195	424,222	(93,027)	(28.1%)	\otimes	Variance mainly related to review of asset use/ownership by sub
Internal Recovery	(849,002)	(903,833)	54,831	6.5%		of new chart of accounts. Higher than anticipated recovery of staff time.
Internal Allocation	30,765	32,708	(1,943)	(6.3%)	8	······································
Net Operating Result after Allocations	(73,058)	(202,542)	129,484	(177.2%)	-	
Infrastructure and Operations Alliance						
Depot Workshop Operations						
Expenditure - Cash	150,471	121,219	29,252	19.4%	\checkmark	Timing variance, \$20k underutilisation of agency staff and contra Variance mainly related to review of asset use/ownership by sub
Expenditure - non Cash	58,195	50,845	7,350	12.6%	\checkmark	of new chart of accounts.
Internal Recovery	(112,408)	(84,930)	(27,478)	(24.4%)	\otimes	Under recovery due to underutilisation of agency staff and contr
Internal Allocation	61,556	63,344	(1,788)	(2.9%)	\otimes	
Net Operating Result after Allocations	157,814	150,478	7,336	4.6%	_	
Infrastructure and Operations Alliance						
Mechanical Services						
Expenditure - Cash	211,187	200,380	10,807	5.1%		
Internal Recovery	(176,442)	(131,919)	(44,523)	(25.2%)	8	Lower recovery of staff time due to vacancies.
Internal Allocation Net Operating Result after Allocations	237,886	184,894 253,355	52,992 19,276	22.3%	-	Lower allocation of staff time due to vacancy and underutilisation
	272,001	200,000	10,270	7.170		
Infrastructure and Operations Alliance						
Waste Business Development					-	
Revenue - Cash	0	(400)	400	0.0%		
Expenditure - Cash	214,954	155,007	59,947	27.9%		Staff vacancies
Internal Allocation	66,335	60,755	5,580	8.4%	\checkmark	
Net Operating Result after Allocations	281,289	215,362	65,927	23.4%		

ontractor expenses to be phased in the

sub services following the implementation

saving fuel due to hybrid vehicle use

sub services following the implementation

ntractors. sub services following the implementation

ntractors.

tion of agency staff.

Core Services - Year to	Date Varian	ces				
Detail	YTD Budget	YTD Actuals	YTD Variance	YTD Variance %		Comments on Material Variances - Year to Date
Infrastructure and Operations Alliance Waste Collection						
Revenue - Cash	(8,911,466)	(9,396,617)	485,151	5.4%	0	Timing variance, waste collection fees budget should have been budget.
Expenditure - Cash	2,006,532	1,786,129	220,403	11.0%		\$212k timing variance related to delay Container Deposit schem
Internal Recovery	(645,511)	(778,116)	132,605	20.5%		\$65k timing variance internal rubbish collection rates recovery, \$ resulted in additional labour allocations.
Internal Allocation	1,131,507	1,260,556	(129,049)	(11.4%)	\otimes	Higher staff occupancy has resulted in additional labour allocati
Net Operating Result after Allocations	(6,418,938)	(7,128,048)	709,110	(11.0%)	-	
Infrastructure and Operations Alliance Street Cleaning						
Revenue - Cash	(8,750)	(6,290)	(2,460)	(28.1%)	8	
Expenditure - Cash	769,923	673,706	96,217	12.5%		Staff vacancy \$26k. Timing variance, no utilisation of agency sta pressure cleaning contract \$30k.
Internal Recovery	(860,261)	(832,260)	(28,001)	(3.3%)	\otimes	Timing variance recovery of staff costs.
Internal Allocation	1,330,857	1,164,701	166,156	12.5%	\checkmark	Timing variance allocations of staff and fleet costs.
Net Operating Result after Allocations	1,231,769	999,857	231,912	18.8%		
Infrastructure and Operations Alliance Graffiti Management						
Expenditure - Cash	83,922	79,118	4,804	5.7%		
Internal Recovery	(95,488)	(118,063)	22,575	23.6%	\checkmark	Higher than anticipated recovery of staff time.
Internal Allocation	138,123	162,799	(24,676)	(17.9%)	\otimes	Higher than anticipated allocation of staff time.
Net Operating Result after Allocations	126,557	123,854	2,703	2.1%		
Infrastructure and Operations Alliance Parking Business Development						
Expenditure - Cash	44,343	34,310	10,033	22.6%	\checkmark	Staff vacancy
Internal Recovery	(108,887)	(92,582)	(16,305)	(15.0%)	8	Reduced recovery within parking as result of staff vacancy.
Internal Allocation	64,543	58,271	6,272	9.7%		Mainly reduced recovery for timing expenses Council House ma
Net Operating Result after Allocations	(1)	(1)	0	0.0%		
Infrastructure and Operations Alliance Commercial Accounting						
Expenditure - Cash	147,576	128,794	18,782	12.7%		Staff vacancy
Internal Recovery	(220,185)	(195,779)	(24,406)	(11.1%)	8	Reduced recovery as result of staff vacancy and reduced international
Internal Allocation	72,608	66,985	5,623	7.7%	\checkmark	
Net Operating Result after Allocations	(1)	0	(1)	100.0%		

een aligned to the rates collection fees

eme due to Covid.

, \$65k higher staff occupancy has

ations.

staff \$31k, delay in awarding high

maintenance.

rnal allocations.

Detail	YTD Budget	YTD Actuals	YTD Variance	YTD Variance %		Comments on Material Variances - Year to Date
Infrastructure and Operations Alliance Off Street Parking						
Revenue - Cash	(7,934,662)	(10,224,900)	2,290,238	28.9%		Minimal revenue budgeted for July 2020, however easing of Cov favourable variance.
Expenditure - Cash	4,740,585	4,576,961	163,624	3.5%		Savings achieved security service, bank charges, coin collection
Expenditure - non Cash	495,184	402,014	93,170	18.8%		Variance mainly related to review of asset use/ownership by sub of new chart of accounts.
Internal Recovery Internal Allocation	(1,077,155) 6,893,717	(1,139,696) 6,660,804	62,541 232,913	5.8% 3.4%		Timesheet recovery to individual car parks. Reduced allocations from within parking due to lower than budg
Net Operating Result after Allocations	3,117,669	275,183	2,842,486	91.2%	-	
Infrastructure and Operations Alliance On Street Parking Revenue - Cash	(3,078,130)	(3,145,272)	67,142	2.2%		
Expenditure - Cash	1,707,843	1,634,788	73,055	4.3%		Lower than budgeted expenses in security service, agency staff
Expenditure - non Cash	118,101	51,462	66,639	56.4%		Variance mainly related to review of asset use/ownership by sub of new chart of accounts.
Internal Recovery Internal Allocation	(96,469) 501,551	30,999 228,752	(127,468) 272,799	(132.1%) 54.4%	×	The actual revenue within parking is greater than expenses and Reduced allocations from within parking due to lower than budg
Net Operating Result after Allocations	(847,104)	(1,199,271)	352,167	(41.6%)	-	
Infrastructure and Operations Alliance Parking Compliance						
Revenue - Cash Expenditure - Cash	(2,224,188) 1,685,179	(2,371,671) 1,676,181	147,483 8,998	6.6% 0.5%	S	Increased infringements numbers compared to budget.
Expenditure - non Cash	21,000	0	21,000	100.0%		Variance mainly related to PDAs depreciation budgeted in Parki allocated to Compliance. To be address
Internal Recovery Internal Allocation	68,604 449,405	229,289 466,200	(160,685) (16,795)	(234.2%) (3.7%)	× ×	The actual revenue is greater than expenses and allocations for
Net Operating Result after Allocations	0	(1)	1	0.0%	-	
Infrastructure and Operations Alliance Parking Technical Support						
Expenditure - Cash	366,623	325,726	40,897	11.2%		Timing variance mainly related to difference actual employee lease budgeted per month.
Expenditure - non Cash	665	32,703	(32,038)	(4,817.7%)	⊗	Variance mainly related to PDAs depreciation budgeted in Parki allocated to Compliance. To be addressed as part of review of a chart of accounts implementation.
Internal Recovery Internal Allocation	(495,030) 127,742	(501,339) 142,910	6,309 (15,168)	1.3% (11.9%)	✓✓✓	Variance related to fleet acquisition and management allocation
Net Operating Result after Allocations	0	0	0	0.0%	-	

Covid restrictions has resulted in a

ion, stores and materials and staff cost. sub services following the implementation

dgeted cash expenses.

aff and bank charges.

sub services following the implementation

nd allocations for the month. dgeted cash expenses.

rking Technical support and actuals

for the month.

leave costed from provision and pro rata

rking Technical support and actuals f assets use / ownership following new

on.

Details	Annual Budget	YTD Budget	YTD Actuals	YTD Variance	YTD Variance %		Comments on Material Variances - Year to Dat
CEO Alliance							
Capital Projects							
Website Phase Three	355,000	85,000	45,548	39,452	46.4%	\bigcirc	Project at development stage, timing variance in cons
Website Phase Two	50,000	38,267	29,253	9,014	23.6%		Project at closing stage, awaiting final invoices to be
Subtotal - Capital Projects	405,000	123,267	74,801	48,466	39.3%		
Operating Projects							
Council Elections and Lord Mayor Election	100,000	6,250	8,667	(2,417)	(38.7%)	\otimes	Budget to be moved from Governance
Customer Perception Survey	15,000	3,750	0	3,750	100.0%		
Marketing and Communications Review	20,000	0	0	0	0.0%		
Parking Business Review	80,000	0	46,433	(46,433)	0.0%		Timing variance, partial completion of major trade un Council for approval.
Review of Governance Function	38,000	0	0	0	0.0%		
Risk and Internal Audit Review	62,000	0	0	0	0.0%	ŏ	
Subtotal - Operating Projects	315,000	10,000	55,100	(45,100)	(451.0%)		
Total - CEO Alliance	720,000	133,267	129,901	3,366	2.5%		
Corporate Services Alliance							
Capital Projects							
CA Service Desk Replacement	360,000	0	0	0	0.0%		
Core System Consolidation	1,520,000	380,000	38,241	341,759	89.9%	\checkmark	Timing variance, focus on discovery phase, not cons
ICT Audiovisual Renewal 20 21	86,000	0	0	0	0.0%		
ICT Desktop Asset Renewal	165,221	0	0	0	0.0%		
ICT Network Asset Renewal	80,000	0	23,240	(23,240)	0.0%		Timing variance, expenditure occurred earlier than an
ICT UPS Asset Renewal 20 21	80,000	0	0	0	0.0%		
Initial Recognition of Assets	0	0	(4,608)	4,608	0.0%		
Project Portfolio Management System	80,000	0	0	0	0.0%		
Supply Chain Automation	77,977	3,874	3,874	0	0.0%		
Unified Comms Refresh & Replacement Telephone System	300,000	0	0	0	0.0%		
Subtotal - Capital Projects	2,749,198	383,874	60,747	323,127	84.2%		
Operating Projects							
Full review of the City Strategic Community Plan	28,000	7,000	0	7,000	100.0%		Timing variance, expenditure anticipated in the secor
PCI DSS Compliance	53,227	13,307	0	13,307	100.0%		the mid year review.
Rebound Strategy	4,834,900	50,000	0	50,000	100.0%		Proposal to transfer funds into COVID Rebound rese
Subtotal - Operating Projects	4,916,127	70,307	0	70,307	100.0%		
Total - Corporate Services Alliance	7,665,325	454,181	60,747	393,434	86.6%		
Community Development Alliance							
Capital Projects							
Aboriginal Artwork Comission	49,946	0	0	0	0.0%		
ACH Database and Portal Project	107,620	0	0	0	0.0%		

ate

onsultancy. pe processed.

undertaking and business plan, to be submitted to

onsultancy.

anticipated.

cond half of the financial year and will be adjusted at

serve.

Details	Annual Budget	YTD Budget	YTD Actuals	YTD Variance	YTD Variance %		Comments on Material Variances - Year to Dat
Art Acquisitions	60,000	15,000	1,745	13,255	88.4%		Timing variance.
Branding for Perth	150,000	135,233	120,466	14,767	10.9%		Project currently on hold pending CEO/Council advic capital component.
Camera Replacements Renewals in Carparks	368,000	96,000	0	96,000	100.0%		Timing variance.
CCTV Camera & Pole Reactive Renewals 2020 to 21	104,000	0	0	0	0.0%		
CCTV Camera Network New Camera Expansion 2021	395,000	0	147,399	(147,399)	0.0%		Timing variance.
CCTV Implementation Strategy	170,851	14,339	40,766	(26,427)	(184.3%)	8	Timing variance. CCTV cabinet installed in Moore St infrastructure installation.
Development of LMDRF online record keeping and applications	100,000	0	0	0	0.0%		
EP0 - SP Elevating Platform	19,000	0	15,490	(15,490)	0.0%	Ŏ	Timing variance. Works underway.
IT Equipment Renewal Supporting CCTV Infrastructure 20 to 21	111,000	24,000	0	24,000	100.0%		Timing variance. Meeting to be arranged with ICT to Citywatch.
Loudspeaker	21,369	0	9,590	(9,590)	0.0%		Server and desk microphones have been installed. F
Northbridge Piazza Infrastructure Upgrades	75,000	25,000	0	25,000	100.0%		Timing variance.
Plaques	6,372	0	9,654	(9,654)	0.0%		Carried forward project now completed. Budget was
UC - Crew Cab Ute	133,500	0	0	0	0.0%	ŏ	
UT - Utilities	44,500	0	0	0	0.0%	ŏ	
Subtotal - Capital Projects	1,916,158	309,572	345,110	(35,538)	(11.5%)	-	
Operating Projects Aboriginal Engagement and Advisory Groups	59,100	0	0	0	0.0%		
Access and Inclusion Program	31,500	7,875	4,030	3,845	48.8%		Favourable variance due to COVID-19 delays in com
Accreditation of Homeless Services	135,000	33,750	11,217	22,533	66.8%		The project has started and existing costs mostly related support service providers delivering services to perelated to timing of the budget.
Always On	1,150,000	287,500	375,805	(88,305)	(30.7%)	\otimes	Project on track. Variance related to budget timing d
Art Activations	270,000	0	44,865	(44,865)	0.0%		Expenditure is a timing variance. Expenditure relates
Arts and Cultural Grants	200,000	50,000	0	50,000	100.0%		No expenditure to date. However, awarding of grants
Arts Sponsorship	1,200,000	300,000	6,000	294,000	98.0%		Expenditure variance is timing related and will align i
Assertive Outreach	100,000	5,000	0	5,000	100.0%		Timing variance. Expenditure expected to commence
Audience and Segmentation Project	30,000	15,000	0	15,000	100.0%		Recommendations to be tabled with general manger
Autumn School Holidays	100,000	0	0	0	0.0%		
Banners	0	0	(305)	305	0.0%		
Branding for Perth	350,000	0	2,432	(2,432)	0.0%		Project currently on hold pending CEO/Council advic capital component.
Business Improvement Grants	270,000	67,500	0	67,500	100.0%		Report to be presented to Council in November for re
Busking	15,000	3,750	0	3,750	100.0%		Timing variance.

Attachment D (2)

Date

lvice. Full budget has both operational as well as

Street. Camera poles ordered and order raised for

to determine specifications for the new computers at

d. Final expenses anticipated in October.

as phased later in the year.

commencing with the planned initiatives.

relate to the provision of additional security services people experiencing homelessness. Variance is

difference.

tes to deposits placed for activations.

ants to commence in October.

gn in future periods.

nce in November

ger prior to implementation of project.

lvice. Full budget has both operational as well as

r recommended grants to be awarded.

Details	Annual Budget	YTD Budget	YTD Actuals	YTD Variance	YTD Variance %		Comments on Material Variances - Year to Da
Christmas and New Years	475,000	15,000	88,950	(73,950)	(493.0%)	8	Timing variance, budget anticipated to be utilised by
Christmas Concerts	300,000	0	0	0	0.0%		
Christmas Lights Trail	1,000,000	25,000	477,077	(452,077)	(1,808.3%)	8	Timing variance related to budget phasing. 50% pay
City Dressing	50,000	5,000	0	5,000	100.0%		Budget to be consolidated into the Banners project.
Collections Storage Project	50,000	12,500	1,981	10,519	84.2%		Timing variance. However, commitments have beer
Community Wellbeing Grants	145,000	36,250	13,000	23,250	64.1%		Expecting first round of grants to be presented to Co
Council Elections and Lord Mayor Election	40,000	40,000	38,616	1,384	3.5%		Project completed.
COVID19 Postponed Events and Projects	330,000	82,500	0	82,500	100.0%		Timing variance to align with budget in future period rescheduled due to Covid.
CPP Parking Fee changes	40,000	15,000	6,932	8,068	53.8%		Project requirements to date have been completed.
Economic Development Sponsorship	690,000	172,500	55,000	117,500	68.1%		Timing variance to align with budget in future period
Event Sponsorship	740,000	185,000	36,000	149,000	80.5%		Sponsorships on track. Expenditure variance is timin
Events and Activation Grants	180,000	45,000	0	45,000	100.0%		Expenditure variance is timing related and will align
Heritage Perth Weekend	60,000	0	170	(170)	0.0%		
Homeless Services Brochure	10,000	2,500	0	2,500	100.0%	\checkmark	Timing variance. Program to start in November.
Impact Evaluation and insights	100,000	10,000	11,017	(1,017)	(10.2%)	\otimes	Project on track.
InnerCity Councils	15,000	3,750	7,500	(3,750)	(100.0%)	\otimes	Project underway and on track. Variance related to
Local Heritage Survey	80,000	20,000	0	20,000	100.0%		Timing variance, work is underway and spend is pre
Lunar New Year	50,000	0	0	0	0.0%		
NAIDOC Week	10,000	0	0	0	0.0%		
New Years Eve	450,000	0	0	0	0.0%		
Precinct Development Grants	240,000	60,000	0	60,000	100.0%	\checkmark	Expenditure variance is timing related and will align
Public Health and Wellbeing Plan	20,000	5,000	0	5,000	100.0%	\checkmark	Project is being scoped and as a result has yet to in
Retail Extension	200,000	50,000	10,566	39,434	78.9%		Spring in the city completed, final invoices expected Remaining funds expected to be partially utilised in a
Rough Sleeper Count	10,000	0	0	0	0.0%		
Safe City Patrols	1,200,000	300,000	0	300,000	100.0%		Program commenced and expected to receive first i
Safe Night Spaces	29,000	0	0	0	0.0%		
Skyworks	2,157,700	26,925	96,496	(69,571)	(258.4%)	8	Preparation continues for event. Awaiting confirmati levels. Report will be provided to Council in Novemb
Small Business Grants	350,000	87,500	17,550	69,950	79.9%		Expenditure variance is timing related and will align
Spring School Holidays	70,000	60,000	96,526	(36,526)	(60.9%)	8	Project expenditure has been committed and varian pending revenue contribution. Project on track.
Think Perth	165,000	0	675	(675)	0.0%		Pending project in discussions and requirements sc

Attachment D (2)

Date

by December.

payment for contractors for Christmas Lights.

ect.

een raised in October for 50% of the budget.

Council in December.

ods. This is a result of events needing to be

ed. Awaiting further requests for other requirements.

ods.

ming related and will align in future periods.

gn in future periods.

to timing of the budget.

predicted in November/December.

gn in future periods. incur expenditure.

ted in October to the estimated value of \$100k. in January and April/May.

st invoice in October.

nation from State Government on COVID restriction ember for decision to continue with event.

gn in future periods.

ance relates to timing of budget expenditure and

scoping.

Details	Annual Budget	YTD Budget	YTD Actuals	YTD Variance	YTD Variance %		Comments on Material Variances - Year to Date
Treaty Danjoo	12,000	0	1,788	(1,788)	0.0%		Timing variance.
Tuesday Morning Show	34,900	8,725	2,643	6,082	69.7%		Favourable variance due to COVID-19 restrictions res capacity.
Twilights Hawkers Market Wellington Square Enhancement	100,000 50,000	12,500 0	211 0	12,289 0	98.3% 0.0%		Timing variance, markets not commencing until Nover
Winter Festival	415,000	(30,000)	(25,633)	(4,367)	(14.6%)	\bigotimes	Ticket sales city carnival school holiday event. Expend However, project preparation expenditure has taken p
Subtotal - Operating Projects	13,779,200	2,021,025	1,381,109	639,916	31.7%	-	
Total - Community Development Alliance	15,695,358	2,330,597	1,726,219	604,378	25.9%	-	
Planning and Economic Development Alliance							
Capital Projects Bus Shelter Program	289,000	0	23,293	(23,293)	0.0%		
East Perth Foreshore PSP and Lighting Upgrade Works	1,300,000	30,000	0	30,000	100.0%		Environmental approval is being assessed. Once approver for construction. Expected handover December.
Kerbside review implementation	1,350	1,350	3,004	(1,654)	(122.5%)	\otimes	
Landscaping and Hostile Vehicle Incursion Prevention	488,800	488,800	0	488,800	100.0%		Timing variance. Design completed and planning appl
Minor Urban Interventions	150,000	0	370	(370)	0.0%		
Mount Street East Concept	120,000	0	0	0	0.0%		
Pedestrian Crossings Improvement 20 to 21	200,000	45,000	0	45,000	100.0%		Timing variance. Works are undertaken on an ad hoc
Projects from Lighting Masterplan	52,525	42,577	42,577	0	0.0%		Timing variance.
Retail Core Refresh	730,000	200,800	0	200,800	100.0%		Expenditure expected to begin in October.
Roads (Crawley Nedlands) Various	62,000	0	0	0	0.0%		
Smart Bus Stops Real Time Information	68,000	48,356	0	48,356	100.0%		Project scoping still underway. Expecting tenders to b
Smart Cities - Data Hub Phase 2 Ops	125,000	18,000	7,735	10,265	57.0%		Timing variance. Project scoping still underway. Expe
Smart Cities Carbon Neutral Council Pier Street Solar	224,000	203,840	0	203,840	100.0%		Project scoping still underway. Expecting tenders to b
Smart Water and Electricity Meters	61,000	0	0	0	0.0%		Project scoping still underway. Expecting tenders to b
Spring Street pedestrian crossing	400	400	0	400	100.0%		
Street Furniture Replacement Program	50,000	15,000	0	15,000	100.0%		Timing variance as furniture replacement is ad hoc in
Two way Hay Street Bennett St to Victoria Ave (merge 12082)	15,000	0	0	0	0.0%		
Two Way Streets West End	350,000	5,000	0	5,000	100.0%		Project on hold until new calendar year as staff resour
Urban Forest Plan - Infill tree planting	200,000	65,000	0	65,000	100.0%		Timing variance. Tree planting to take place in spring.
Winthrop Avenue and Thomas Street Shared Path	0	0	10,397	(10,397)	0.0%		Expenditure transferred in October to project 12082 w
Winthrop Avenue/Thomas Street Shared Path	1,118,001	0	2,102	(2,102)	0.0%		
Subtotal - Capital Projects	5,605,076	1,164,123	89,478	1,074,645	92.3%	-	
Operating Projects							
Bicycle Planning Services	5,000	1,250	0	1,250	100.0%		Project still on track however no spending requirement repair stand maintenance services but yet to be invoid
Citiplace Redevelopment	50,000	12,500	0	12,500	100.0%		Project has been put on hold pending further review a
City Central Vision Plan	50,000	12,500	0	12,500	100.0%	\checkmark	High level brief currently being prepared. No expendit
City Planning Scheme No. 3	252,000	63,000	9,580	53,420	84.8%		Timing variance. Project has commenced but has bee availability.

Attachment D (2)

ate

resulting in delays in events and reduced client

vember 2020.

enditure budget phased to end of financial year. n place.

pproval has been received, project will be handed er.

pprovals underway.

oc and as required basis.

b be issued in September/October.

pecting tenders to be issued in September/October.

o be issued in September/October. o be issued in September/October.

in nature.

ources are prioritised to other projects. ng.

2 with the same scope.

nents year to date. Commitment raised for bike voiced.

w and consideration.

diture to date and will be on an 'as needs' basis.

been delayed due to reprioritisation and resourcing

Details	Annual Budget	YTD Budget	YTD Actuals	YTD Variance	YTD Variance %		Comments on Material Variances - Year to Dat
City Planning Strategy	45,000	11,250	13,210	(1,960)	(17.4%)	8	Timing variance. Update to strategy will be made bas informed in January next year as to further progression
City Switch	75,000	18,750	0	18,750	100.0%		Timing variance. Project expenditure is an annual co equally but is expensed in one payment as a contribution
Cladding audit of class 5- 8 buildings	15,150	3,788	0	3,788	100.0%		Awaiting further guidance from Building Commission
Claisebrook Neighbourhood Place Plan	20,000	5,000	0	5,000	100.0%		First plans to be completed by December and will be
Community Infrastructure Plan	30,000	7,500	0	7,500	100.0%	$\overline{\mathbf{O}}$	Timing Variance. Further scoping underway.
Co-ordination of City Infrastructure Works	5,000	1,250	0	1,250	100.0%		Meetings held on a quarterly basis. No expenditure re
CPS 2 Amendment 42 (Colin & Hay, West Perth)	5,000	1,250	0	1,250	100.0%		Council approval has been received and is now lodge
CPS 2 Amendment 43 (Thomas & Wellington, West Perth)	5,000	1,250	0	1,250	100.0%		Recommendation is being presented to Council in No
CPS 2 Amendment No. 41 - Northbridge Special Entert Precinct	5,000	1,250	0	1,250	100.0%		Consultation commenced at the end of October and
CPS2 Amendment 44 (Cnr Elder and Wellington Street, Central	5,000	1,250	0	1,250	100.0%	$\overline{\mathbf{O}}$	Recommendation is being presented to Council in No
CPS2 Amendment 46 and LPS26 Amendment 4	5,000	0	0	0	0.0%		Referred to Environmental Protection Authority.
CPS2 City Design Policy incl Environmentally Sustain Design	5,000	1,250	0	1,250	100.0%		Project scope currently being reviewed.
CPS2 Development Works Exemption Planning Policy	5,000	1,250	0	1,250	100.0%	$\overline{\mathbf{O}}$	Project may not progress due to State Government r
International Relations	75,000	18,750	0	18,750	100.0%	$\overline{\mathbf{O}}$	Travel restrictions have reduced spending requireme
Local Planning Scheme 26 Amendment 3	0	0	340	(340)	0.0%		
Noise Attenuation Planning Policy	5,000	1,250	0	1,250	100.0%	$\overline{\mathbf{O}}$	Project is in progress and is linked to finalisation of A
Parking Trial	9,000	2,250	0	2,250	100.0%	$\overline{\mathbf{O}}$	No requirement for expenditure to date.
Place Analytics	40,000	10,000	17,728	(7,728)	(77.3%)	8	Timing variance.
Proactive Planning Initiatives	100,000	25,000	0	25,000	100.0%		Briefing paper with project proposals prepared and s
Projects from Lighting Masterplan	0	0	260	(260)	0.0%		
QE2 and UWA Structure Plan	100,000	25,000	4,000	21,000	84.0%	$\overline{\bigcirc}$	Timing variance. Review has begun.
Retail Core Redevelopment Projects	100,000	25,000	0	25,000	100.0%	$\overline{\bigcirc}$	Tender for Forrest Place and walkway advertised.
Riverfront Masterplan	100,000	25,000	13,894	11,106	44.4%		Timing variance. Public consultation contractor enga further invoices from contractors.
Road Network Design and Review	40,000	10,000	11,020	(1,020)	(10.2%)	8	Project is utilised on a reactive schedule as and whe audit and Murray/Elder Street audit have been comp
Smart Cities - Data Hub Phase 2 Ops	0	0	5,000	(5,000)	0.0%		
WACA Redevelopment Project	244,000	61,000	0	61,000	100.0%		Timing variance. Study for development completed a Report to Council is anticipated in December
William Street Redefinition	250,000	62,500	0	62,500	100.0%		Project awaiting independent review by Department
Workshops	150,000	37,500	400	37,100	98.9%		Current Covid climate has resulted in only scoping of present.
Subtotal - Operating Projects	1,795,150	447,538	75,432	372,106	83.1%	-	
Total - Planning and Economic Development Alliance	7,400,226	1,611,661	164,910	1,446,751	89.8%	-	
Infrastructure and Operations Alliance							
Capital Projects							
Better Bins Program	54,000	50,790	0	50,790	100.0%		Timing variance, project yet to be scheduled.
Body worn cameras	38,486	38,486	38,486	0	0.0%		Project complete.
Building - 18 Stirling Street Roof Repairs	46,000	0	0	0	0.0%	ŏ	
Building - Council House Review and Depot Works	2,437,000	522,873	0	522,873	100.0%		Project scope pending executive decision, potential of
v 1	, , ,	, -		,			

Attachment D (2)

Date

- based on feedback from DPLH. Council will then be ssion.
- contribution to City of Sydney. Budget phased ribution.
- ion as to scope of audit requirements.
- be followed by community consultation.
- e requirements to date.
- dged with State Government for approval.
- November.
- nd will be completed prior to Christmas.
- November.

nt regulation changes. ments.

- f Amendment 41.
- I submitted to CEO.

ngaged as well as Elder group. Currently awaiting

/hen requirements arise. Mounts Bay Rd Watershed mpleted.

and awaiting allocation of invoice to account.

ent of Transport before progressing. g of workshops with no expenditure required at

al deferral flagged to 21/22.

Details	Annual Budget	YTD Budget	YTD Actuals	YTD Variance	YTD Variance %		Comments on Material Variances - Year to Date
Building - Electrical Renewals - Library	30,000	7,500	0	7,500	100.0%		Project scope under review.
Building - Emergency Lighting Replacement 20 21	315,000	78,750	0	78,750	100.0%	\checkmark	Project scope under review.
Building - Emergency Works	150,000	0	0	0	0.0%		
Building - External Lighting Upgrade - Town Hall	250,000	62,500	0	62,500	100.0%	\checkmark	Project delayed due to change of project manager.
Building - External Rectification Works 20 21	175,000	43,676	0	43,676	100.0%	\checkmark	Timing variance, works to commence in late Novembe
Building - External Rectifications - Town Hall	257,000	0	0	0	0.0%		
Building - Fixtures & Fittings Renewals - PTH Auditorium Cha	75,000	18,750	0	18,750	100.0%		Scope to be confirmed.
Building - Fixtures & Fittings Upgrades 20 21	80,000	20,000	0	20,000	100.0%		Potential cancellation.
Building - Floor Covering Replacement 20 21	320,000	80,001	0	80,001	100.0%	\checkmark	Timing variance, works yet to be scheduled.
Building - Library Boiler	130,000	130,000	107,848	22,152	17.0%		Project completed, estimated saving \$20k.
Building - Public Toilet Utility Bins	170,000	42,500	0	42,500	100.0%		Project delayed due to change of project manager.
Building - Rectification Works - Concert Hall	3,741,830	164,163	25,050	139,113	84.7%		Project stalled pending further investigation of Perth C
Building - Rectification Works - Library	12,000	3,000	0	3,000	100.0%		Project delayed due to change of project manager.
Building - Regal Place Car Park CP41 - Gutter Replacement &	67,881	3,670	13,431	(9,761)	(266.0%)	\otimes	
Building - Renewal - Community Facility Renewal Work	899,550	22,458	36,934	(14,476)	(64.5%)	\otimes	Rest centre painting work completed. Work currently u
Building - Roe Street Car Park CP08 - Repair Cracks in Slab	36,300	2,500	4,350	(1,850)	(74.0%)	8	
Building - Roof Access Upgrades	184,000	45,086	0	45,086	100.0%		Project delayed due to change of project manager.
Building - Stirling St Offices - Roof Replacement	7,101	7,101	7,101	0	0.0%		
Building - Subsidence Renewal - PCEC Carpark	600,000	166,666	0	166,666	100.0%		Project delayed due to indication of further funding req
Building - Surveillance Replacements - Carparks	500,000	125,000	0	125,000	100.0%		Project to be consolidated and delivered with surveillar
Building - Surveillance Upgrades	403,000	100,415	0	100,415	100.0%		Timing variance, project in tender review stage.
Building - Waterproofing Rectification Works - Council House	210,000	50,230	0	50,230	100.0%		Timing variance, works yet to be scheduled.
Christmas Decorations	1,339,679	1,339,679	189,142	1,150,537	85.9%		Awaiting invoices \$664k outstanding committed orders \$100k to be confirmed in January.
Civil Structure - Bridge Replacement - John Oldham	300,000	0	0	0	0.0%		
Civil Structure - Bridge Replacement - Queens Gardens	40,000	9,999	0	9,999	100.0%		Design and construction proposed to be delivered in cu forward from 21/22 FY.
Container Deposit Scheme	1,169,750	150,022	230,046	(80,024)	(53.3%)	\otimes	Timing variance, Project Delay due to Covid and resou September to October.
Drainage - Bennett St - Terrace Rd to Royal St - Relining	9,477	0	0	0	0.0%		
East End Revitalisation	12,484,066	4,027,167	1,747,443	2,279,724	56.6%		Timing variance, road resurfacing works on Hay st stag
GM3 - SP3 Gang Mower	65,000	0	0	0	0.0%		
Hay st Mall Feature Lighting	300,000	0	0	0	0.0%		Project scheduled to commence November.
Heirisson Island Tree Planting and Irrigation	24,000	24,000	18,015	5,985	24.9%	\checkmark	Completed
Initial Recognition of Assets	0	0	30,632	(30,632)	0.0%		Initial recognition of assets which never form part of the
LD - Loader 4WD Class 20WL	224,000	0	0	0	0.0%		
Lime Street Upgrade	48,000	12,000	1,878	10,122	84.4%		
LS - 6 - 8 Cyl Sedan	110,000	0	0	0	0.0%		
LT0 - 2-3 Tonne Trucks	120,000	0	0	0	0.0%		
Mclean Laneway Signage	35,526	35,526	36,352	(826)	(2.3%)	\otimes	Project completed.
Milligan Street – NB and SB – Hay St to St Georges Tce	120,000	0	0	0	0.0%		
Minor Urban Interventions	0	0	1,800	(1,800)	0.0%		
Moore Street Pavement Works	120,000	0	0	0	0.0%		
MP - Minor Plant	28,000	0	0	0	0.0%		
Parking equipment	4,900	4,900	0	4,900	100.0%		Timing variance.
Parking Meters	0	0	3,125	(3,125)	0.0%		

Attachment D (2)

Date

ember.

rth Concert Hall management arrangement.

ntly underway for roof issue at child care centre.

g requirements, awaiting final QS report. eillance services.

rders, to be fulfilled November. Estimated saving

l in current year, additional \$92k to be brought

resourcing issues, commissioning expected between

t stage 1 completed.

of the budget.

Details	Annual Budget	YTD Budget	YTD Actuals	YTD Variance	YTD Variance %		Comments on Material Variances - Year to Dat
Parks and Landscapes - Inundation Rectification Works - Supr	90,000	5,000	0	5,000	100.0%		
Parks and Landscapes - Irrigation Renewal Program	637,000	20,851	0	20,851	100.0%	\checkmark	\$85k identified as potential return of funds.
Parks and Landscapes - Outdoor Furniture and Sign Assets Ren	35,000	8,751	1,638	7,113	81.3%	\checkmark	
Path and Kerb Renewal 20 21	492,000	93,810	1,858	91,952	98.0%	\checkmark	Timing variance, major works scheduled November t
Path and Kerb Upgrade 20 21	285,000	71,250	20,968	50,282	70.6%		Timing variance, major works scheduled November t
PV1 - Medium Panel Vans	44,500	0	0	0	0.0%		
PV2 - Large Panel Van	225,000	0	0	0	0.0%		
RM2 - Large Rotary Mowers	206,000	0	0	0	0.0%		
Road Renewals - Delhi St - Eastern Leg	96,758	14,185	0	14,185	100.0%		Expected start December.
Road Renewals - James St Road Seal - Victoria Ave to Irwin S	9,727	1,556	0	1,556	100.0%		
Road Renewals - James St Road Seal - William St to Cul de Sa	59,727	9,556	0	9,556	100.0%		Stakeholder engagement completed and permits have
Road Renewals - Reactive Road Renewals	3,891	827	0	827	100.0%		
Road Renewals - Wellington to Arthur	129,182	14,488	0	14,488	100.0%		Project scheduled to commence December.
Roads - Adelaide Tce WB - Hill to Victoria Avenue	10,065	0	6,836	(6,836)	0.0%	Ō	-
Roads - Adelaide Tce WB - Riverside Drive to Bennett Street	49,432	0	0	0	0.0%	Ŏ	
Roads - MRRG - Havelock St NB & SB - Wellington to Murray	159,704	22,588	0	22,588	100.0%		Project start date postponed to accommodate kerbin
Roads - MRRG - Aberdeen St EB & WB - Museum to Beaufort St	149,238	3,000	66,344	(63,344)	(2,111.5%)		Road reseal and Traffic loops completed ahead of so
Roads - MRRG - Adelaide Tce EB - Plain to De Vlamingh	155,408	22,051	0	22,051	100.0%		Project scheduled to commence December.
Roads - MRRG - Hampden Rd (SB)-Monash Ave to Gordon St	168,969	4,535	4,535	0	0.0%	Ō	,
Roads - MRRG - Milligan St NB & SB - Wellington to St George	134,368	19,421	0	19,421	100.0%		Project scheduled to commence November.
Roads - MRRG - Mount St EB & WB - St Georges to Spring	138,776	22,597	0	22,597	100.0%	Ø	Waiting approval from MRWA
Roads - MRRG - Newcastle St (WB)-Lord to Stirling St	13,258	0	0	0	0.0%		······································
Roads - MRRG - St Georges Tce WB - Victoria to Barrack	286,368	38,421	0	38,421	100.0%	$\overline{\mathbf{O}}$	Waiting obstruction permit approval
Roads - MRRG - St Georges Tce WB Road Seal - William to King	192,744	26,718	0	26,718	100.0%	N	Waiting for MRWA approval. Commencement date p
Roads - MRRG - William St NB & SB - St Georges to Esplanade	145,394	20,798	0	20,798	100.0%		Site availability sent to MRWA for approval.
Roads - RTR - Fairway - Clark St to Myers St	200,000	26,750	0	26,750	100.0%		Resurfacing work expected to commence November
Roads - RTR - Myers St - Broadway to Parkway	255,000	33,625	2,202	31,423	93.5%	Ĭ	Resurfacing work expected to commence November
Roe Street Upgrade Fitzgerald to Beaufort St	0	0	144,990	(144,990)	0.0%		Preliminary works commenced, project pending sign
RS1 - Pavement Sweepers	474,000	0	0	0	0.0%	ŏ	remninary works commenced, project pending sign
RT1 - Rubbish Truck <12 t GUM	1,030,000	0	0	0	0.0%	ŏ	
Stormwater Drainage Renewals 2020 to 21	864,000	216,000	26,216	189,784	87.9%		Estimated surplus of \$69k, potential transfer \$128K t
Stormwater Drainage Upgrades 2020 to 21	379,765	210,000 50,000		50,000	100.0%		Proposed budget transfer of \$128k from 10511-Storr
Stormwater Dramage Opgrades 2020 to 21 Street Furniture - Bollard Replacement - Hay and Murray St M	952,134	736	0 123,312		(16,654.3%)		Timing variance, invoices received earlier than antici
Street Furniture - Drinking Fountain Replacements	50,000	12,500		(122,576) 12,500	(10,034.3%)	8	Timing variance, involces received earlier than antici
Street Furniture - Litter Bin Replacements	270,000	67,500	0		100.0%		Timing variance, currently in procurement stage, even
•			0	67,500 (5,625)			Timing variance, currently in procurement stage, exp
Street Lighting - Adelaide Terrace Lighting Upgrade	808,000	0	5,635	(5,635)	0.0%		Tender under review
Street Lighting - East Perth Motion 2 - Design & Implementat	503,773	121,004	124,113	(3,109)	(2.6%)	8	Tender under review
Street Lighting - LED Upgrades	250,000	62,500	0	62,500	100.0%		Tender under review
Street Lighting - Lighting Improving Coverage (LIC)	18,876	4,927	4,927	0	0.0%		To do a sector de la constructione
Street Lighting - Renewals	831,000	207,750	13,550	194,200	93.5%		Tender under review
Street Lighting - Renewals - Electrical Network Risk mitigat	309,261	62,499	0	62,499	100.0%		Tender under review
Street Lighting - Replacing End of Useful life Lighting (REU	21,039	7,700	8,088	(388)	(5.0%)	\otimes	Tender under review
Tram Shelter Rectification Works 20 21	40,000	9,999	0	9,999	100.0%		
TU - Tray Top Ute	504,000	0	0	0	0.0%		
Two Way Hill Street (St Georges Tce - Wittnoom St)	493,865	0	0	0	0.0%		
UC - Crew Cab Ute	267,000	0	0	0	0.0%		

Attachment D (2)

Date

er to March. er to March.

have been issued.

bing works, expected to start November. f schedule.

te postponed to November.

ber. ber. igned funding agreement.

3K to "10512 – Stormwater Upgrades". tormwater Renewals ticipated.

expected delivery in February.

Details	• Annual Budget	YTD Budget	YTD Actuals	YTD Variance	YTD Variance %		Comments on Material Variances - Year to Dat
Wellington Square Enhancement Wellington Street Stage 2B	12,191,162 250,000	3,845,744 0	3,996,210 0	(150,466) 0	(3.9%) 0.0%	8	Timing variance, \$136k identified as additional funds Grant application in progress.
Subtotal - Capital Projects	52,611,930	12,539,045	7,043,055	5,495,990	43.8%		
Non Operating Income							
Initial Recognition of Assets	0	0	(26,024)	26,024	0.0%		Initial recognition of assets which never form part of
Roads - MRRG - Havelock St NB & SB - Wellington to Murray	(70,925)	0	0	0	0.0%		
Roads - MRRG - Aberdeen St EB & WB - Museum to Beaufort St	(66,278)	0	0	0	0.0%		
Roads - MRRG - Adelaide Tce EB - Plain to De Vlamingh	(69,017)	0	0	0	0.0%		
Roads - MRRG - Milligan St NB & SB - Wellington to St George	(59,675)	0	0	0	0.0%		
Roads - MRRG - Mount St EB & WB - St Georges to Spring	(61,631)	0	0	0	0.0%		
Roads - MRRG - St Georges Tce WB - Victoria to Barrack	(127,175)	0	0	0	0.0%		
Roads - MRRG - St Georges Tce WB Road Seal - William to King	(85,599)	0	0	0	0.0%		
Roads - MRRG - William St NB & SB - St Georges to Esplanade	(64,566)	0	0	0	0.0%		
Roads - RTR - Fairway - Clark St to Myers St	(200,000)	0	0	0	0.0%		
Roads - RTR - Myers St - Broadway to Parkway	(255,000)	0	0	0	0.0%		
Wellington Square Enhancement	(4,378,494)	0	0	0	0.0%		
Subtotal - Non Operating Income	(5,438,360)	0	(26,024)	26,024	0.0%		
Operating Projects							
Better Bins Program	37,673	9,422	0	9,422	100.0%	\checkmark	Timing variance, project yet to commence. Awaiting
Building - Council House Review and Depot Works	99,999	16,667	14,663	2,004	12.0%	\checkmark	Timing variance, briefing Summary has been submit
Christmas and New Years	0	0	43,639	(43,639)	0.0%		Depreciation expenses charged to incorrect account
Christmas Decorations	1,359,000	112,088	38,919	73,169	65.3%		Major works to commence in November.
Clearing Maintenance Backlog	474,999	79,167	0	79,167	100.0%	\checkmark	Timing variance, work not commenced due to staff r
Condition Assessment and Reporting	165,000	31,250	0	31,250	100.0%	\checkmark	Timing variance, quotation expected in late Novemb
East End Revitalisation	130,000	21,666	3,497	18,169	83.9%	\checkmark	Estimated completion November.
Events	9,300	2,325	0	2,325	100.0%	\checkmark	
Lift and Relay	170,001	28,333	0	28,333	100.0%	\checkmark	Timing variance, work not commenced due to staff r
Natural Area Management	59,000	14,750	0	14,750	100.0%	\checkmark	Timing variance, project yet to commence. Awaiting
On Street Signage	20,000	5,000	5,195	(195)	(3.9%)	\otimes	
Parking Operations outside COP	0	0	(12,610)	12,610	0.0%		Three month contract with Town of Victoria Park sig
Rubbish Collection	99,999	8,333	0	8,333	100.0%	\checkmark	
Urban Forest Plan	180,000	30,000	0	30,000	100.0%	\checkmark	Timing variance, project yet to commence. Awaiting
Varnishing and Painting	70,000	17,500	0	17,500	100.0%		Timing variance, Internal staff to commence inspecti
Waste Management Strategy and Plan	20,000	5,000	0	5,000	100.0%		Timing variance, project yet to commence. Awaiting
Wellington Square Enhancement	0	0	3,470	(3,470)	0.0%		
Subtotal - Operating Projects	2,894,971	381,501	96,773	284,728	74.6%		
Total - Infrastructure and Operations Alliance	50,068,541	12,920,546	7,113,804	5,806,742	44.9%		

Attachment D (2)

Date

nds required for increased signage and CCTV.

of the budget.

ng project manager advice. mitted. unt.

ff resourcing. mber.

ff resourcing. ng project manager advice.

signed after budget adoption.

ng project manager advice. ection. ng project manager advice.

	•
Responsible Officer	Michael Kent, Project Director Strategic Finance (CFO)
Voting Requirement	Simple Majority
Attachments	Attachment 14.2A - Schedule of Accounts Paid (Sep 20)

14.2 Schedule of Accounts Paid – September 2020

Purpose

The purpose of this report is to note details of payments made under delegated authority for the month of September 2020.

Recommendation

That Council:

- 1. <u>RECEIVES</u> the Schedule of Accounts Paid under Delegated Authority 1.2.10, for the period ended 30 September 2020, (Attachment 14.2A)
- 2. <u>RECORDS</u> in the Ordinary Council Meeting minutes the summary of accounts paid being:

Total Accounts Paid					
Municipal Fund	\$40,579,249.47				
Trust Fund	\$0				
Total - All Funds	\$40,579,249.47				

Background

- 1. Delegated Authority 1.2.10 has been granted to the Chief Executive Officer to make payments from the Municipal and Trust Funds.
- 2. This authority has then been on-delegated to the General Manager Corporate Services and Project Director Strategic Finance (CFO).
- 3. In accordance with Regulation 13.2 and 13.3 of the Local Government (Financial Management) Regulations 1996, where this power has been delegated, a list of payments for each month is to be compiled and presented to Council.
- 4. Due to the voluminous nature of the list of accounts paid (frequently 300 + pages), and the manner in which this attachment dominates the Council Agenda Papers, the listing of payments with full disclosure of all required information, is presented in electronic format for Council perusal.
- 5. This summary report then facilitates the acknowledgement of the listing having been received.

Discussion

6. The Schedule of Accounts Paid (Attachment 14.2A) contains the following payments made under Delegated Authority 1.2.10 - Payments from the Municipal and Trust Fund:

Schedule of Accounts Paid - Sept	ember 2020	
Municipal Fund		
EFT & Cheque Payments	Direct Creditor Payments	35,323,404.74
Sub Total - EFT & Cheques		\$35,323,404.74
Direct Debits	Bank Charges	95,532.08
Sub Total - Direct Debits		\$95,532.08
Payroll	PPE 4/9/2020	1,647,699.34
	PPE 18/9/2020	1,616,393.33
	PPE 30/9/2020	1,884,259.01
Sub Total - Payroll		\$5,148,351.68
Corporate Cards	August 2020	11,960.97
	Note: September 2020 statement is paid in October and will be reported in that month	
Sub Total - Cards		\$11,960.97

New Investments	(Not Rollover Investments)	0
Sub Total Investments		\$0
Total - Municipal Fund		\$40,579,249.47
Trust Fund		
Trust EFT & Cheques		0
Total - Trust Funds		\$0

- 7. The Grand Total of the Schedule of Accounts Paid for the month is \$40,579,249.47.
- 8. This report and the detailed schedule made available on the Council Hub are presented for Council's information.

Stakeholder Engagement

9. As the contents of this report focus on the organisation's recent past financial performance, no external consultation is relevant to the preparation of this report.

Decision Implications

10. Council's acknowledgement of receiving the Schedule of Accounts Paid will meet its statutory obligation under Local Government (Financial Management) Regulation 13 (1).

Strategic	Strategic					
Strategic Community Plan Aspiration:	Performance A city led by a Council and supported by an administration that is committed to sound strategy and governance, excellence in customer service and effective and sincere engagement with all stakeholders.					
Strategic Community Plan Objective:	Objective 5.5 A financial business model underpinned by a culture of cost management, best value and strategic financial analysis that is subject to ongoing oversight, transparency and accountability.					

Strategic, Legal and Policy Implications

Issue Specific Strategies and Plans:	Not applicable
Legal and Policy	
Legislation:	 Section 6.10 of the Local Government Act 1995 Regulation 13 (1) of the Local Government (Financial Management) Regulations 1996 This section of the Act and the related Financial Management Regulation prescribe the requirement to prepare a list of all payments made for each month and to present them to Council. That Schedule of Accounts Paid (the 'list') should contain, for each payment: Payee Name. Amount of the Payment. Date of the Payment. Sufficient information to identify the transaction.
Legal advice:	Not Applicable
Policy	Not Applicable

Financial Implications

There are no direct financial implications of receiving this report as it reflects a historical accounting of financial transactions that were provided for in the adopted budget (as amended).

Relevant Documents

Not Applicable.

Further information

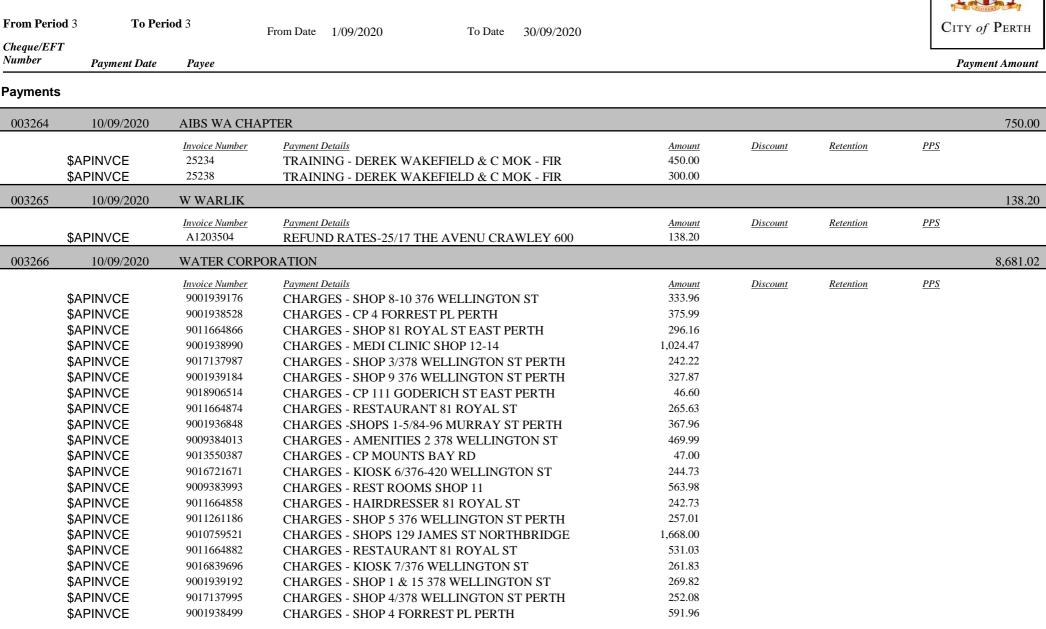
Not Applicable.

Creditors Warrant Listing City of Perth for the month of September 2020

Funding Summary

FUND	Fund Description				Creditors Warrant	Payroll E.F.T.	Total Payments
М	Municipal				35,335,365.71	5,148,351.68	40,483,717.39
Μ	Municipal	Bank Charges			95,532.08		95,532.08
			TOTAL		35,430,897.79	5,148,351.68	40,579,249.47
Т	Trust Fund				0.00		0.00
		GRAND	TOTAL				40,579,249.47
CREDITORS WARRANT LISTING PAYMENT DATE FROM PAYMENT DATE TO				1/09/2020 30/09/2020			

MUNICIPAL FUND





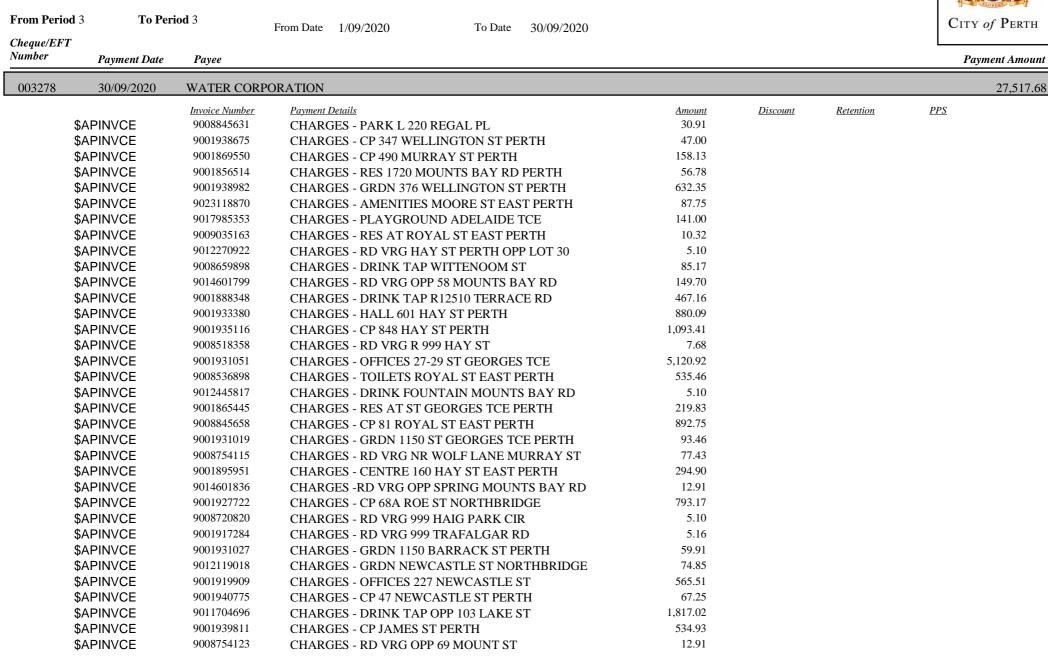
MUNICIPAL FUND

From Period Cheque/EFT	13 To Per	iod 3	From Date 1/09/2020	To Date 30/	/09/2020					TY of PERTH
Number	Payment Date	Payee								Payment Amount
003271	17/09/2020	ANNABEL LEY	ľ							120.00
	\$APINVCE	<u>Invoice Number</u> 100920	<u>Payment Details</u> CANCELLATION OF II	NFRINGEMENT 100157	780	<u>Amount</u> 120.00	<u>Discount</u>	<u>Retention</u>	<u>PPS</u>	
003272	17/09/2020	MARIE-CLAIR	E ASHA							200.00
	\$APINVCE	<u>Invoice Number</u> 100133825	<u>Payment Details</u> CANCELLATION OF II	NFRINGEMENT 100133	825	<u>Amount</u> 200.00	<u>Discount</u>	<u>Retention</u>	<u>PPS</u>	
003273	17/09/2020	WATER CORPO	ORATION							469.99
	\$APINVCE	<u>Invoice Number</u> 9009384048	<u>Payment Details</u> INFANT HEALTH CAR	RE CENTRE		<u>Amount</u> 469.99	<u>Discount</u>	<u>Retention</u>	<u>PPS</u>	
003274	24/09/2020		ER OF STATE REVENUE							16,684,929.81
	\$APCREDT \$APINVCE	<u>Invoice Number</u> 2094185 497672	<u>Payment Details</u> PARKING LEVY ASSE PARKING BAY LICEN	SSMENT REFUND 2019 SE - 2020/21		(7,6 <u>10.09)</u> 11,838,316.00	<u>Discount</u>	<u>Retention</u>	<u>PPS</u>	
:	\$APCREDT \$APINVCE \$APCREDT	497672 2094185 497672	PARKING LEVY ASSE PARKING BAY LICEN PARKING LEVY ASSE		9/2020	(10,337.56) 5,707,716.60 (843,155.14)				
003275	24/09/2020	DHRUMIT PAT	TEL							60.00
	\$APINVCE	<u>Invoice Number</u> 100020207	<u>Payment Details</u> RFD DUE TO CANCEL	LATION OF INFRINGE	MENT	<u>Amount</u> 60.00	<u>Discount</u>	<u>Retention</u>	<u>PPS</u>	
003276	24/09/2020	O'BRIEN HARF	ROP ACCESS PTY LTD							396.00
	\$APINVCE	<u>Invoice Number</u> 10740439	<u>Payment Details</u> DDA UPGRADES AT T	THE BUS STOPS		<u>Amount</u> 396.00	<u>Discount</u>	<u>Retention</u>	<u>PPS</u>	
003277	24/09/2020	WATER CORPO	ORATION							407.83
:	\$APINVCE	<u>Invoice Number</u> 9012387186	<u>Payment Details</u> CHARGES - METERED	O FIRE HYDRANT STAN	NDPIPE	<u>Amount</u> 407.83	<u>Discount</u>	<u>Retention</u>	<u>PPS</u>	



Payment Details by Invoice

MUNICIPAL FUND

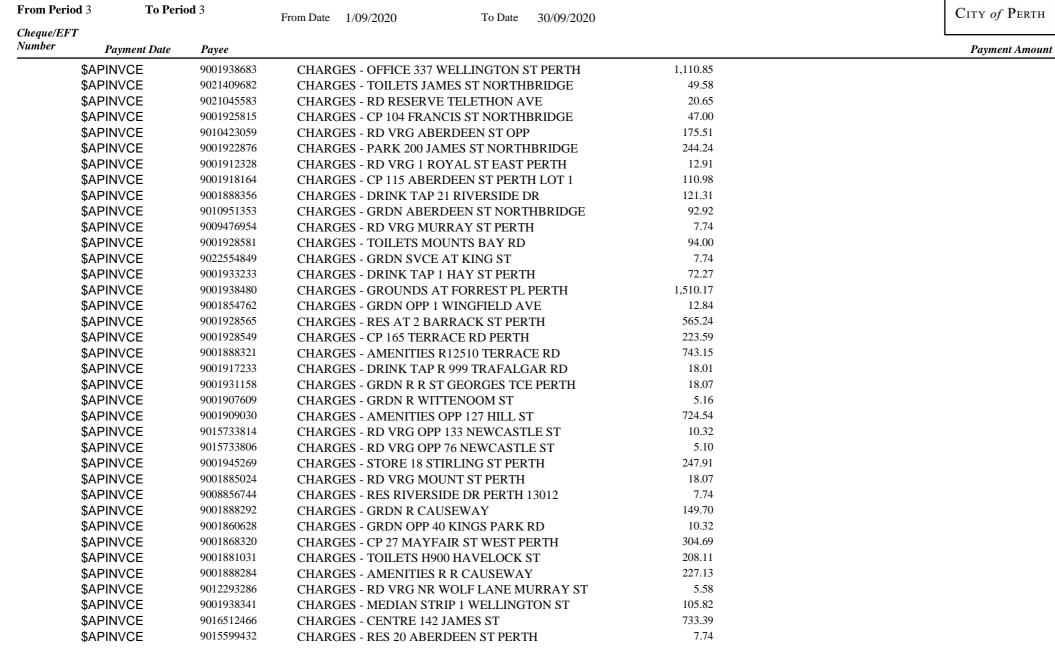


3



Payment Details by Invoice

MUNICIPAL FUND



Δ



Payment Details by Invoice

MUNICIPAL FUND

Payment Details by	Invoice	MUNICIPAL FUND				¥	T
From Period 3 To Pe	eriod 3	From Date 1/09/2020 To Date 30/09/2020				Сіту	of Perth
Cheque/EFT Number Payment Date						 Pa	yment Amount
\$APINVCE \$APINVCE \$APINVCE \$APINVCE	9001943343 9008534358 9008856779 9001939010	CHARGES - CP 87-9 PIER ST PERTH CHARGES - CP ROE ST PERTH CHARGES - GRDN 10 VICTORIA SQ PERTH CHARGES - CP 376 WELLINGTON ST PERTH	980.62 887.29 18.07 2,560.49				
207791 3/09/2020	CTI5 PTY LTD						2,725.49
\$APINVCE	<u>Invoice Number</u> 01068913	<u>Payment Details</u> TICKET MACHINE (APM) AUDIT FEES 2020-21	<u>Amount</u> 2,781.11	<u>Discount</u> 55.62 55.62	<u>Retention</u>	<u>PPS</u>	
207792 3/09/2020	WEST COAST S	SHADE					132.00
\$APINVCE	<u>Invoice Number</u> 00010622	<u>Payment Details</u> SHADE SAIL REPAIR AT LANGLEY PARK PLAYGR	<u>Amount</u> 132.00	<u>Discount</u>	<u>Retention</u>	<u>PPS</u>	
207793 3/09/2020	BIDFOOD WA I	PTY LTD					642.48
\$APINVCE \$APINVCE	<u>Invoice Number</u> I50132485.PER I50119616.PER	<u>Payment Details</u> CATERING SUPPLIES FOR CITIPLACE COMMUNIT CATERING SUPPLIES FOR CITIPLACE COMMUNIT	<u>Amount</u> 294.86 347.62	<u>Discount</u>	<u>Retention</u>	<u>PPS</u>	
207794 3/09/2020	RETECH RUBB	ER					2,992.00
\$APINVCE	<u>Invoice Number</u> 00003183	Payment Details REPAIR PLAYGROUND SOFTFALL	<u>Amount</u> 2,992.00	<u>Discount</u>	<u>Retention</u>	<u>PPS</u>	
207795 3/09/2020	MAJESTIC PLU	MBING					1,785.60
\$APINVCE \$APINVCE \$APINVCE \$APINVCE \$APINVCE \$APINVCE \$APINVCE \$APINVCE \$APINVCE \$APINVCE \$APINVCE	<u>Invoice Number</u> 237814 237868 237816 237892 237720 237769 237770 237817 237815 237891 237890	Payment Details VARIOUS SITES - UNPLANNED PLUMBING MAINT VARIOUS SITES - UNPLANNED PLUMBING MAINT	<u>Amount</u> 174.79 250.31 251.57 98.40 98.40 171.69 99.57 220.00 98.40 87.40 235.07	<u>Discount</u>	<u>Retention</u>	<u>PPS</u>	

5

Payment Details	by	Invoice
------------------------	----	---------

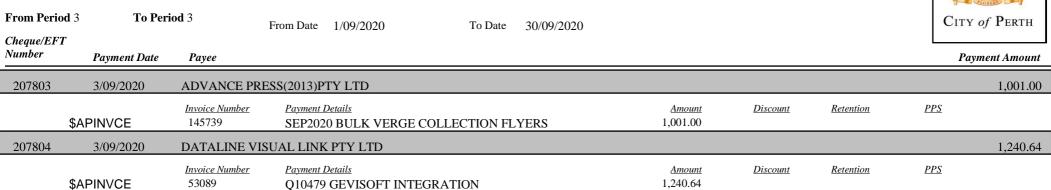
MUNICIPAL FUND

From Period Cheque/EFT	3 To Per	od 3	From Date 1/09/2020 To Date 30/09/2020				Cr	TY of PERTH
Number	Payment Date	Payee						Payment Amount
207796	3/09/2020	SONIC HEALT	HPLUS PTY LTD					353.10
\$	SAPINVCE	<u>Invoice Number</u> 2131715	<u>Payment Details</u> PRE EMPLOYMENT MEDICAL ASSESSMENT FOR	<u>Amount</u> 353.10	<u>Discount</u>	<u>Retention</u>	<u>PPS</u>	
207797	3/09/2020	EOS ELECTRIC	CAL					4,988.41
	SAPINVCE SAPINVCE	<u>Invoice Number</u> 00013445 00013446	<u>Payment Details</u> ELECTRICAL MAINTENANCE OF STREET LIGHTS ELECTRICAL MAINTENANCE OF STREET LIGHTS	<u>Amount</u> 139.70 4,848.71	<u>Discount</u>	<u>Retention</u>	<u>PPS</u>	
207798	3/09/2020	DRAINFLOW S	SERVICES PTY LTD					8,809.82
\$	SAPINVCE SAPINVCE SAPINVCE	<u>Invoice Number</u> 00005865 00005870 00005818	<u>Payment Details</u> REPLACEMENT OF MANHOLE AT 37 SAINT GEORG FORREST PLACE LOADING DOCK - GULLY PIT A FORREST PLACE LOADING DOCK - GULLY PIT A	<u>Amount</u> 5,742.67 1,591.00 1,591.00	<u>Discount</u> 114.85	<u>Retention</u>	<u>PPS</u>	
					114.85			
207799	3/09/2020	GILMOUR & JO	DOSTE ELECTRICAL					765.58
\$	SAPINVCE SAPINVCE SAPINVCE SAPINVCE	<u>Invoice Number</u> INV-9982 INV-9942 INV-9981 INV-9983	<u>Payment Details</u> VARIOUS SITES - UNPLANNED ELECTRICAL MAI ELECTRICAL MAINTENANCE FOR STREET LIGHTI VARIOUS SITES - UNPLANNED ELECTRICAL MAI VARIOUS SITES - UNPLANNED ELECTRICAL MAI	<u>Amount</u> 55.00 286.55 132.00 292.03	<u>Discount</u>	<u>Retention</u>	<u>PPS</u>	
207800	3/09/2020	WAVESOUND	PTY LTD					3,604.70
\$	\$APINVCE	<u>Invoice Number</u> 139946	<u>Payment Details</u> TRANSPARENT LANGUAGE ONLINE - BAND D	<u>Amount</u> 3,604.70	<u>Discount</u>	<u>Retention</u>	<u>PPS</u>	
207801	3/09/2020	IMAGE SOURC	CE DIGITAL SOLUTIONS					391.60
\$	SAPINVCE	<u>Invoice Number</u> 453088	<u>Payment Details</u> 2 BANNERS FOR QUEENS GARDEN CAR PARK	<u>Amount</u> 391.60	<u>Discount</u>	<u>Retention</u>	<u>PPS</u>	
207802	3/09/2020	LIGHTSPEED (COMMUNICATIONS AUSTRALIA PTY LTD T/AS					15,341.39
\$	SAPINVCE SAPINVCE SAPINVCE	<u>Invoice Number</u> 86905 86902 86906	<u>Payment Details</u> ANNUAL FIBRE PREVENTATIVE MAINTENANCE 20 BREAK/FIX REPAIRS TO CITY OF PERTH FIBRE BREAK/FIX REPAIRS TO CITY OF PERTH FIBRE	<u>Amount</u> 11,260.02 147.88 3,933.49	<u>Discount</u>	<u>Retention</u>	<u>PPS</u>	

6

VIII

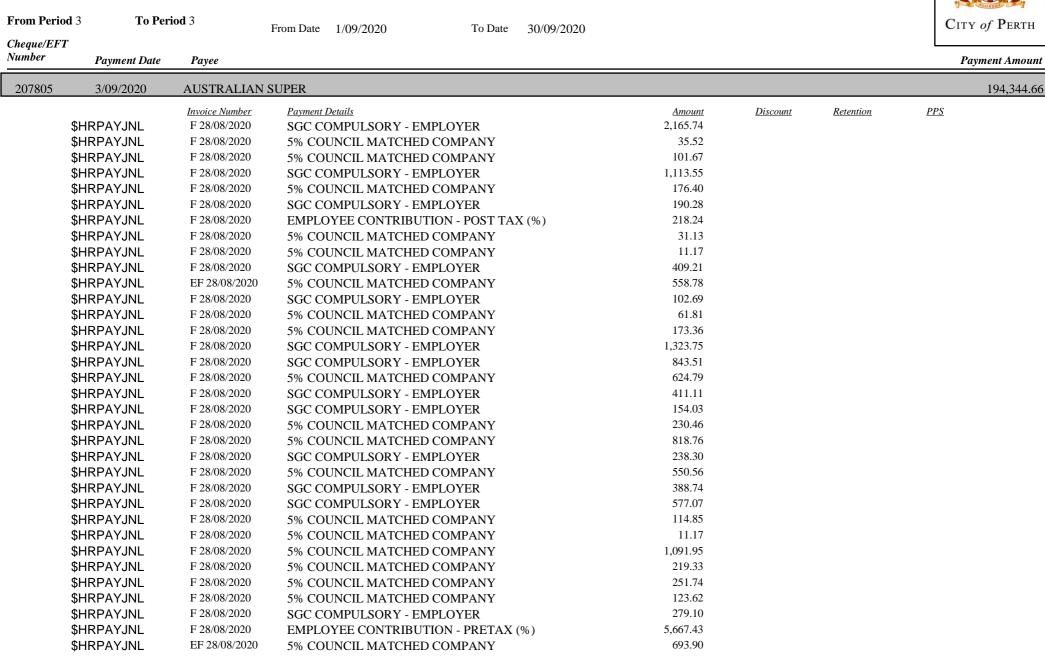
MUNICIPAL FUND



7

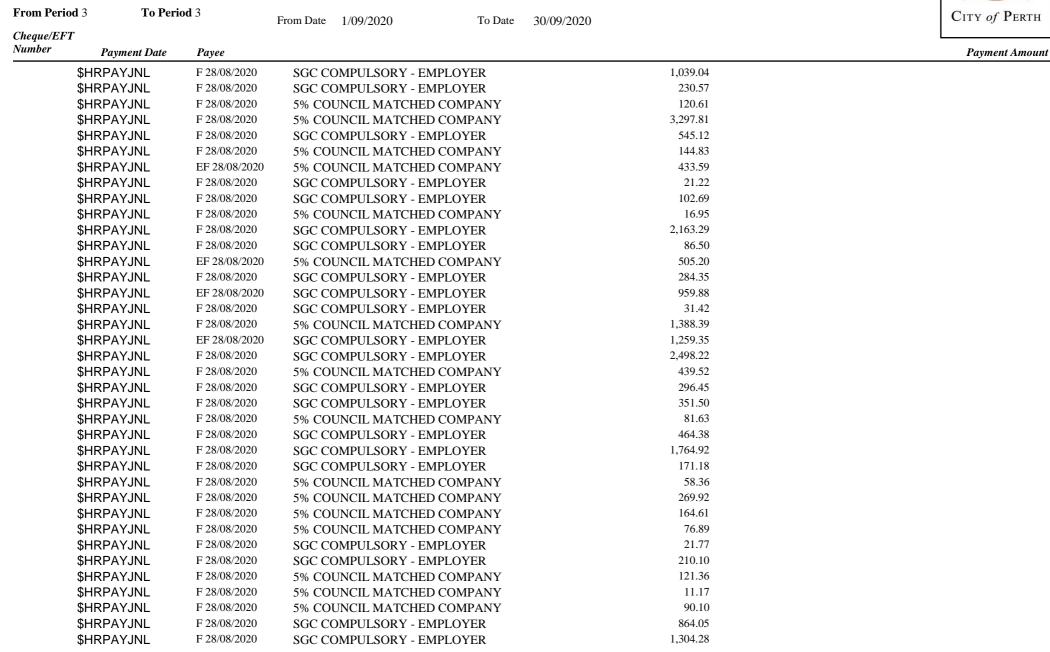


MUNICIPAL FUND



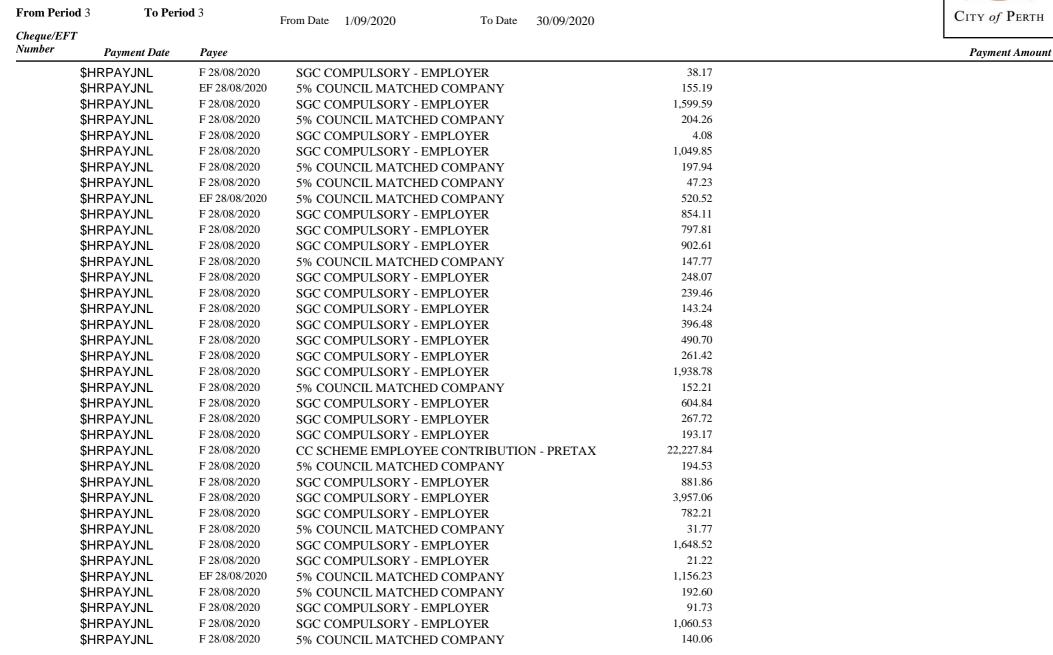


MUNICIPAL FUND



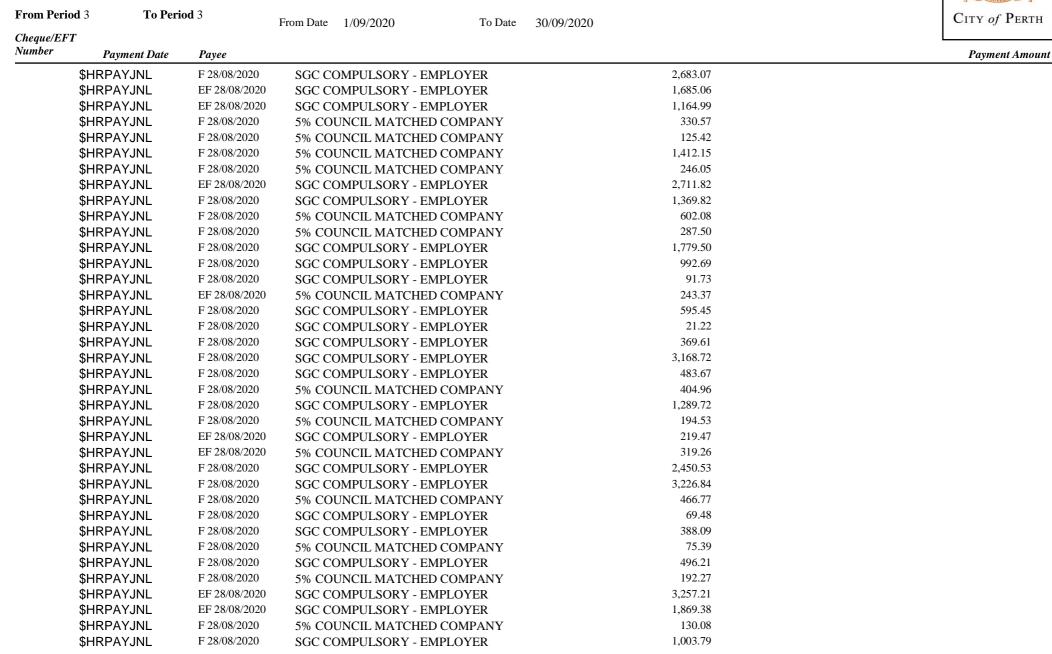


MUNICIPAL FUND



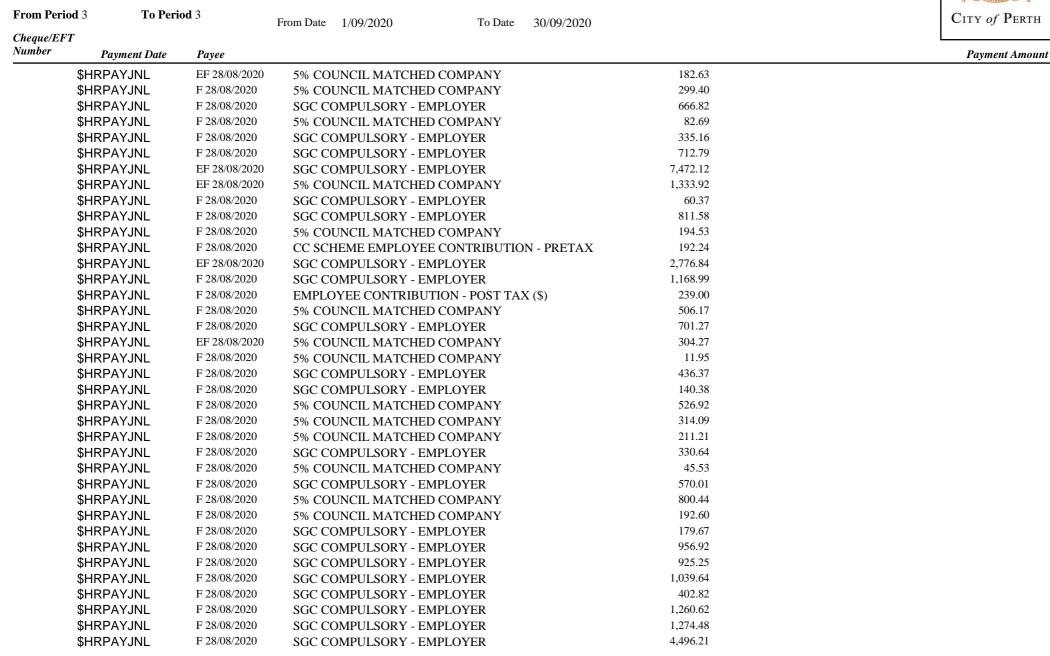


MUNICIPAL FUND



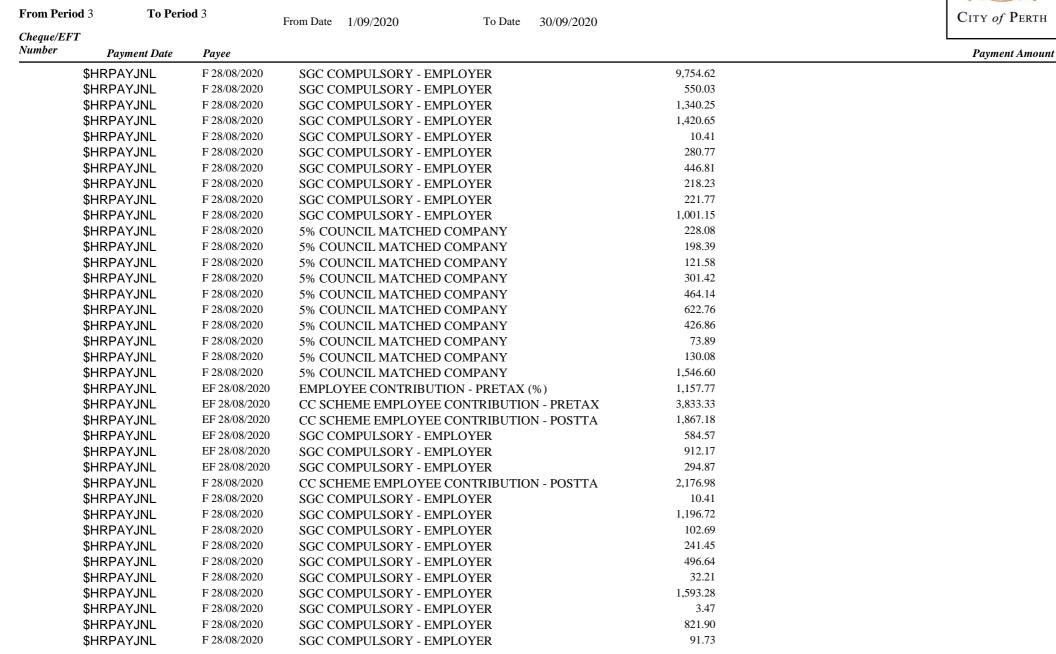


MUNICIPAL FUND





MUNICIPAL FUND





MUNICIPAL FUND

From Period	3 To Peri		From Date 1/09/2020 To Date 30/09/2020				Сіту	of Perth
Cheque/EFT Number	Payment Date	Payee	1011240 17072020 10 240 507072020				Pay	ment Amount
	SHRPAYJNL	F 28/08/2020	5% COUNCIL MATCHED COMPANY	465.87			1 43	
1	BHRPAYJNL	F 28/08/2020	5% COUNCIL MATCHED COMPANY	121.58				
	SHRPAYJNL	F 28/08/2020	5% COUNCIL MATCHED COMPANY	11.17				
	6HRPAYJNL	F 28/08/2020	5% COUNCIL MATCHED COMPANY	241.39				
	6HRPAYJNL	F 28/08/2020	5% COUNCIL MATCHED COMPANY	427.10				
	6HRPAYJNL	F 28/08/2020	5% COUNCIL MATCHED COMPANY	263.05				
	6 HRPAYJNL	F 28/08/2020	5% COUNCIL MATCHED COMPANY	1,026.60				
	6 HRPAYJNL	EF 28/08/2020	SGC COMPULSORY - EMPLOYER	2,740.71				
207806	3/09/2020	BLACKWOOD	S ATKINS					159.72
		Invoice Number	Payment Details	<u>Amount</u>	<u>Discount</u>	<u>Retention</u>	PPS	
\$	\$APINVCE	PE7236XG	STORES STOCK	159.72				
207807	3/09/2020	WA VENUES &	& EVENTS PTY LTD					3,850.44
		Invoice Number	Payment Details	Amount	Discount	<u>Retention</u>	PPS	
9	\$APINVCE	502325	CONCERT HALL ELECTRICAL POWER 2019/20 -	3,850.44				
207808	3/09/2020	IBC DIGITAL						811.22
		Invoice Number	Payment Details	Amount	Discount	<u>Retention</u>	PPS	
9	\$APINVCE	14452	CPP WEBSITE AND MOBILE APP SUPPORT	811.22				
207809	3/09/2020	BULLANT SEC	CURITY PTY LTD					146.92
		Invoice Number	Payment Details	Amount	<u>Discount</u>	<u>Retention</u>	PPS	
\$	\$APINVCE	10201762	CCTV CABINET LOCKS FOR MOORE STREET QUOT	146.92				
207810	3/09/2020	A E HOSKINS	& SONS					1,947.61
		Invoice Number	Payment Details	Amount	Discount	<u>Retention</u>	PPS	
\$	\$APINVCE	439780	MCLEAN LANE PLAQUE INSTALLATION	1,947.61				
207811	3/09/2020	CSE CROSSCO	OM PTY LTD					2,172.50
		Invoice Number	Payment Details	<u>Amount</u>	<u>Discount</u>	<u>Retention</u>	<u>PPS</u>	
\$	SAPINVCE	429765	TWO-WAY RADIO - AIR TIME FOR 20/21 FINAN	2,172.50				
207812	3/09/2020	AUSTRALIAN	SERVICES UNION					466.20
		Invoice Number	Payment Details	Amount	<u>Discount</u>	Retention	<u>PPS</u>	
	\$HRPAYJNL	EF 28/08/2020	AUSTRALIAN SERVICES UNION	25.90				
\$	\$HRPAYJNL	F 28/08/2020	AUSTRALIAN SERVICES UNION	440.30				

MUNICIPAL FUND

From Perio Cheque/EFT		iod 3	From Date 1/09/2020 To Date 30/09/2020					y of Perth
Number	Payment Date	Payee					Pa	iyment Amount
207813	3/09/2020	THE TRUSTEE I	FOR THE SWIFT FLOW UNIT TRUST					717.03
	\$APINVCE	<u>Invoice Number</u> 10136	<u>Payment Details</u> UNDERTAKE A ROOF AND GUTTER INSPECTION A	<u>Amount</u> 717.03	<u>Discount</u>	<u>Retention</u>	<u>PPS</u>	
207814	3/09/2020	ROWSON'S PLU	JMBING SERVICES PTY LTD					961.13
	\$APINVCE \$APINVCE	<u>Invoice Number</u> 817486 817499	<u>Payment Details</u> VARIOUS SITES - UNPLANNED PLUMBING MAINT VARIOUS SITES - UNPLANNED PLUMBING MAINT	<u>Amount</u> 413.40 547.73	<u>Discount</u>	<u>Retention</u>	<u>PPS</u>	
207815	3/09/2020	ALLMAKES PT	Y LTD T/AS BRANDWORX AUSTRALIA					91.10
	\$APINVCE	<u>Invoice Number</u> 723352	Payment Details UNIFORM PARKING INFORMATION OFFICERS & P	<u>Amount</u> 91.10	<u>Discount</u>	<u>Retention</u>	<u>PPS</u>	
207816	3/09/2020	URBAQUA LTD)					1,089.00
	\$APINVCE	<u>Invoice Number</u> INV-02655	<u>Payment Details</u> GW MONITORING SUPREME COURT GARDENS - TH	<u>Amount</u> 1,089.00	<u>Discount</u>	<u>Retention</u>	<u>PPS</u>	
207817	3/09/2020	WINC AUSTRA	LIA PTY PTD					153.13
	\$APINVCE \$APINVCE	<u>Invoice Number</u> 9033550903 9033538520	<u>Payment Details</u> STORES STOCK 20/21 STATIONERY AND OFFICE SUPPLIES - G	<u>Amount</u> 80.19 72.94	<u>Discount</u>	<u>Retention</u>	<u>PPS</u>	
207818	3/09/2020	JLL PUBLIC SEC	CTOR VALUATIONS PTY LTD					990.00
	\$APINVCE	<u>Invoice Number</u> AU003-0174361	Payment Details DESKTOP VALUES FOR 2020 REVALUATION OF T	<u>Amount</u> 990.00	<u>Discount</u>	<u>Retention</u>	<u>PPS</u>	
207819	3/09/2020	WINDOW WIPE	RS					1,892.00
	\$APINVCE \$APINVCE \$APINVCE \$APINVCE \$APINVCE	<u>Invoice Number</u> WW23497 WW23498 WW23512 WW23495 WW23514	Payment Details VARIOUS SITES -WINDOW CLEANING - 2020/21 VARIOUS SITES -WINDOW CLEANING - 2020/21 VARIOUS SITES -WINDOW CLEANING - 2020/21 VARIOUS SITES -WINDOW CLEANING - 2020/21	<u>Amount</u> 770.00 440.00 110.00 440.00 132.00	<u>Discount</u>	<u>Retention</u>	<u>PPS</u>	

MUNICIPAL FUND

From Perio		iod 3	From Date 1/09/2020 To Date 30/09/20	20				TY of PERTH
Cheque/EFT Number	Payment Date	Payee						Payment Amount
207820	3/09/2020	ESSENTIAL FI	RE SERVICES PTY LTD					943.25
	\$APINVCE \$APINVCE \$APINVCE \$APINVCE	<u>Invoice Number</u> 70434SM 71487SM 71489SM 71436SM	Payment Details FIGURES ARE AN ESTIMATE ONLY, BASED ON A FIGURES ARE AN ESTIMATE ONLY, BASED ON A FIGURES ARE AN ESTIMATE ONLY, BASED ON A FIGURES ARE AN ESTIMATE ONLY, BASED ON A	A 121.00 A 181.50	<u>Discount</u>	<u>Retention</u>	<u>PPS</u>	
207821	3/09/2020	BARNETTS (W	A)PTY LTD					294.25
	\$APINVCE	<u>Invoice Number</u> POSS202483	<u>Payment Details</u> VARIOUS SITES - UNPLANNED MAINTENANCE -	<u>Amount</u> 294.25	<u>Discount</u>	<u>Retention</u>	<u>PPS</u>	
207822	3/09/2020	TRAVIS HAYT	O PHOTOGRAPHY					478.50
	\$APINVCE	<u>Invoice Number</u> 00001799	<u>Payment Details</u> AWARD WINNING BUSINESSES MAYFAIR LANE	<u>Amount</u> 478.50	<u>Discount</u>	<u>Retention</u>	<u>PPS</u>	
207823	3/09/2020	PLANT FORCE	E INVESTMENTS PTY LTD T/AS PLANTRITE					758.45
	\$APINVCE	<u>Invoice Number</u> 00032661	<u>Payment Details</u> SUPPLY PLANTS, PART OF QUOTE 29730	<u>Amount</u> 758.45	<u>Discount</u>	<u>Retention</u>	<u>PPS</u>	
207824	3/09/2020	GRENSHED PT	TY LTD T/AS LIVING TURF					475.20
	\$APINVCE	<u>Invoice Number</u> 51680/01	<u>Payment Details</u> 4 X 20 LT CONTAINERS OF LIQUID TURF FERT	<u>Amount</u> 475.20	<u>Discount</u>	<u>Retention</u>	<u>PPS</u>	
207825	3/09/2020	CENTRAL CIT	Y HEALTH PROFESSIONALS					235.00
	\$APINVCE \$APINVCE	<u>Invoice Number</u> 0077772 0077643	<u>Payment Details</u> PARKING OFFICER PODIATRY 20/21 PARKING OFFICER PODIATRY 20/21	<u>Amount</u> 150.00 85.00	<u>Discount</u>	<u>Retention</u>	<u>PPS</u>	
207826	3/09/2020	ANTHONY BE	NCH T/AS KLEEN WEST DISTRIBUTORS					474.99
	\$APINVCE	<u>Invoice Number</u> 00049999	<u>Payment Details</u> BIO GOLD DEGREASER TO CLEAN HEAVY DUT	<u>Amount</u> ۲ O 474.99	<u>Discount</u>	<u>Retention</u>	<u>PPS</u>	

From Perio Cheque/EFI		iod 3	From Date 1/09/2020 To Date 30/09/2020					y of Perth
Number	Payment Date	Payee					P	ayment Amount
207827	3/09/2020	DULUXGROUP	(AUSTRALIA)PTY LTD T/AS DULUX					556.31
	\$APINVCE \$APINVCE \$APINVCE \$APINVCE \$APINVCE	<u>Invoice Number</u> WC04-0311392 WC04-0311379 WC04-0308220 WC04-0311293 WC04-0311439	Payment Details PAINT AND HARDWARE SUPPLIES FOR USE IN G PAINT AND HARDWARE SUPPLIES FOR USE IN G PAINT AND HARDWARE SUPPLIES FOR USE IN G PAINT AND HARDWARE SUPPLIES FOR USE IN G	<u>Amount</u> 75.91 160.10 164.18 98.59 57.53	<u>Discount</u>	<u>Retention</u>	<u>PPS</u>	
207828	3/09/2020	THE TRUSTEE I	FOR THE D & J ROSE FAMILY TRUST T/A					161.16
	\$APINVCE	<u>Invoice Number</u> 00015962	<u>Payment Details</u> DESK NAME PLATES AND FREIGHT - COP STAFF	<u>Amount</u> 161.16	<u>Discount</u>	<u>Retention</u>	<u>PPS</u>	
207829	3/09/2020	WOOD AND GR	IEVE ENGINEERS LTD					1,430.85
	\$APINVCE	<u>Invoice Number</u> 258914	<u>Payment Details</u> IRWIN STREET PLAZA CATENARY LIGHTING- EA	<u>Amount</u> 1,430.85	<u>Discount</u>	<u>Retention</u>	<u>PPS</u>	
207830	3/09/2020	J.H. FLUID TRA	NSFER SOLUTIONS PTY LTD T/AS PIRTEK					62.72
	\$APINVCE	<u>Invoice Number</u> ML-T00035437	<u>Payment Details</u> REPLACE BUTTERFLY ON BALL VALVE ON NEW W	<u>Amount</u> 62.72	<u>Discount</u>	<u>Retention</u>	<u>PPS</u>	
207831	3/09/2020	HERITAGE WA	Y PTY LTD (DOMUS NURSERY)					6,034.56
	\$APINVCE \$APINVCE	<u>Invoice Number</u> 143500 145346	<u>Payment Details</u> PRE ORDERED PLANTS FOR QUEENS AND SURROU WA NATIVE PLANTS INCLUDING FOR MALL DISP	<u>Amount</u> 1,933.51 4,101.05	<u>Discount</u>	<u>Retention</u>	<u>PPS</u>	
207832	3/09/2020	THE GRIFFITH	FAMILY TRUST T/AS SUPERSTOCK SERVICES					52.78
	\$APINVCE	<u>Invoice Number</u> 40419110	<u>Payment Details</u> FRUIT JUICE AND DAIRY PRODUCTS FOR THE C	<u>Amount</u> 52.78	<u>Discount</u>	<u>Retention</u>	<u>PPS</u>	
207833	3/09/2020	SELECT FRESH	PTY LTD					239.54
	\$APINVCE \$APINVCE	<u>Invoice Number</u> 279795 279659	<u>Payment Details</u> FRUIT AND VEGETABLES FRUIT AND VEG FOR CHILD CARE	<u>Amount</u> 90.89 148.65	<u>Discount</u>	<u>Retention</u>	<u>PPS</u>	



Paymer	nt Details by In	nvoice	MUNICIPAL FUND				V	T
From Perio	od 3 To Peri	iod 3	From Date 1/09/2020 To Date 30/09/2020				Сіту	of Perth
Cheque/EF1 Number	r Payment Date	Payee	10 Date 1/07/2020					yment Amount
207834	3/09/2020	ACCESS ICON	I PTY LTD T/AS CASCADA GROUP					944.35
	\$APINVCE \$APINVCE	<u>Invoice Number</u> 10194 10198	<u>Payment Details</u> 1X 750 X 750MM CONCRETE MANHOLE COVER PIT LIDS - OZONE RESERVE	<u>Amount</u> 647.35 297.00	<u>Discount</u>	<u>Retention</u>	<u>PPS</u>	
207835	3/09/2020	THE TRUSTE	E FOR THE CHISHOLM FAMILY TRUST T/AS					836.00
	\$APINVCE	<u>Invoice Number</u> INV-0654	Payment Details ADDITIONAL EDITS FOR MEDIA PLAN	<u>Amount</u> 836.00	<u>Discount</u>	<u>Retention</u>	<u>PPS</u>	
207836	3/09/2020	GPC ASIA PA	CIFIC PTY LTD T/AS COVS					130.08
	\$APINVCE	<u>Invoice Number</u> 1640234795	Payment Details CABIN FILTERS FOR LARGE RUBBISH TRUCKS,	<u>Amount</u> 130.08	<u>Discount</u>	<u>Retention</u>	<u>PPS</u>	
207837	3/09/2020	KOMPAN PLA	YSCAPE PTY LTD					781.00
	\$APINVCE \$APINVCE	<u>Invoice Number</u> SI218165 SI218102	<u>Payment Details</u> REPLACE & INSTALL NEW CLIMBING NET, MARD REPLACE & INSTALL NEW CLIMBING NET, MARD	<u>Amount</u> 275.00 506.00	<u>Discount</u>	<u>Retention</u>	<u>PPS</u>	
207838	3/09/2020	STARMIXHOI	LDINGS PTY LTD T/AS IMAGE BOLLARDS					2,640.00
	\$APINVCE	<u>Invoice Number</u> INV-1457	Payment Details SUPPLY OF 3 X BOLLARDS FOR RUSSELL SQUAR	<u>Amount</u> 2,640.00	<u>Discount</u>	<u>Retention</u>	<u>PPS</u>	
207839	3/09/2020	THE TRUSTER	E FOR THE QUITO PTY LTD T/AS BENARA					377.19
	\$APINVCE	<u>Invoice Number</u> 242852	Payment Details 50 X VARIOUS PLANTS	<u>Amount</u> 377.19	<u>Discount</u>	<u>Retention</u>	<u>PPS</u>	
207840	3/09/2020	MODUS COM	PLIANCE PTY LTD					4,070.00
	\$APINVCE	<u>Invoice Number</u> C3285	<u>Payment Details</u> ABERDEEN GARAGE BUILDING SURVEY	<u>Amount</u> 4,070.00	<u>Discount</u>	<u>Retention</u>	<u>PPS</u>	
207841	3/09/2020	CHARLES RO	SS JOHNSON					9,960.00
	\$APINVCE	Invoice Number P200012	Payment Details PLANNING AND ECONOMIC DEVELOPMENT	<u>Amount</u> 9,960.00	<u>Discount</u>	<u>Retention</u>	<u>PPS</u>	
207842	3/09/2020	ACIL ALLEN	CONSULTING PTY LTD T/AS ACIL ALLEN					27,116.00
	\$APINVCE	<u>Invoice Number</u> INV-0914	<u>Payment Details</u> PROJECT FEE (REVIEW CITY OF PERTH PARKI	<u>Amount</u> 27,116.00	<u>Discount</u>	<u>Retention</u>	<u>PPS</u>	
Report Name	[Warrant 2.rpt]		SBR	OWN	Print Date	2/10/20	Page N	lumber 18

From Perio Cheque/EFT		iod 3	From Date 1/09/2020 To Date 30/09/2020					ITY of PERTH
Number	Payment Date	Payee						Payment Amount
207843	3/09/2020	GARDEN CITY	PLANTERS PTY LTD T/AS GARDEN CITY					448.96
	\$APINVCE	<u>Invoice Number</u> WINV046384	Payment Details PLASTIC POTS FOR PLANTER BOXES.	<u>Amount</u> 448.96	<u>Discount</u>	<u>Retention</u>	<u>PPS</u>	
207844	3/09/2020	BOC GASES AU	JSTRALIA LTD					3.33
	\$APINVCE	<u>Invoice Number</u> 4026307876	Payment Details BOC BLANKET ORDER REQUESTED BY EH	<u>Amount</u> 3.33	<u>Discount</u>	<u>Retention</u>	<u>PPS</u>	
207845	3/09/2020	BOFFINS BOOK	KSHOP PTY LTD					649.56
	\$APINVCE \$APINVCE	<u>Invoice Number</u> INV0136603 INV0136596	<u>Payment Details</u> LIBRARY STOCK - ASSORTED JUNIOR BOOKS LIBRARY STOCK - ASSORTED JUNIOR BOOKS	<u>Amount</u> 111.51 538.05	<u>Discount</u>	<u>Retention</u>	<u>PPS</u>	
207846	3/09/2020	BOYA MARKE	T GARDEN EQUIPMENT PTY LTD					157.88
	\$APINVCE	<u>Invoice Number</u> 87275/01	<u>Payment Details</u> HYDRAULIC FILTERS FOR PARKS KUBOTA TRACT	<u>Amount</u> 157.88	<u>Discount</u>	<u>Retention</u>	<u>PPS</u>	
207847	3/09/2020	BUNNINGS BU	ILDING SUPPLIES P/L					292.91
	\$APINVCE \$APINVCE	<u>Invoice Number</u> 2404/01110494 2404/01352547	Payment Details 3 X CYCLONE LAWN HAND EDGER, 2LT METHOL STONES FOR DRAINAGE AROUND NEWLY	<u>Amount</u> 221.29 71.62	<u>Discount</u>	<u>Retention</u>	<u>PPS</u>	
207848	3/09/2020	CABCHARGE A	AUSTRALIA PTY LTD					414.39
	\$APINVCE	<u>Invoice Number</u> 01039951P1911	Payment Details LEVEL 2 CABCHARGE	<u>Amount</u> 414.39	<u>Discount</u>	<u>Retention</u>	<u>PPS</u>	
207849	3/09/2020	CALTEX AUST	RALIA PETROLEUM PTY LTD					2,085.14
	\$APINVCE	<u>Invoice Number</u> 9424474220	Payment Details DIESEL FUEL FOR CITY WATCH DEPOT	<u>Amount</u> 2,085.14	<u>Discount</u>	<u>Retention</u>	<u>PPS</u>	
207850	3/09/2020	CENTRAL CITY	Y MEDICAL CENTRE					287.60
	\$APINVCE \$APINVCE	<u>Invoice Number</u> 0849014 0849015	Payment Details HEP A & B VACCINATIONS FOR PARKING OFFIC HEP A & B VACCINATIONS FOR PARKING OFFIC	<u>Amount</u> 111.30 176.30	<u>Discount</u>	<u>Retention</u>	<u>PPS</u>	

From Period 3 Cheque/EFT	3 To Peri	od 3	From Date 1/09/2020 To Date 30/09/2	020			2	CITY of PERTH
Number	Payment Date	Payee						Payment Amount
207851	3/09/2020	CFMEU MININO	G & ENERGY DIVISION					288.00
	HRPAYJNL HRPAYJNL	<u>Invoice Number</u> EF 28/08/2020 F 28/08/2020	<u>Payment Details</u> CFMEU CFMEU	<u>Amount</u> 256.00 32.00	<u>Discount</u>	<u>Retention</u>	<u>PPS</u>	
207852	3/09/2020	CHILD SUPPOR	TAGENCY					2,006.04
	HRPAYJNL HRPAYJNL	<u>Invoice Number</u> EF 28/08/2020 F 28/08/2020	<u>Payment Details</u> ATO CHILD SUPPORT AGENCY ATO CHILD SUPPORT AGENCY	<u>Amount</u> 1,280.83 725.21	<u>Discount</u>	<u>Retention</u>	<u>PPS</u>	
207853	3/09/2020	CITY OF PERTH	I STAFF SOCIAL CLUB					812.00
	HRPAYJNL HRPAYJNL	<u>Invoice Number</u> EF 28/08/2020 F 28/08/2020	<u>Payment Details</u> SOCIAL CLUB SOCIAL CLUB	<u>Amount</u> 21.00 791.00	<u>Discount</u>	<u>Retention</u>	<u>PPS</u>	
207854	3/09/2020	DARDANUP BU	TCHERING UNIT TRUST T/AS DARDANUP					868.84
	APINVCE APINVCE	<u>Invoice Number</u> BL537495 BL537619	<u>Payment Details</u> DARDANUP MEATS DARDANUP MEATS	<u>Amount</u> 651.64 217.20	<u>Discount</u>	<u>Retention</u>	<u>PPS</u>	
207855	3/09/2020	LANDGATE						5,500.00
\$/	APINVCE	<u>Invoice Number</u> 358732-1000042	Payment Details REVALUATION OF INVESTMENT PROPERTIES	<u>Amount</u> 19/ 5,500.00	<u>Discount</u>	<u>Retention</u>	<u>PPS</u>	
207856	3/09/2020	DEPUTY COMM	IISSIONER OF TAXATION					606,778.00
\$ \$ \$ \$ \$ \$ \$ \$	HRPAYJNL HRPAYJNL HRPAYJNL HRPAYJNL HRPAYJNL HRPAYJNL HRPAYJNL HRPAYJNL	<u>Invoice Number</u> F 28/08/2020 F 28/08/2020 EF 28/08/2020 F 28/08/2020 F 28/08/2020 F 28/08/2020 F 28/08/2020 EF 28/08/2020 EF 28/08/2020	Payment Details WITHHOLDING TAX (PAYG) EXTRA TAX EXTRA TAX ETP TAX (CODE O) HELP WITHHOLDING TAX (PAYG) HELP SFSS WITHHOLDING TAX (PAYG)	<u>Amount</u> 460,139.00 1,805.00 600.00 3,597.00 1,050.00 21,929.00 12,514.00 482.00 104,662.00	<u>Discount</u>	<u>Retention</u>	<u>PPS</u>	



From Period Cheque/EFT		iod 3	From Date 1/09/2020 To Date 30/09/2020					Y of Perth
Number	Payment Date	Payee					I	Payment Amount
207857	3/09/2020	ELLENBY TREE	EFARM					18,749.63
	\$APINVCE \$APINVCE \$APINVCE	<u>Invoice Number</u> 26128 26142 26140	<u>Payment Details</u> WELLINGTON SQUARE ENHANCEMENT - TREES PR 4 X 400L MACULATA TREES FOR QUEENS GARDENS.	<u>Amount</u> 12,671.84 2,750.00 3,327.79	<u>Discount</u>	<u>Retention</u>	<u>PPS</u>	
207858	3/09/2020	FARINOSI & SO	NS PTY LTD					77.12
	\$APINVCE \$APINVCE	<u>Invoice Number</u> 10973267 10972827	<u>Payment Details</u> SUPPLY OF 1 X 250MM BAHCO FILE SUPPLY OF 1 X HOOK CABIN 3 X SS HINGES	<u>Amount</u> 18.60 58.52	<u>Discount</u>	<u>Retention</u>	<u>PPS</u>	
207859	3/09/2020	ELGAS SWAP A	ND GO					88.62
	\$APINVCE	<u>Invoice Number</u> 0362623054	<u>Payment Details</u> GAS BOTTLE EXCHANGE FOR VIC GARDENS BBQS	<u>Amount</u> 88.62	<u>Discount</u>	<u>Retention</u>	<u>PPS</u>	
207860	3/09/2020	GEORGIOU GRO	OUP PTY LTD					684,040.84
	\$APINVCE	<u>Invoice Number</u> 21CS0097	<u>Payment Details</u> EAST END REVITALISATION - CIVIL, ELECTRI	<u>Amount</u> 684,040.84	<u>Discount</u>	<u>Retention</u>	<u>PPS</u>	
207861	3/09/2020	HEALTH INSUR	ANCE FUND OF WA					201.66
	\$HRPAYJNL	<u>Invoice Number</u> F 28/08/2020	<u>Payment Details</u> HEALTH INSURANCE FUND	<u>Amount</u> 201.66	<u>Discount</u>	<u>Retention</u>	<u>PPS</u>	
207862	3/09/2020	HOSPITAL BEN	EFIT FUND OF WA					560.70
	\$HRPAYJNL \$HRPAYJNL	<u>Invoice Number</u> F 28/08/2020 EF 28/08/2020	<u>Payment Details</u> HOSPITAL BENEFIT FUND HOSPITAL BENEFIT FUND	<u>Amount</u> 305.00 255.70	<u>Discount</u>	<u>Retention</u>	<u>PPS</u>	
207863	3/09/2020	MERCURY						98.56
	\$APINVCE	<u>Invoice Number</u> CIMM4345259/4	<u>Payment Details</u> BODY WORN CAMERA RETURN FOR WARRANTY	<u>Amount</u> 98.56	<u>Discount</u>	<u>Retention</u>	<u>PPS</u>	

From Period Cheque/EFT	13 To Per	iod 3	From Date 1/09/2020 To Date 30/09/2020					Y of Perth
Number	Payment Date	Payee					P	ayment Amount
207864	3/09/2020	MINDARIE REC	GIONAL COUNCIL					314,248.74
	\$APINVCE \$APINVCE \$APINVCE \$APINVCE \$APINVCE \$APINVCE \$APINVCE \$APINVCE	<u>Invoice Number</u> SINV-042348 SINV-042353 SINV-042214 SINV-042295 SINV-042379 SINV-042411 SINV-042323 SINV-042405	Payment Details PROVISION OF LANDFILL TIPPING - 20/21 PROVISION OF LANDFILL TIPPING - 20/21 GREEN WASTE TIPPING FEES 20/21	<u>Amount</u> 65,843.91 33.83 50,248.23 53,396.23 38,691.39 53,035.45 52,351.14 648.56	<u>Discount</u>	<u>Retention</u>	<u>PPS</u>	
207865	3/09/2020	LGRCEU		0.000				1,271.02
	\$HRPAYJNL \$HRPAYJNL	<u>Invoice Number</u> EF 28/08/2020 F 28/08/2020	<u>Payment Details</u> LGRCEU LGRCEU	<u>Amount</u> 1,086.52 184.50	<u>Discount</u>	<u>Retention</u>	<u>PPS</u>	1,271.02
207866	3/09/2020	SMC CORPORA	ATION (AUSTRALIA) PTY LTD					711.04
	\$APINVCE	<u>Invoice Number</u> 10057925	<u>Payment Details</u> NEW AIR CYLINDER FOR HAY ST MALL BOLLARD	<u>Amount</u> 711.04	<u>Discount</u>	<u>Retention</u>	<u>PPS</u>	
207867	3/09/2020	PERROTT PAIN	ITING					708.22
	\$APINVCE \$APINVCE	<u>Invoice Number</u> SINV16723 SINV16724	<u>Payment Details</u> UNPLANNED GRAFFITI REMOVAL & PAINTING SE UNPLANNED GRAFFITI REMOVAL & PAINTING SE	<u>Amount</u> 459.48 248.74	<u>Discount</u>	<u>Retention</u>	<u>PPS</u>	
207868	3/09/2020	A.L BALDOCK	& J BALDOCK T/AS PSYCO SANDS					35,714.86
	\$APINVCE	<u>Invoice Number</u> 832	Payment Details STREET TREE PURCHASE & PLANTING	<u>Amount</u> 35,714.86	<u>Discount</u>	<u>Retention</u>	<u>PPS</u>	
207869	3/09/2020	RSEA PTY LTD						786.50
	\$APINVCE \$APINVCE \$APINVCE \$APINVCE \$APINVCE	<u>Invoice Number</u> 10586303 10475888 10635663 10645436 10638671	<u>Payment Details</u> PPE GEAR SMALL FOR JANELLE BANDY XL SAFETY WORK BOOTS SAFETY BOOTS NIGHTSHIFT - P GREEN LAZO SPASESKI SAFETY BOOTS SAFETY BOOTS NIGHTSHIFT - K.DUONG	Amount 209.00 136.40 151.80 137.50 151.80	<u>Discount</u>	<u>Retention</u>	<u>PPS</u>	



From Perio Cheque/EFI		iod 3	From Date 1/09/2020	To Date	30/09/2020				CI	TY of Perth
Number	Payment Date	Payee								Payment Amount
207870	3/09/2020	FUJI XEROX B	BUSINESSFORCE PTY LTD							2,166.68
	\$APINVCE \$APINVCE \$APINVCE \$APINVCE	<u>Invoice Number</u> 662089426 661089426 662089427 661089427	<u>Payment Details</u> INFRINGEMENT REMINDE INFRINGEMENT REMINDE INFRINGEMENT REMINDE INFRINGEMENT REMINDE	ER AND FINAL ER AND FINAL	, DEMAND , DEMAND	<u>Amount</u> 1,035.17 479.58 321.78 330.15	<u>Discount</u>	<u>Retention</u>	<u>PPS</u>	
207871	3/09/2020	SHERIDANS F	OR BADGES							112.32
	\$APINVCE	<u>Invoice Number</u> 80313	<u>Payment Details</u> GOLD NAME BADGE FOR	CEO		<u>Amount</u> 112.32	<u>Discount</u>	<u>Retention</u>	<u>PPS</u>	
207872	3/09/2020	SPANDEX ASI	A PACIFIC P/L							1,014.53
	\$APINVCE \$APINVCE	<u>Invoice Number</u> 1221729116 1221729327	<u>Payment Details</u> SUPPLY OF 1. 6 X 9.5MM E SUPPLY OF 1. 6 X 9.5MM E			<u>Amount</u> 935.07 79.46	<u>Discount</u>	<u>Retention</u>	<u>PPS</u>	
207873	3/09/2020	STATEWIDE C	CLEANING SUPPLIES							921.81
	\$APINVCE	<u>Invoice Number</u> SI399268	<u>Payment Details</u> CLEANING CHEMICAL AN	ND STORES SU	PPLY FOR	<u>Amount</u> 921.81	<u>Discount</u>	<u>Retention</u>	<u>PPS</u>	
207874	3/09/2020	TELSTRA								1,071.77
	\$APINVCE	<u>Invoice Number</u> 4681945129	Payment Details DATA CHARGES 16/6/20-1:	5/7/20		<u>Amount</u> 1,071.77	<u>Discount</u>	<u>Retention</u>	<u>PPS</u>	
207875	3/09/2020	TENNANT AU	STRALIA							662.75
	\$APINVCE	<u>Invoice Number</u> 917236929	<u>Payment Details</u> CYCLONE FAN + BEARING	GS FOR COOL	NG HOPPE	<u>Amount</u> 662.75	<u>Discount</u>	<u>Retention</u>	<u>PPS</u>	
207876	3/09/2020	TOWN OF VIC	TORIA PARK							15,402.36
	\$APINVCE	<u>Invoice Number</u> 030920	Payment Details PARKING FEE COLLECTIO	DN19/8/20-26/8/	20	<u>Amount</u> 15,402.36	<u>Discount</u>	<u>Retention</u>	<u>PPS</u>	
207877	3/09/2020	ULTIMO CATI	ERING & EVENTS PTY LTD							831.16
	\$APINVCE \$APINVCE	<u>Invoice Number</u> 00409748 00409749	Payment Details COP CATERING SUPPLIES COP CATERING SUPPLIES			<u>Amount</u> 94.16 737.00	<u>Discount</u>	<u>Retention</u>	<u>PPS</u>	

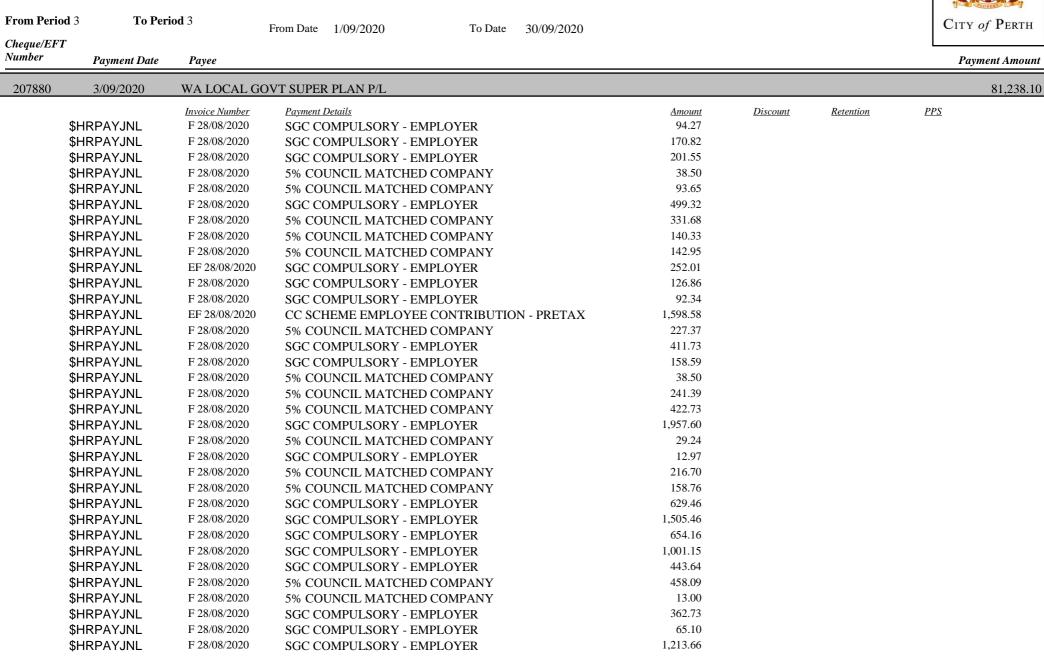


MUNICIPAL FUND

From Perio		iod 3	From Date 1/09/2020	To Date 30/09/2020				Сіту	of Perth
Cheque/EF Number	Payment Date	Payee						Pa	yment Amount
207878	3/09/2020	THE DEPARTN	MENT OF FIRE & EMERGENCY	ľ					22,091.16
		Invoice Number	Payment Details		<u>Amount</u>	<u>Discount</u>	<u>Retention</u>	<u>PPS</u>	
	\$APINVCE	52872	VARIOUS SITES - FIRE AL	ARM ANNUAL MONITO	1,840.93				
	\$APINVCE	52721	VARIOUS SITES - FIRE AL	ARM ANNUAL MONITO	1,840.93				
	\$APINVCE	53718	VARIOUS SITES - FIRE AL	ARM ANNUAL MONITO	1,840.93				
	\$APINVCE	52086	VARIOUS SITES - FIRE AL	ARM ANNUAL MONITO	1,840.93				
	\$APINVCE	52139	VARIOUS SITES - FIRE AL	ARM ANNUAL MONITO	1,840.93				
	\$APINVCE	52387	VARIOUS SITES - FIRE AL	ARM ANNUAL MONITO	1,840.93				
	\$APINVCE	52471	VARIOUS SITES - FIRE AL	ARM ANNUAL MONITO	1,840.93				
	\$APINVCE	52843	VARIOUS SITES - FIRE AL	ARM ANNUAL MONITO	1,840.93				
	\$APINVCE	52276	VARIOUS SITES - FIRE AL	ARM ANNUAL MONITO	1,840.93				
	\$APINVCE	52036	VARIOUS SITES - FIRE AL	ARM ANNUAL MONITO	1,840.93				
	\$APINVCE	52052	VARIOUS SITES - FIRE AL	ARM ANNUAL MONITO	1,840.93				
	\$APINVCE	55373	VARIOUS SITES - FIRE AL	ARM ANNUAL MONITO	1,840.93				
207879	3/09/2020	WA HINO SAL	ES & SERVICES						1,031.30
	\$APINVCE	<u>Invoice Number</u> HTFS131771	<u>Payment Details</u> FAULT P20CF ON DASH AI	ND SERVICE REQUIRED	<u>Amount</u> 1,031.30	<u>Discount</u>	<u>Retention</u>	<u>PPS</u>	

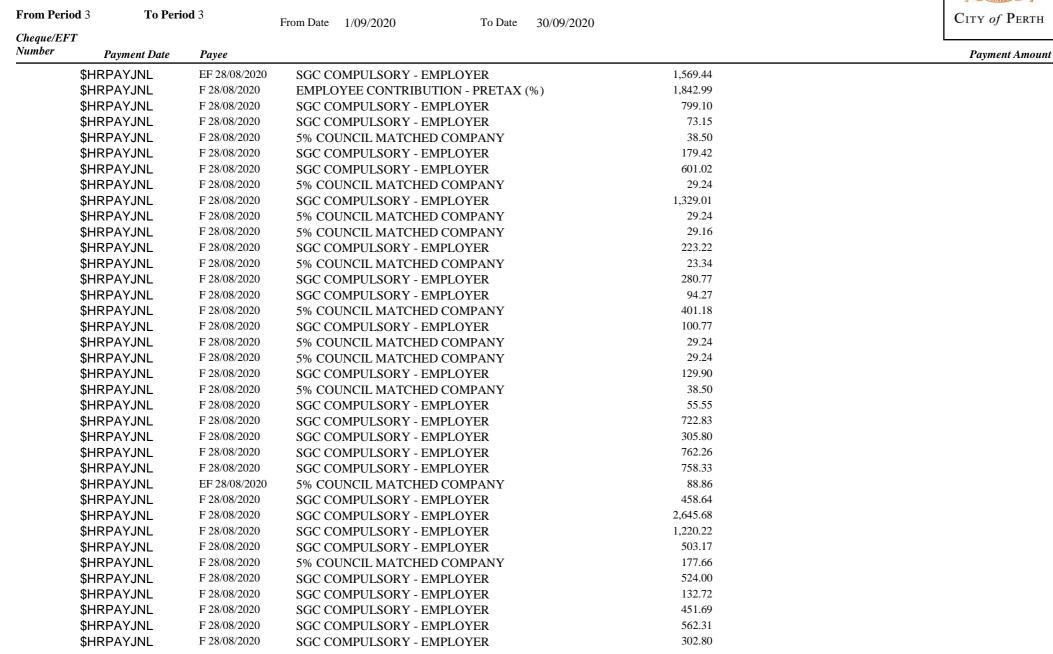


MUNICIPAL FUND



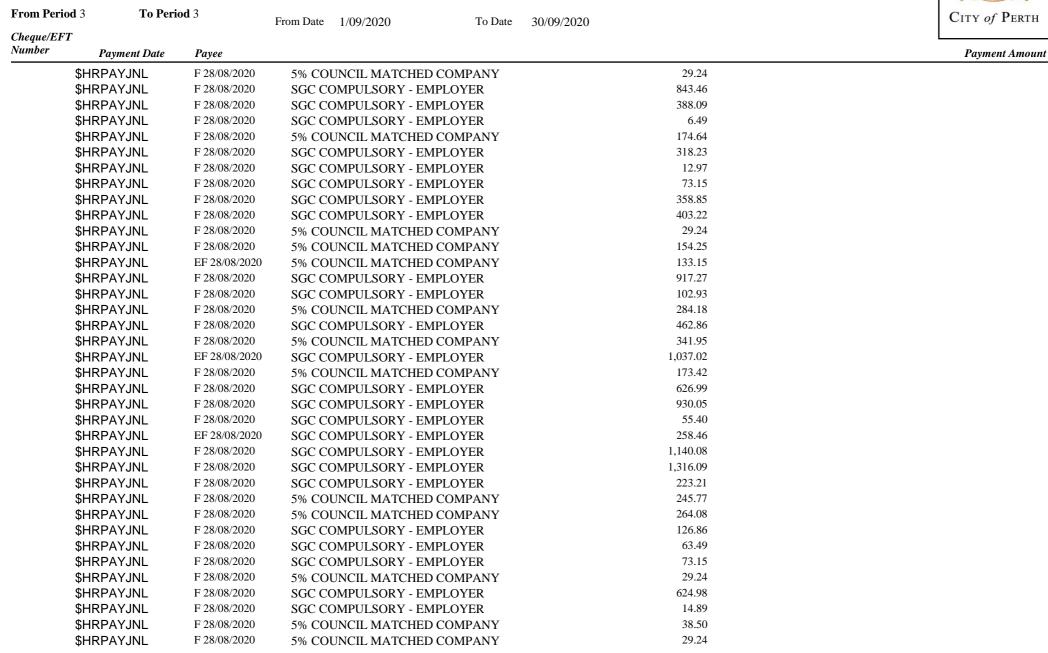


MUNICIPAL FUND



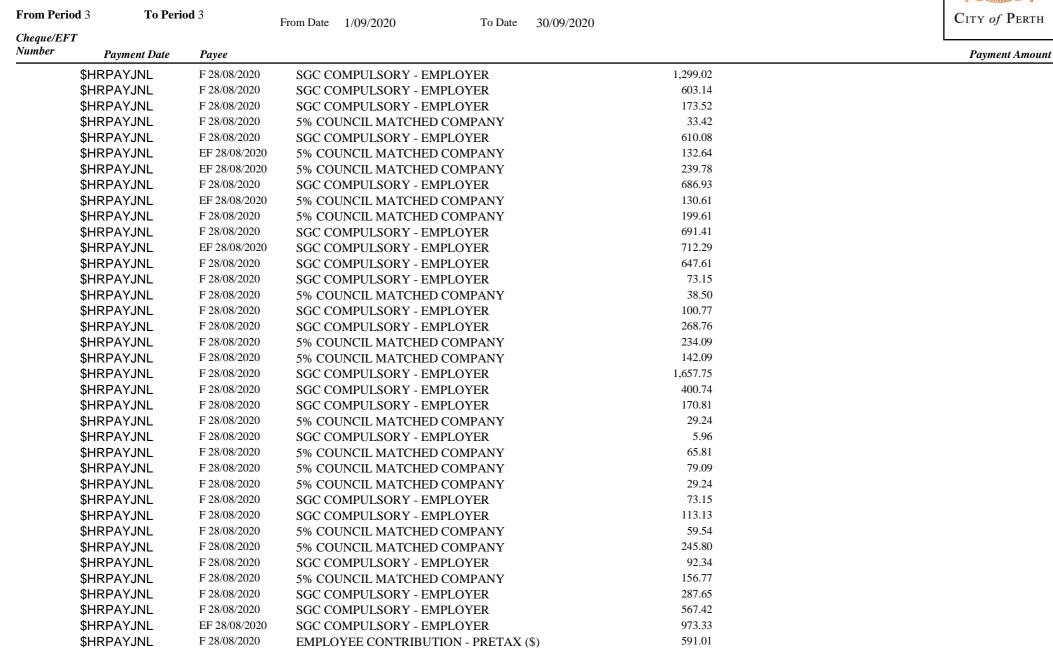


MUNICIPAL FUND



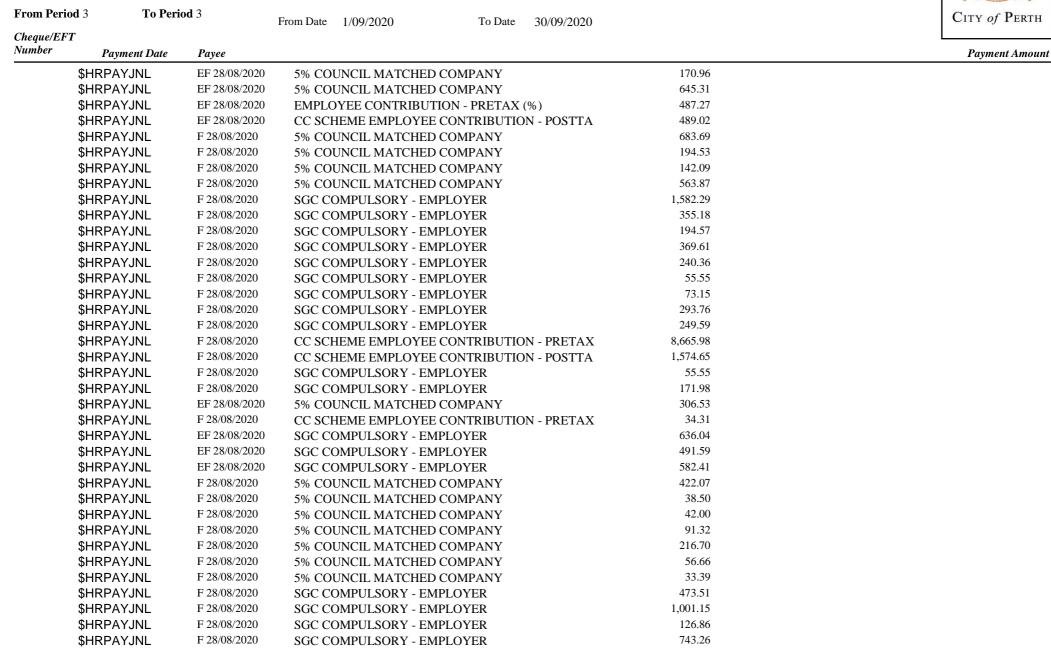


MUNICIPAL FUND





MUNICIPAL FUND





MUNICIPAL FUND

From Perio	od 3 To Per	iod 3	From Date 1/09/2020 To Date 30/09/2020				C	TY of Perth
Cheque/EF2 Number	T Payment Date	Payee						Payment Amount
	\$HRPAYJNL \$HRPAYJNL \$HRPAYJNL	F 28/08/2020 F 28/08/2020 F 28/08/2020	SGC COMPULSORY - EMPLOYER SGC COMPULSORY - EMPLOYER SGC COMPULSORY - EMPLOYER	783.24 1,181.88 248.32				
207881	3/09/2020	WEST AUSTRAL	LIAN LOCAL GOVERNMENT ASSOC					62,149.67
	\$APINVCE	<u>Invoice Number</u> I3083532	Payment Details WALGA MEMBERSHIP AND SUBSCRIPTIONS FOR 2	<u>Amount</u> 62,149.67	<u>Discount</u>	<u>Retention</u>	<u>PPS</u>	
207882	3/09/2020	WESTERN POW	ER					127,018.00
	\$APINVCE	<u>Invoice Number</u> CORPB0501636	Payment Details WELLINGTON SQUARE ENHANCEMENT	<u>Amount</u> 127,018.00	<u>Discount</u>	<u>Retention</u>	<u>PPS</u>	
207883	3/09/2020	KATE & KEVIN	TAYLOR					120.00
	\$APINVCE	<u>Invoice Number</u> 09062020	<u>Payment Details</u> HEALTHY LIFESTYLE - K TAYLOR	<u>Amount</u> 120.00	<u>Discount</u>	<u>Retention</u>	<u>PPS</u>	
207884	3/09/2020	DAVID WHITE						515.00
	\$APINVCE	<u>Invoice Number</u> 01123696	<u>Payment Details</u> PARKING CARD 01123696 REFUND	<u>Amount</u> 515.00	<u>Discount</u>	<u>Retention</u>	<u>PPS</u>	
207885	3/09/2020	AARON JOEL E	MERY					120.00
	\$APINVCE	<u>Invoice Number</u> 170620	<u>Payment Details</u> HEALTHY LIFESTYLE PAYMENT	<u>Amount</u> 120.00	<u>Discount</u>	<u>Retention</u>	<u>PPS</u>	
207886	3/09/2020	ROBERTO COLA	ALILLO					120.00
	\$APINVCE	<u>Invoice Number</u> 220520	<u>Payment Details</u> HEALTHY LIFESTYLE PAYMENT	<u>Amount</u> 120.00	<u>Discount</u>	<u>Retention</u>	<u>PPS</u>	
207887	3/09/2020	TECK-HIN TAN						120.00
	\$APINVCE	<u>Invoice Number</u> 150720	<u>Payment Details</u> HEALTHY LIFESTYLE PAYMENT	<u>Amount</u> 120.00	<u>Discount</u>	<u>Retention</u>	<u>PPS</u>	
207888	3/09/2020	CARROL ANN E	DEAN					127.95
	\$APINVCE	<u>Invoice Number</u> 280820	Payment Details FOOTCARE MNGMNT PROGRAMME	<u>Amount</u> 127.95	<u>Discount</u>	<u>Retention</u>	<u>PPS</u>	

Ne -----

From Perio Cheque/EFI		iod 3	From Date 1/09/2020 To Date 30/09/2020					TY of PERTH
Number	Payment Date	Payee					1	Payment Amount
207889	3/09/2020	ROSS WOOD						120.00
	\$APINVCE	<u>Invoice Number</u> 220620	Payment Details HEALTHY LIFESTYLE PAYMENT	<u>Amount</u> 120.00	<u>Discount</u>	<u>Retention</u>	<u>PPS</u>	
207890	3/09/2020	PERTH THEA	TRE TRUST					186.00
	\$APINVCE	<u>Invoice Number</u> OB20201157	Payment Details REFUND OF ROAD CLOSURE FEE OB-2020/1157	<u>Amount</u> 186.00	<u>Discount</u>	<u>Retention</u>	<u>PPS</u>	
207891	3/09/2020	WEST AUSTR	ALIAN OPERA					435.25
	\$APINVCE	<u>Invoice Number</u> 5000666	Payment Details BOND REFUND 244086	<u>Amount</u> 435.25	<u>Discount</u>	<u>Retention</u>	<u>PPS</u>	
207892	3/09/2020	SEAN MAYS						100.00
	\$APINVCE	<u>Invoice Number</u> 240820	Payment Details REFUND OF ABERDEEN GARAGE PARKING PERMIT	<u>Amount</u> 100.00	<u>Discount</u>	<u>Retention</u>	<u>PPS</u>	
207893	3/09/2020	FIONA TRAN						9.50
	\$APINVCE	<u>Invoice Number</u> 260820	<u>Payment Details</u> PARKING TICKET REFUND - ROE ST CAR PARK	<u>Amount</u> 9.50	<u>Discount</u>	<u>Retention</u>	<u>PPS</u>	
207894	3/09/2020	DYLAN LARC	CHET					120.00
	\$APINVCE	<u>Invoice Number</u> 180720	<u>Payment Details</u> HEALTHY LIFESTYLE PAYMENT	<u>Amount</u> 120.00	<u>Discount</u>	<u>Retention</u>	<u>PPS</u>	
207895	3/09/2020	JENELLE WIN	INETT					120.00
	\$APINVCE	<u>Invoice Number</u> 200820	<u>Payment Details</u> HEALTHY LIFESTYLE PAYMENT	<u>Amount</u> 120.00	<u>Discount</u>	<u>Retention</u>	<u>PPS</u>	
207896	3/09/2020	JOSHUA WEB	B					59.95
	\$CANCHQ	<u>Invoice Number</u> 207896	Payment Details BWA	<u>Amount</u> 59.95	<u>Discount</u>	<u>Retention</u>	<u>PPS</u>	
207897	3/09/2020	SHARMISTHA	A SAHA & BISWOJET BOSE					120.00
	\$APINVCE	<u>Invoice Number</u> 300820	<u>Payment Details</u> HEALTHY LIFESTYLE PAYMENT	<u>Amount</u> 120.00	<u>Discount</u>	<u>Retention</u>	<u>PPS</u>	

MUNICIPAL FUND

From Period Cheque/EFT		od 3	From Date 1/09/2020	To Date	30/09/2020					TY of Perth
Number	Payment Date	Payee							i	Payment Amount
207898	3/09/2020	WILLAM A GR	ASSO & CL GRASSO							87.99
	\$APINVCE	<u>Invoice Number</u> 270820	<u>Payment Details</u> HEALTHY LIFESTYLE P	AYMENT		<u>Amount</u> 87.99	<u>Discount</u>	<u>Retention</u>	<u>PPS</u>	
207899	3/09/2020	BLAKE HUMB	LE							120.00
	\$APINVCE	<u>Invoice Number</u> 020820	<u>Payment Details</u> HEALTHY LIFESTYLE P	AYMENT		<u>Amount</u> 120.00	<u>Discount</u>	<u>Retention</u>	<u>PPS</u>	
207900	3/09/2020	DANIEL & SAN	NDRA HIGH							120.00
	\$APINVCE	<u>Invoice Number</u> 180820	<u>Payment Details</u> HEALTHY LIFESTYLE P	AYMENT		<u>Amount</u> 120.00	<u>Discount</u>	<u>Retention</u>	<u>PPS</u>	
207901	3/09/2020	DARREN & KI	M UNWIN							120.00
	\$APINVCE	<u>Invoice Number</u> 240720	<u>Payment Details</u> HEALTHY LIFESTYLE P	AYMENT		<u>Amount</u> 120.00	<u>Discount</u>	<u>Retention</u>	<u>PPS</u>	
207902	3/09/2020	G APPU & A G	OVINDARAJAN							120.00
	\$APINVCE	<u>Invoice Number</u> 100820	<u>Payment Details</u> HEALTHY LIFESTYLE P	AYMENT		<u>Amount</u> 120.00	<u>Discount</u>	<u>Retention</u>	<u>PPS</u>	
207903	3/09/2020	K & L FRETWE	ELL							120.00
	\$APINVCE	<u>Invoice Number</u> 20082020	<u>Payment Details</u> HEALTHY LIFESTYLE P	AYMENT		<u>Amount</u> 120.00	<u>Discount</u>	<u>Retention</u>	<u>PPS</u>	
207904	3/09/2020	MICHAEL MER	RENDA							120.00
	\$APINVCE	<u>Invoice Number</u> 250820	<u>Payment Details</u> HEALTHY LIFESTYLE P	AYMENT		<u>Amount</u> 120.00	<u>Discount</u>	<u>Retention</u>	<u>PPS</u>	
207905	3/09/2020	MICHAEL PAS	QUALE							120.00
	\$APINVCE	<u>Invoice Number</u> 030820	<u>Payment Details</u> HEALTHY LIFESTYLE P	AYMENT		<u>Amount</u> 120.00	<u>Discount</u>	<u>Retention</u>	<u>PPS</u>	
207906	3/09/2020	NICOLE REICH	IERT							120.00
	\$APINVCE	<u>Invoice Number</u> 100620	<u>Payment Details</u> HEALTHY LIFESTYLE P	PAYMENT		<u>Amount</u> 120.00	<u>Discount</u>	<u>Retention</u>	<u>PPS</u>	

VIII

From Perio Cheque/EFT		iod 3	From Date 1/09/2020	To Date	30/09/2020				сı Сı	TY of Perth
Number	Payment Date	Payee								Payment Amount
207907	3/09/2020	ERIN SANDER	S							110.00
	\$APINVCE	<u>Invoice Number</u> 220720	<u>Payment Details</u> OPTICAL BENEFIT PAYMEN	Т		<u>Amount</u> 110.00	<u>Discount</u>	<u>Retention</u>	<u>PPS</u>	
207908	3/09/2020	RHONDA BRA	DDOCK							120.00
	\$APINVCE	<u>Invoice Number</u> 100820	<u>Payment Details</u> HEALTHY LIFESTYLE PAYM	IENT		<u>Amount</u> 120.00	<u>Discount</u>	<u>Retention</u>	<u>PPS</u>	
207909	3/09/2020	ROBERT O'SHI	EA							120.00
	\$APINVCE	<u>Invoice Number</u> 250420	<u>Payment Details</u> HEALTHY LIFESTYLE PAYM	IENT		<u>Amount</u> 120.00	<u>Discount</u>	<u>Retention</u>	<u>PPS</u>	
207910	3/09/2020	ROBIN & LOU	ISE DAVIES							120.00
	\$APINVCE	<u>Invoice Number</u> 200820	<u>Payment Details</u> HEALTHY LIFESTYLE PAYM	IENT		<u>Amount</u> 120.00	<u>Discount</u>	<u>Retention</u>	<u>PPS</u>	
207911	3/09/2020	STEVEN MCD	OUGALL							120.00
	\$APINVCE	<u>Invoice Number</u> 060820	<u>Payment Details</u> HEALTHY LIFESTYLE PAYM	IENT		<u>Amount</u> 120.00	<u>Discount</u>	<u>Retention</u>	<u>PPS</u>	
207912	3/09/2020	THOMAS M GI	EORGE & TIFFANY J GEORGE							120.00
	\$CANCHQ	<u>Invoice Number</u> 207912	<u>Payment Details</u> BWA			<u>Amount</u> 120.00	<u>Discount</u>	<u>Retention</u>	<u>PPS</u>	
207913	3/09/2020	D K GERICKE								120.00
	\$APINVCE	<u>Invoice Number</u> 020920	<u>Payment Details</u> HEALTHY LIFESTYLE PAYM	IENT		<u>Amount</u> 120.00	<u>Discount</u>	<u>Retention</u>	<u>PPS</u>	
207914	3/09/2020	TIJAH MARIE	COLLERAN							120.00
	\$APINVCE	<u>Invoice Number</u> 310820	<u>Payment Details</u> HEALTHY LIFESTYLE PAYM	IENT		<u>Amount</u> 120.00	<u>Discount</u>	<u>Retention</u>	<u>PPS</u>	
207915	3/09/2020	TRELAWNEY	WILLIAMS							120.00
	\$APINVCE	<u>Invoice Number</u> 25082020	<u>Payment Details</u> HEALTHY LIFESTYLE PAYM	IENT		<u>Amount</u> 120.00	<u>Discount</u>	<u>Retention</u>	<u>PPS</u>	



From Perio Cheque/EFT		iod 3	From Date 1/09/2020 To Date 30/09/2020				C	ITY of PERTH
Number	Payment Date	Payee						Payment Amount
207916	3/09/2020	MONIKA CHOP	PRA					120.00
	\$APINVCE	<u>Invoice Number</u> 110820	<u>Payment Details</u> HEALTHY LIFESTYLE PAYMENT	<u>Amount</u> 120.00	<u>Discount</u>	<u>Retention</u>	<u>PPS</u>	
207917	10/09/2020	CTI5 PTY LTD						5,681.85
	\$APINVCE \$APINVCE	<u>Invoice Number</u> 01068914 01068932	Payment Details COIN COLLECTION FROM TICKET MACHINES 202 COIN COLLECTION FEES FOR CITIPLACE REST	<u>Amount</u> 5,302.81 495.00	<u>Discount</u> 106.06 9.90	<u>Retention</u>	<u>PPS</u>	
					115.96			
207918	10/09/2020	ABLE WESTCH	EM(BORVEK PTY LTD)					166.06
	\$APINVCE	<u>Invoice Number</u> 534513	Payment Details STORE STOCK	<u>Amount</u> 166.06	<u>Discount</u>	<u>Retention</u>	<u>PPS</u>	
207919	10/09/2020	BIDFOOD WA I	PTY LTD					3,141.61
	\$APINVCE \$APINVCE \$APINVCE \$APINVCE \$APINVCE \$APINVCE	<u>Invoice Number</u> I50145860.PER I50167326.PER I50167325.PER I50159548.PER I50178042.PER I50191063.PER	Payment Details CATERING SUPPLIES FOR CITIPLACE COMMUNIT CATERING SUPPLIES FOR CITIPLACE COMMUNIT CATERING SUPPLIES FOR CITIPLACE COMMUNIT CATERING SUPPLIES FOR CITIPLACE COMMUNIT CATERING SUPPLIES FOR CITIPLACE COMMUNIT	<u>Amount</u> 1,111.61 454.71 355.64 423.52 281.83 514.30	<u>Discount</u>	<u>Retention</u>	<u>PPS</u>	
207920	10/09/2020	RORIE SPARE						1,189.25
	\$APINVCE	<u>Invoice Number</u> 174	<u>Payment Details</u> CSA AND PARKING SERVICE ANNUAL CAMERA CL	<u>Amount</u> 1,189.25	<u>Discount</u>	<u>Retention</u>	<u>PPS</u>	
207921	10/09/2020	OOH!MEDIA ST	IREET FURNITURE PTY LTD (ADSHEL)					9,120.22
	\$APINVCE	<u>Invoice Number</u> M13282	Payment Details MAINTENANCE OF 4 NON-AD BUS SHELTERS FOR	<u>Amount</u> 9,120.22	<u>Discount</u>	<u>Retention</u>	<u>PPS</u>	
207922	10/09/2020	EMPIRED LIMI	TED					1,578.50
	\$APINVCE	<u>Invoice Number</u> 45488	<u>Payment Details</u> LAST INVOICE FOR PROJECT.	<u>Amount</u> 1,578.50	<u>Discount</u>	<u>Retention</u>	<u>PPS</u>	

MUNICIPAL FUND

From Period		iod 3	From Date 1/09/2020 To Date 30/09/2020					Y of Perth
Cheque/EFT Number	Payment Date	Payee					P	ayment Amount
207923	10/09/2020	LOCK STOCK	AND FARRELL LOCKSMITH PTY LTD					969.00
	\$APINVCE	<u>Invoice Number</u> 2,009,183	Payment Details STORES STOCK	<u>Amount</u> 969.00	<u>Discount</u>	<u>Retention</u>	<u>PPS</u>	
207924	10/09/2020	INTERFLOW P	TY LTD					72,859.79
	\$APINVCE \$APINVCE	<u>Invoice Number</u> 00000002161 000000021619	<u>Payment Details</u> HILL ST - ROYAL TO TERRACE RELINING STAG DRAINAGE BENNETT ST RELINING STAGE 2 - R	<u>Amount</u> 34,978.97 37,880.82	<u>Discount</u>	<u>Retention</u>	<u>PPS</u>	
207925	10/09/2020	DESIGN EDGE						935.00
	\$APINVCE	<u>Invoice Number</u> 12168	Payment Details SUPPLY OF • CUTTING 50 SIGN BLANKS 450 X	<u>Amount</u> 935.00	<u>Discount</u>	<u>Retention</u>	<u>PPS</u>	
207926	10/09/2020	THYSSENKRU	PP ELEVATOR AUSTRALIA PTY LTD					20,329.27
	\$APINVCE \$APINVCE \$APINVCE \$APINVCE \$APINVCE \$APINVCE \$APINVCE \$APINVCE \$APINVCE \$APINVCE \$APINVCE \$APINVCE \$APINVCE	<u>Invoice Number</u> 8067110239 8067110237 8060004742 8067110235 8067110241 8067110233 8067110244 8067110244 8067110229 8067110243 8067110243 8067109758 GLOBAL AUTO	Payment Details LIFT AND ESCALATOR MAINTENANCE SERVICES LIFT AND ESCALATOR MAINTENANCE SERVICES CITIPLACE, ROE STREET & PIER STREET LIFT LIFT AND ESCALATOR MAINTENANCE SERVICES LIFT AND ESCALATOR MAINTENANCE SERVICES REACTIVE LIFT AND ESCALATOR MAINTENANCE SERVICES REACTIVE LIFT AND ESCALATOR MAINTENANCE SERVICES LIFT AND ESCALATOR MAINTENANCE SERVICES DCOAT PTY LTD	<u>Amount</u> 1,715.31 1,261.70 4,898.30 1,289.29 1,719.82 2,137.42 745.80 1,575.08 996.90 2,455.13 1,068.71 465.81	<u>Discount</u>	<u>Retention</u>	<u>PPS</u>	260.49
207927	10/09/2020							260.49
	\$APINVCE	Invoice Number SINV390897	<u>Payment Details</u> SUPPLY 1 X AXA1250000616 DX46 DUXONE 2K	<u>Amount</u> 260.49	<u>Discount</u>	<u>Retention</u>	<u>PPS</u>	
207928	10/09/2020	ALINTA SALES	S PTY LTD					799.65
	\$APINVCE	<u>Invoice Number</u> 804003079	<u>Payment Details</u> 567 HAY ST PERTH	<u>Amount</u> 799.65	<u>Discount</u>	<u>Retention</u>	<u>PPS</u>	



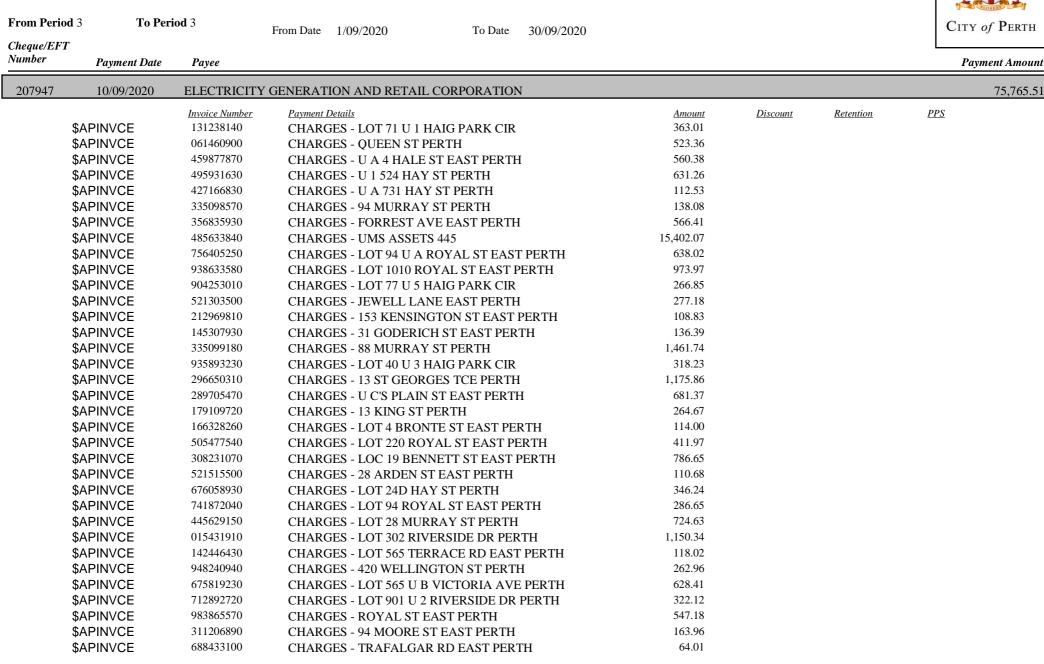
From Perio Cheque/EFT Number	T		From Date 1/09/2020 To Date 30/09/2020					Y of PERTH
	Payment Date	Payee					Pc	iyment Amount
207929	10/09/2020	ECOLO WA						500.50
	\$APINVCE \$APINVCE	<u>Invoice Number</u> 00015626 00015656	<u>Payment Details</u> FORREST PLACE LOADING DOCK BIN ROOM ODOU FORREST PLACE LOADING DOCK BIN ROOM ODOU	<u>Amount</u> 250.25 250.25	<u>Discount</u>	<u>Retention</u>	<u>PPS</u>	
207930	10/09/2020	ACCESS BRIG	CKPAVING CO					4,327.09
	\$APINVCE	<u>Invoice Number</u> 00270828	<u>Payment Details</u> EMERGENCY WORKS POTHOLE REPAIR BUS LANE	<u>Amount</u> 4,415.40	<u>Discount</u> 88.31 88.31	<u>Retention</u>	<u>PPS</u>	
207931	10/09/2020	SUNNY INDU	JSTRIAL BRUSHWARE					1,347.38
	\$APINVCE	<u>Invoice Number</u> 00022242	<u>Payment Details</u> WEEKLY BRUSHES FOR ROAD AND SMALL	<u>Amount</u> 1,347.38	<u>Discount</u>	<u>Retention</u>	<u>PPS</u>	
207932	10/09/2020	EOS ELECTR	OS ELECTRICAL					
	\$APINVCE \$APINVCE \$APINVCE \$APINVCE \$APINVCE	<u>Invoice Number</u> 00013368 00013426 00013404 00013358 00013326	Payment Details ELECTRICAL MAINTENANCE OF STREET LIGHTS ELECTRICAL MAINTENANCE OF STREET LIGHTS ELECTRICAL MAINTENANCE OF STREET LIGHTS ELECTRICAL MAINTENANCE OF STREET LIGHTS ELECTRICAL MAINTENANCE OF STREET LIGHTS	<u>Amount</u> 1,749.79 331.63 67.65 1,505.08 440.00	<u>Discount</u>	<u>Retention</u>	<u>PPS</u>	
207933	10/09/2020	JAMES BENN	IETT PTY LTD					5,182.54
	\$APINVCE \$APINVCE \$APINVCE \$APINVCE \$APINVCE \$APINVCE \$APINVCE \$APINVCE \$APINVCE \$APINVCE \$APINVCE \$APINVCE	Invoice Number 4727910 4727909 4727775 4727773 4727772 4727896 4727892 4727892 4727774 4727900 4727895 4727903 4727903 4727899	Payment Details LIBRARY STOCK PURCHASES OF ASSORTED BOOK LIBRARY STOCK PURCHASES OF ASSORTED BOOK E-BOOKS PER AXIS FOR YPS ASSORTED E-BOOKS - PER AXS ASSORTED E-BOOKS - PER AXS LIBRARY STOCK PURCHASES OF ASSORTED BOOK LIBRARY STOCK PURCHASES OF ASSORTED BOOK E-BOOKS PER AXIS FOR YPS LIBRARY STOCK PURCHASES OF ASSORTED BOOK LIBRARY STOCK PURCHASES OF ASSORTED BOOK LIBRARY STOCK PURCHASES OF ASSORTED BOOK LIBRARY STOCK PURCHASES OF ASSORTED BOOK	Amount 122.12 694.39 269.85 261.08 803.63 34.47 526.36 1,025.69 257.63 614.42 196.45 376.45	<u>Discount</u>	<u>Retention</u>	<u>PPS</u>	



Payment l	Details by In	nvoice	MUNICIPAL FUND				Vé	I
From Period 3	To Peri	od 3						Y of Perth
Cheque/EFT Number	Payment Date	Payee	From Date 1/09/2020 To Date 30/09/2020					ayment Amount
207934	10/09/2020	HILARY NORM	A EVERARD					120.00
		Invoice Number	Payment Details	Amount	<u>Discount</u>	<u>Retention</u>	<u>PPS</u>	
\$4	APINVCE	10/2020	TUESDAY MORNING SHOW - 11/08/2020 - HILA	120.00				
207935	10/09/2020	GILMOUR & JO	OSTE ELECTRICAL					9,195.08
		Invoice Number	Payment Details	Amount	Discount	<u>Retention</u>	<u>PPS</u>	
	APINVCE	INV-9945	ELECTRICAL MAINTENANCE FOR STREET LIGHTI	278.03				
	APINVCE	INV-9859	ELECTRICAL MAINTENANCE FOR STREET LIGHTI	966.10				
	APINVCE	INV-10041	VARIOUS SITES - UNPLANNED ELECTRICAL MAI	192.50				
	APINVCE	INV-9176	ELECTRICAL MAINTENANCE FOR STREET LIGHTI	113.08				
	APINVCE	INV-10044	VARIOUS SITES - UNPLANNED ELECTRICAL MAI	860.41				
	APINVCE	INV-9914	ELECTRICAL MAINTENANCE FOR STREET LIGHTI	789.68				
	APINVCE	INV-10027	ELECTRICAL MAINTENANCE FOR STREET LIGHTI	167.96				
	APINVCE	INV-9915	ELECTRICAL MAINTENANCE FOR STREET LIGHTI	158.95				
	APINVCE	INV-9917	ELECTRICAL MAINTENANCE FOR STREET LIGHTI	134.96				
	APINVCE	INV-9916	ELECTRICAL MAINTENANCE FOR STREET LIGHTI	748.00				
	APINVCE	INV-9830	ELECTRICAL MAINTENANCE FOR STREET LIGHTI	1,663.36				
	APINVCE	INV-10028	ELECTRICAL MAINTENANCE FOR STREET LIGHTI	177.05				
	APINVCE	INV-10116	ELECTRICAL MAINTENANCE FOR STREET LIGHTI	771.07				
	APINVCE	INV-8839	GILMOUR ATTENDED TO POWER FAULT TO	220.00				
	APINVCE	INV-10029	ELECTRICAL MAINTENANCE FOR STREET LIGHTI	809.93				
	APINVCE	INV-9943	ELECTRICAL MAINTENANCE FOR STREET LIGHTI	594.00				
\$A	APINVCE	INV-10030	ELECTRICAL MAINTENANCE FOR STREET LIGHTI	550.00				
207936	10/09/2020	TRUGRADE PT	Y LTD					3,174.60
ሱ ለ	APINVCE	<u>Invoice Number</u> 00021564	Payment Details	<u>Amount</u> 3,174.60	<u>Discount</u>	<u>Retention</u>	<u>PPS</u>	
207937	10/09/2020		STORES STOCK E DIGITAL SOLUTIONS	5,174.00				171.05
201931	10/09/2020	IMAGE SOURCE	E DIGITAL SOLUTIONS					171.05
\$A	APINVCE	<u>Invoice Number</u> 453198	<u>Payment Details</u> FLOOR DECALS FOR CITIZENSHIP 26 AUGUST 2	<u>Amount</u> 171.05	<u>Discount</u>	<u>Retention</u>	<u>PPS</u>	
207938	10/09/2020	WINDCAVE PT	Y LTD T/AS PAYMENT EXPRESS AUSTRALIA					47,016.70
\$A	APINVCE APINVCE	<u>Invoice Number</u> 1563616 1563615	<u>Payment Details</u> MONTHLY SERVICE FEE FOR EFTPOS MACHINE A CARD TRANSACTION FEE 2020-21	<u>Amount</u> 94.18 46,922.52	<u>Discount</u>	<u>Retention</u>	<u>PPS</u>	

From Period Cheque/EFT	3 To Peri	iod 3	From Date 1/09/2020 To Date 30/09/2020				1000	Y of PERTH		
Number	Payment Date	Payee					Р	ayment Amount		
207939	10/09/2020	GJK FACILITY	SERVICES					247.50		
	\$APINVCE	<u>Invoice Number</u> 387397	Payment Details CAR PARK REACTIVE MAINTENANCE FOR 2020/2	<u>Amount</u> 247.50	<u>Discount</u>	<u>Retention</u>	<u>PPS</u>			
207940	10/09/2020	JAPANESE TRU	APANESE TRUCK & BUS SPARES PTY LTD							
	\$APINVCE	<u>Invoice Number</u> 378734	<u>Payment Details</u> TRANSMISSION OIL FOR LARGE ISUZU / HINO	<u>Amount</u> 704.00	<u>Discount</u>	<u>Retention</u>	<u>PPS</u>			
207941	10/09/2020	LIGHTSPEED C	COMMUNICATIONS AUSTRALIA PTY LTD T/AS					26,182.11		
\$	\$APINVCE	<u>Invoice Number</u> 86904	Payment Details WELLINGTON SQUARE ENHANCEMENT - FIBRE OP	<u>Amount</u> 26,182.11	<u>Discount</u>	<u>Retention</u>	<u>PPS</u>			
207942	10/09/2020	ARUP						17,081.26		
\$	\$APINVCE	<u>Invoice Number</u> 39-200374	Payment Details ROE ST ENHANCEMENT PROJECT - DETAILED DE	<u>Amount</u> 17,081.26	<u>Discount</u>	<u>Retention</u>	<u>PPS</u>			
207943	10/09/2020	WHEN ADAM I	MET EVE					360.00		
\$	\$APINVCE	<u>Invoice Number</u> INV-COP026	Payment Details GRAPHIC DESIGN - 20-228 REGULATION 18	<u>Amount</u> 360.00	<u>Discount</u>	<u>Retention</u>	<u>PPS</u>			
207944	10/09/2020	MSS SECURITY	Y PTY LTD					2,938.90		
	\$APINVCE	<u>Invoice Number</u> 70403196	Payment Details MSS SECURITY TILL 30TH SEPTEMBER 2020	<u>Amount</u> 2,938.90	<u>Discount</u>	<u>Retention</u>	<u>PPS</u>			
207945	10/09/2020	DEPARTMENT	OF MINES INDUSTRY REGULATION AND					21,749.76		
	\$APINVCE	<u>Invoice Number</u> 01092020	Payment Details BLDNG SERVICE LEVY-AUG 20 LESS AGNTS FEE	<u>Amount</u> 21,749.76	<u>Discount</u>	<u>Retention</u>	<u>PPS</u>			
207946	10/09/2020	KODAK ALAR	IS AUSTRALIA PTY LTD					2,464.00		
\$	\$APINVCE	<u>Invoice Number</u> AUP000005269	<u>Payment Details</u> KODAK 13200 A3 DESKTOP SCANNER ROW – CON	<u>Amount</u> 2,464.00	<u>Discount</u>	<u>Retention</u>	<u>PPS</u>			

MUNICIPAL FUND





Payment	t Details by Iı	nvoice	MUNICIPAL FUND				¥	T
From Period	13 To Per	iod 3	From Date 1/09/2020 To Date 30/09/2020				Сіту	of Perth
Cheque/EFT Number	Payment Date	Payee					Pa	yment Amount
	\$APINVCE	333902430	CHARGES - 42 MOORE ST EAST PERTH	114.29			•	,
	\$APINVCE	998988810	CHARGES - LOT 77 U 4 HAIG PARK CIR	368.47				
	\$APINVCE	264901570	CHARGES - 9 SAUNDERS ST EAST PERTH	193.52				
	\$APINVCE	128191510	CHARGES - LOT 0 MURRAY ST PERTH	682.07				
	\$APINVCE	799907750	CHARGES - LOT 8 ROYAL ST EAST PERTH	129.79				
:	\$APINVCE	815438830	CHARGES - LOT 70 U 2 HAIG PARK CIR	151.45				
	\$APINVCE	847854270	CHARGES - STREETLIGHTS 1,831	42,997.05				
:	\$APINVCE	730752590	CHARGES - 262 HAY ST EAST PERTH	189.96				
	\$APINVCE	431845470	CHARGES - LOT 483 U 1 TERRACE RD PERTH	300.88				
207948	10/09/2020	BLACKWOOI	DS ATKINS					534.34
		Invoice Number	Payment Details	Amount	Discount	Retention	PPS	
	\$APINVCE	PE0100XI	SUPPLY 1 X REEL HOSE RETRACTA RACR AIR G	431.20				
:	\$APINVCE	PE3361XJ	STORE STOCK	52.37				
:	\$APINVCE	PE9162XI	SUPPLY OF 5 X P/N 05426356 EYEBOLT COLLA	50.77				
207949	10/09/2020	AUSTRALIAN	I HVAC SERVICES					1,270.96
		Invoice Number	Payment Details	Amount	Discount	Retention	PPS	
	\$APINVCE	57571	HVAC REACTIVE MAINTENANCE/ QUOTED WORKS	500.96	Discount	<u>Increasion</u>	<u></u>	
	\$APINVCE	57559	HVAC REACTIVE MAINTENANCE/ QUOTED WORKS	173.25				
	\$APINVCE	57575	HVAC REACTIVE MAINTENANCE/ QUOTED WORKS	481.25				
	\$APINVCE	57560	HVAC REACTIVE MAINTENANCE/ QUOTED WORKS	115.50				
207950	10/09/2020	JOHN ROY PE	ERRY T/AS THE MUCKY DUCK BUSH BAND					200.00
		Invoice Number	Payment Details	Amount	Discount	Retention	<u>PPS</u>	
:	\$APINVCE	180820	TUESDAY MORNING SHOW - 18/08/2020 - JOHN	200.00	Discount	Metention	<u>115</u>	
207951	10/09/2020	WEST COAST	SPRING WATER PTY LTD T/AS AUSSIE					891.00
		Invoice Number	Payment Details	Amorint	Discount	Patantian	PPS	.,
	\$APINVCE	<u>1681548</u>	<u>Payment Details</u> CAR PARK DRINKING WATER FOR JUNE TO AUGU	<u>Amount</u> 132.00	<u>Discount</u>	<u>Retention</u>	<u>115</u>	
	\$APINVCE	1681546	CAR PARK DRINKING WATER FOR JUNE TO AUGU	132.00				
	\$APINVCE	1681550	CAR PARK DRINKING WATER FOR JUNE TO AUGU	99.00				
	\$APINVCE	1681544	CAR PARK DRINKING WATER FOR JUNE TO AUGU	132.00				
	\$APINVCE	1681547	CAR PARK DRINKING WATER FOR JUNE TO AUGU	132.00				
	\$APINVCE	1681549	CAR PARK DRINKING WATER FOR JUNE TO AUGU	132.00				
	\$APINVCE	1681551	CAR PARK DRINKING WATER FOR JUNE TO AUGU	132.00				
	φ							

From Perio Cheque/EFI	T	iod 3	From Date 1/09/2020 To Date 30/09/2020				Сп	Y of Perth
Number	Payment Date	Payee					I	ayment Amount
207952	10/09/2020	OLEOLOGY						8,376.50
	\$APINVCE	<u>Invoice Number</u> 00016477	Payment Details HALF YEARLY REPLACEMENT OF FILTERS FOR D	<u>Amount</u> 8,376.50	<u>Discount</u>	<u>Retention</u>	<u>PPS</u>	
207953	10/09/2020	C TROLIO & I	TROLIO T/AS RUCK ROVER GENERAL STORE					5,500.00
	\$APINVCE	<u>Invoice Number</u> RR176	<u>Payment Details</u> SMALL BUSINESS GRANT 2019-20 - RUCK ROVE	<u>Amount</u> 5,500.00	<u>Discount</u>	<u>Retention</u>	<u>PPS</u>	
207954	10/09/2020	JB HI-FI GROU	UP PTY LTD T/AS JB HI-FI COMMERCIAL					102.00
	\$APINVCE	<u>Invoice Number</u> BD0227298	Payment Details DEPOT LUNCHROOM APPLIANCE	<u>Amount</u> 102.00	<u>Discount</u>	<u>Retention</u>	<u>PPS</u>	
207955	10/09/2020	DEEP GREEN	CORPORATION PTY LTD					3,640.45
	\$APINVCE \$APINVCE	<u>Invoice Number</u> 22354 22355	<u>Payment Details</u> GREEN WALL MAINTENANCE - LIBRARY AND NOR GREEN WALL MAINTENANCE - LIBRARY AND NOR	<u>Amount</u> 1,289.75 2,350.70	<u>Discount</u>	<u>Retention</u>	<u>PPS</u>	
207956	10/09/2020	DORMAKABA	A AUSTRALIA PTY LTD					251.90
	\$APINVCE	<u>Invoice Number</u> 35WA782648	Payment Details UNPLANNED AUTODOOR MAINTENANCE FOR	<u>Amount</u> 251.90	<u>Discount</u>	<u>Retention</u>	<u>PPS</u>	
207957	10/09/2020	THE TRUSTE	E FOR PT TRUST T/AS PUKUNUI TECHNOLOGY					594.00
	\$APINVCE	<u>Invoice Number</u> INV-212149	Payment Details MOODLE ADMINISTRATOR TRAINING AND	<u>Amount</u> 594.00	<u>Discount</u>	<u>Retention</u>	<u>PPS</u>	
207958	10/09/2020	BUNGAREE L	AUNDRY SERVICES					121.00
	\$APINVCE	<u>Invoice Number</u> 00050536	Payment Details BUNGAREE -COP CATERING LINEN SUPPLY	<u>Amount</u> 121.00	<u>Discount</u>	<u>Retention</u>	<u>PPS</u>	
207959	10/09/2020	BROWNES FC	OODS OPERATIONS PTY LTD					107.48
	\$APINVCE	<u>Invoice Number</u> 15548314	Payment Details DEPOT WEEKLY MILK DELIVERY 1 JULY 2020 -	<u>Amount</u> 107.48	<u>Discount</u>	<u>Retention</u>	<u>PPS</u>	
207960	10/09/2020	AUSTRALIAN	INSTITUTE OF MANAGEMENT					363.00
	\$APINVCE	<u>Invoice Number</u> 7123754	<u>Payment Details</u> LAUREN HANCOCK TEAM COACHING - ACH TEAM	<u>Amount</u> 363.00	<u>Discount</u>	<u>Retention</u>	<u>PPS</u>	

MUNICIPAL FUND

From Perio Cheque/EFI		iod 3	From Date 1/09/2020 To Date 30/09/2020				C	ITY of Perth	
Number	Payment Date	Payee						Payment Amount	
207961	10/09/2020	CULTURE CO	UNTS(AUSTRALIA)PTY LTD					11,143.00	
	\$APINVCE	<u>Invoice Number</u> INV-0930	Payment Details ALWAYS-ON MARKETING EVALUATION FY1920	<u>Amount</u> 11,143.00	<u>Discount</u>	<u>Retention</u>	<u>PPS</u>		
207962	10/09/2020	ICONIC PROP	ICONIC PROPERTY SERVICES						
	\$APINVCE \$APINVCE	<u>Invoice Number</u> PSI010901 PSI010458	<u>Payment Details</u> COUNCIL HOUSE - ADDITIONAL DAY CLEANER A COUNCIL HOUSE - ADDITIONAL CLEANER	<u>Amount</u> 6,091.51 6,091.51	<u>Discount</u>	<u>Retention</u>	<u>PPS</u>		
207963	10/09/2020	A E HOSKINS	& SONS					1,673.10	
	\$APINVCE	<u>Invoice Number</u> 439881	Payment Details VARIOUS SITES - UNPLANNED MAINTENANCE -	<u>Amount</u> 1,673.10	<u>Discount</u>	<u>Retention</u>	<u>PPS</u>		
207964	10/09/2020	MICKTRIC EV	ZENTS					1,650.00	
	\$APINVCE	<u>Invoice Number</u> INV-11760	<u>Payment Details</u> EAST PERTH TUNNEL LIGHTS - EXTENSION AUG	<u>Amount</u> 1,650.00	<u>Discount</u>	<u>Retention</u>	<u>PPS</u>		
207965	10/09/2020	CSE CROSSCO	OM PTY LTD					4,154.26	
	\$APINVCE \$APINVCE \$APINVCE \$APINVCE \$APINVCE	<u>Invoice Number</u> 429926 429906 429930 429929 429928	Payment Details PROVISION OF TWO-WAY RADIOS - WAC DAY AN Q108976 CSE CROSSCOM MONTHLY NETWORK FEES. TWO WAY RADIO MONTHLY FEE FOR CITIPLACE TWO-WAY RADIO - AIR TIME FOR 20/21 FINAN	<u>Amount</u> 1,787.50 111.76 55.00 27.50 2,172.50	<u>Discount</u>	<u>Retention</u>	<u>PPS</u>		
207966	10/09/2020	COLLEAGUES	S NAGELS PTY LTD					16,313.96	
	\$APINVCE	<u>Invoice Number</u> R45171	Payment Details DATAPARK TICKETS PER COLLEAGUES	<u>Amount</u> 16,313.96	<u>Discount</u>	<u>Retention</u>	<u>PPS</u>		
207967	10/09/2020	MARK REISIN	IGER T/AS MFR AUTOELECTRICS					857.01	
	\$APINVCE \$APINVCE \$APINVCE	<u>Invoice Number</u> 1825 1826 1824	Payment Details CALL OUT TO RECTIFY FAULTS IN RUBBISH TR CALL OUT TO RECTIFY FAULTS IN RUBBISH TR CALL OUT TO RECTIFY FAULTS IN RUBBISH TR	<u>Amount</u> 720.99 100.60 35.42	<u>Discount</u>	<u>Retention</u>	<u>PPS</u>		



MUNICIPAL FUND

From Period	3 To Per	od 3	From Date 1/09/2020	To Date 30/09/2020					of PERTH
Cheque/EFT Number	Payment Date	Payee						Pay	ment Amount
207968	10/09/2020	LOCAL COMM	UNITY INSURANCE SERVICE	ES					826.33
	\$APINVCE	<u>Invoice Number</u> 051-769375	Payment Details LMDRF PUBLIC & PRODU	JCTS LIABILITY INSURA	<u>Amount</u> 826.33	<u>Discount</u>	<u>Retention</u>	<u>PPS</u>	
207969	10/09/2020	TCE SERVICES	PTY LTD T/AS TRAINING CO	OURSE EXPERTS					1,080.00
\$	\$APINVCE \$APINVCE \$APINVCE	<u>Invoice Number</u> X110888 X110890 X111439	FORKLIFT TRAINING S	TEVE MALATA STEPHE TEVE MALATA STEPHE TEVE MALATA STEPHE	<u>Amount</u> 360.00 360.00 360.00	<u>Discount</u>	<u>Retention</u>	<u>PPS</u>	



MUNICIPAL FUND

From Period 3 Cheque/EFT Number			From Date 1/09/2020 To Date 30/09/2020				C	CITY of Perth
	Payment Date	Payee						Payment Amount
207970	10/09/2020	THE TRUSTER	E FOR THE SWIFT FLOW UNIT TRUST					9,900.69
		Invoice Number	Payment Details	Amount	<u>Discount</u>	<u>Retention</u>	<u>PPS</u>	
	APINVCE	10154	VARIOUS SITES - UNPLANNED PLUMBING MAINT	128.84				
	APINVCE	10143	VARIOUS SITES - UNPLANNED PLUMBING MAINT	2,713.64				
	APINVCE	10153	VARIOUS SITES - UNPLANNED PLUMBING MAINT	123.23				
	APINVCE	10126	VARIOUS SITES - UNPLANNED PLUMBING MAINT	308.36				
	APINVCE	10147	VARIOUS SITES - UNPLANNED PLUMBING MAINT	121.54				
	APINVCE	10132	VARIOUS SITES - UNPLANNED PLUMBING MAINT	179.26				
	APINVCE	10125	VARIOUS SITES - UNPLANNED PLUMBING MAINT	123.23				
•	APINVCE	10131	VARIOUS SITES - UNPLANNED PLUMBING MAINT	123.23				
	APINVCE	10139	VARIOUS SITES - UNPLANNED PLUMBING MAINT	369.70				
	APINVCE	10133	VARIOUS SITES - UNPLANNED PLUMBING MAINT	252.15				
\$/	APINVCE	10145	VARIOUS SITES - UNPLANNED PLUMBING MAINT	123.23				
	APINVCE	10148	VARIOUS SITES - UNPLANNED PLUMBING MAINT	121.54				
	APINVCE	10123	VARIOUS SITES - UNPLANNED PLUMBING MAINT	704.39				
	APINVCE	10149	VARIOUS SITES - UNPLANNED PLUMBING MAINT	123.23				
\$/	APINVCE	10142	VARIOUS SITES - UNPLANNED PLUMBING MAINT	196.18				
\$/	APINVCE	10128	VARIOUS SITES - UNPLANNED PLUMBING MAINT	89.63				
\$/	APINVCE	10146	VARIOUS SITES - UNPLANNED PLUMBING MAINT	166.35				
\$/	APINVCE	10127	VARIOUS SITES - UNPLANNED PLUMBING MAINT	246.46				
\$/	APINVCE	10151	URILIFT - PLANNED MAINTENANCE - 2020/21	179.26				
\$/	APINVCE	10129	VARIOUS SITES - UNPLANNED PLUMBING MAINT	89.63				
\$/	APINVCE	10138	VARIOUS SITES - UNPLANNED PLUMBING MAINT	743.12				
\$4	APINVCE	10140	VARIOUS SITES - UNPLANNED PLUMBING MAINT	537.76				
\$/	APINVCE	10124	VARIOUS SITES - UNPLANNED PLUMBING MAINT	123.23				
\$/	APINVCE	10152	VARIOUS SITES - UNPLANNED PLUMBING MAINT	184.85				
\$/	APINVCE	10155	VARIOUS SITES - UNPLANNED PLUMBING MAINT	246.47				
\$/	APINVCE	10144	VARIOUS SITES - UNPLANNED PLUMBING MAINT	556.12				
	APINVCE	10134	VARIOUS SITES - UNPLANNED PLUMBING MAINT	337.11				
\$/	APINVCE	10135	VARIOUS SITES - UNPLANNED PLUMBING MAINT	89.63				
	APINVCE	10141	VARIOUS SITES - UNPLANNED PLUMBING MAINT	255.78				
	APINVCE	10137	VARIOUS SITES - UNPLANNED PLUMBING MAINT	150.33				
	APINVCE	10150	VARIOUS SITES - UNPLANNED PLUMBING MAINT	193.21				
·	-							



MUNICIPAL FUND

From Period 3	3 To Per	iod 3	From Date 1/09/2020	To Date 30/09/2020					CITY of PERTH
Cheque/EFT Number	Payment Date	Payee							Payment Amount
207971	10/09/2020	ROWSON'S PL	UMBING SERVICES PTY LTD						2,673.94
		Invoice Number	Payment Details		Amount	<u>Discount</u>	<u>Retention</u>	PPS	<u>7</u>
	APINVCE	817689	VARIOUS SITES - UNPLAN	NNED PLUMBING MAINT	504.14				
	APINVCE	817690	VARIOUS SITES - UNPLAN	NNED PLUMBING MAINT	422.70				
	APINVCE	817625	VARIOUS SITES - UNPLAN	NNED PLUMBING MAINT	382.32				
	APINVCE	817515	VARIOUS SITES - UNPLAN	NNED PLUMBING MAINT	215.95				
	APINVCE	817675	VARIOUS SITES - UNPLAN	NNED PLUMBING MAINT	243.68				
\$/	APINVCE	817519	VARIOUS SITES - UNPLAN	NNED PLUMBING MAINT	195.95				
\$/	APINVCE	817599	VARIOUS SITES - UNPLAN	NNED PLUMBING MAINT	354.60				
\$/	APINVCE	817598	VARIOUS SITES - UNPLAN	NNED PLUMBING MAINT	354.60				
207972	10/09/2020	ROADS CORPO	ORATION T/AS VICROADS						42.90
		Invoice Number	Payment Details		Amount	Discount	Retention	PPS	5
\$/	APINVCE	00707435	VEHICLE REGISTRATION	SEARCHES (VICTORIA)	42.90				-
207973	10/09/2020	WINC AUSTRA	ALIA PTY PTD						1,197.36
		Invoice Number	Payment Details		Amount	Discount	Retention	PPS	5
\$/	APINVCE	9033595403	20/21 STATIONERY AND C	OFFICE SUPPLIES - G	33.30				
\$/	APINVCE	9033596206	20/21 STATIONERY AND C	OFFICE SUPPLIES - G	104.69				
\$/	APINVCE	9033580436	STATIONERY SUPPLIES, N	NON GST FOOD SUPPLI	43.25				
\$/	APINVCE	9033619766	STATIONERY AND PAPER	R SUPPLIES FOR LEVEL	56.96				
\$/	APINVCE	9033567463	20/21 STATIONERY AND C	OFFICE SUPPLIES - G	80.93				
\$/	APINVCE	9033583048	STATIONERY SUPPLIES, N	NON GST FOOD SUPPLI	30.89				
\$/	APINVCE	9033623062	CEO ALLIANCE STATION	ERY 2020-21	267.98				
\$/	APINVCE	9033610699	STATIONERY AND PAPER	R SUPPLIES FOR LEVEL	42.01				
\$/	APINVCE	9033526051	STATIONERY SUPPLIES, N	NON GST FOOD SUPPLI	52.89				
\$/	APINVCE	9033589383	20/21 STATIONERY AND C	OFFICE SUPPLIES - G	13.84				
	APINVCE	9033607202	STATIONARY, CATERING		85.14				
	APINVČE	9033611713	STATIONERY, KITCHEN A		206.76				
	APINVCE	9033467074	HAND SANITISER, CLEAN		21.66				
	APINVCE	9033577770	COMMUNITY DEVELOPM		97.66				
	APINVCE	9033608095	STATIONERY AND PAPER		59.40				

MUNICIPAL FUND

From Period Cheque/EFT	3 To Peri	iod 3	From Date 1/09/2020 To Date 30/09/2020				(CITY of Perth
Number	Payment Date	Payee						Payment Amount
207974	10/09/2020	ESSENTIAL FI	IRE SERVICES PTY LTD					9,069.87
\$ \$ \$ \$ \$	\$APINVCE \$APINVCE \$APINVCE \$APINVCE \$APINVCE \$APINVCE	<u>Invoice Number</u> 71835SM 71839SM 70929SM 71297SM 71222SM 71721SM	Payment Details FIGURES ARE AN ESTIMATE ONLY, BASED ON A FIGURES ARE AN ESTIMATE ONLY, BASED ON A	<u>Amount</u> 242.00 121.00 1,839.20 151.25 500.32 297.00	<u>Discount</u>	<u>Retention</u>	<u>PPS</u>	
\$ \$ \$	\$APINVCE \$APINVCE \$APINVCE \$APINVCE \$APINVCE	68293SM 71452SM 71137SM 69686SM	FIGURES ARE AN ESTIMATE ONLY, BASED ON A FIGURES ARE AN ESTIMATE ONLY, BASED ON A	1,376.10 121.00 968.00 3,454.00				
207975	10/09/2020	HOBAN RECR	RUITMENT					8,066.01
\$	\$APINVCE	<u>Invoice Number</u> H47059	<u>Payment Details</u> HOBAN - LABOUR HIRE 20/21	<u>Amount</u> 8,066.01	<u>Discount</u>	<u>Retention</u>	<u>PPS</u>	
207976	10/09/2020	TRAVIS HAY	TO PHOTOGRAPHY					497.75
\$	\$APINVCE	<u>Invoice Number</u> 00001828	Payment Details FLOUR FACTORY VIDEO	<u>Amount</u> 497.75	<u>Discount</u>	<u>Retention</u>	<u>PPS</u>	
207977	10/09/2020	WESTERN ED	GE LANDSCAPES					176.00
\$	\$APINVCE	<u>Invoice Number</u> 4571	<u>Payment Details</u> MAINTENANCE OF GARDEN BEDS ADJACENT TO B	<u>Amount</u> 176.00	<u>Discount</u>	<u>Retention</u>	<u>PPS</u>	
207978	10/09/2020	OCTAGON LII	FTS PTY LTD					4,709.49
	\$APINVCE	<u>Invoice Number</u> 00022329	<u>Payment Details</u> STATE LIBRARY CAR PARK - REACTIVE LIFT M	<u>Amount</u> 4,709.49	<u>Discount</u>	<u>Retention</u>	<u>PPS</u>	
207979	10/09/2020	ASSEMBLY &	COPTY LTD					4,314.20
\$	\$APINVCE	<u>Invoice Number</u> 1135	<u>Payment Details</u> SECOND HANDOVER PAYMENT, CATHEDRAL	<u>Amount</u> 4,314.20	<u>Discount</u>	<u>Retention</u>	<u>PPS</u>	
207980	10/09/2020	ENVIRO INFR	ASTRUCTURE PTY LTD					3,142.74
\$	\$APINVCE	<u>Invoice Number</u> 5801	Payment Details SUPPLY OF 12 X PARKING POLES WITH BASE P	<u>Amount</u> 3,142.74	<u>Discount</u>	<u>Retention</u>	<u>PPS</u>	



From Perio Cheque/EFT		iod 3	From Date 1/09/2020 To Date 30/09/2020					TY of Perth
Number	Payment Date	Payee					1	Payment Amount
207981	10/09/2020	CORPORATE O	GOVERNANCE RISK PTY LTD					5,500.00
	\$APINVCE	<u>Invoice Number</u> IV00002254	<u>Payment Details</u> MONTHLY HOSTING FEES FOR CORPORATE	<u>Amount</u> 5,500.00	<u>Discount</u>	<u>Retention</u>	<u>PPS</u>	
207982	10/09/2020	LENARA NOM	INEES PTY LTD T/AS PERTH NEWS DELIVERY					113.40
	\$APINVCE \$APINVCE	<u>Invoice Number</u> 30029 30016	<u>Payment Details</u> LENARA NOMINEES P/L - PERTH NEWS DELIVER NEWSPAPERS - LEVEL 2	<u>Amount</u> 45.50 67.90	<u>Discount</u>	<u>Retention</u>	<u>PPS</u>	
207983	10/09/2020	CHEVRON AUS	STRALIA DOWNSTREAM FUELS PTY LTD					13,091.33
	\$APINVCE	<u>Invoice Number</u> ASIP1529304	Payment Details SUPPLY & DELIVERY OF BULK FUEL TO CITY O	<u>Amount</u> 13,091.33	<u>Discount</u>	<u>Retention</u>	<u>PPS</u>	
207984	10/09/2020	EXPO SIGNAG	E AND DIGITAL PTY LTD T/AS BOKAY					443.63
	\$APINVCE	<u>Invoice Number</u> 5858	<u>Payment Details</u> WELLINGTON SQUARE APT - REPLACE DAMAGED	<u>Amount</u> 443.63	<u>Discount</u>	<u>Retention</u>	<u>PPS</u>	
207985	10/09/2020	SIMPLYCITY P	TY LTD					6,765.00
	\$APINVCE \$APINVCE	<u>Invoice Number</u> 1067 1083	<u>Payment Details</u> COVID-19 MITIGATION SENSOR DASHBOARD. SI 10 WIFI PEOPLE COUNTERS TO MEASURE ECONO	<u>Amount</u> 495.00 6,270.00	<u>Discount</u>	<u>Retention</u>	<u>PPS</u>	
207986	10/09/2020	CIRRUS NETW	ORKS PTY LTD T/AS CIRRUS					28,461.11
	\$APINVCE \$APINVCE	<u>Invoice Number</u> INV0005830 INV0005933	Payment Details WELLINGTON SQUARE ENHANCEMENT WELLINGTON SQUARE ENHANCEMENT	<u>Amount</u> 1,428.20 27,032.91	<u>Discount</u>	<u>Retention</u>	<u>PPS</u>	
207987	10/09/2020	GO INDUSTRIA	AL PTY LTD					1,023.00
	\$APINVCE	<u>Invoice Number</u> GO3589-5	<u>Payment Details</u> ANNUAL FEE FOR IFUEL	<u>Amount</u> 1,023.00	<u>Discount</u>	<u>Retention</u>	<u>PPS</u>	
207988	10/09/2020	HUNTER COM	MUNICATIONS PTY LTD					11,876.70
	\$APINVCE \$APINVCE \$APINVCE	<u>Invoice Number</u> INV-1419 INV-1418 INV-1417	Payment Details INQUIRY COMMUNICATION SUPPORT MEDIA TRAINING FOR MICHELLE REYNOLDS STRATEGIC COMMUNICATIONS PLAN FOR INCOMI	<u>Amount</u> 3,030.50 4,125.00 4,721.20	<u>Discount</u>	<u>Retention</u>	<u>PPS</u>	



MUNICIPAL FUND

From Perio Cheque/EFT		iod 3	From Date 1/09/2020 To Date 30/09/2	020			C	LITY of PERTH
Number	Payment Date	Payee						Payment Amount
207989	10/09/2020	TSTEE GREEN	F/TRUST & TSTEE HOOD F/TRUST T/A OFFICE					5.28
	\$APINVCE	<u>Invoice Number</u> 136941	Payment Details MILK SUPPLY FOR 11TH FLOOR COMMISSIONE	RS 5.28	<u>Discount</u>	<u>Retention</u>	<u>PPS</u>	
207990	10/09/2020	ICT EXPRESS I	PTY LTD					25,564.00
	\$APINVCE	<u>Invoice Number</u> 00002816	Payment Details CORPORATE WIFI ACCESS POINTS	<u>Amount</u> 25,564.00	<u>Discount</u>	<u>Retention</u>	<u>PPS</u>	
207991	10/09/2020	DULUXGROUF	P(AUSTRALIA)PTY LTD T/AS DULUX					137.91
	\$APINVCE	<u>Invoice Number</u> WC04-0311735	<u>Payment Details</u> PAINT AND HARDWARE SUPPLIES FOR USE IN	G <u>Amount</u> 137.91	<u>Discount</u>	<u>Retention</u>	<u>PPS</u>	
207992	10/09/2020	CTA (WA) PTY	' LTD					3,603.60
	\$APINVCE	<u>Invoice Number</u> 500870	<u>Payment Details</u> TO SUPPLY 26 LENGTHS AT 3.6LM POSI TREAD	<u>Amount</u> 3,603.60	<u>Discount</u>	<u>Retention</u>	<u>PPS</u>	
207993	10/09/2020	TRUSTEE FOR	THE CHELMSFORD TRUST T/AS ST ANNE'S					111.00
	\$APINVCE	<u>Invoice Number</u> 00078719	<u>Payment Details</u> SYMPATHY FLOWERS FOR MRS CHISHOLM (A)	<u>Amount</u> NDY' 111.00	<u>Discount</u>	<u>Retention</u>	<u>PPS</u>	
207994	10/09/2020	J.H. FLUID TRA	ANSFER SOLUTIONS PTY LTD T/AS PIRTEK					1,667.39
	\$APINVCE \$APINVCE \$APINVCE \$APINVCE	<u>Invoice Number</u> ML-T00035154 ML-T00035634 ML-T00035575 ML-T00035635	<u>Payment Details</u> NEW GAUGES AND FITTINGS FOR HYDRAULIC REPLACE BLOWN HOSE AND FITTINGS FOR SM VARIOUS SIZES OF HOSE CLAMPS 250 X. FOR REPLACE BLOWN HOSE AND FITTINGS FOR SM	IAL 210.79 790.35	<u>Discount</u>	<u>Retention</u>	<u>PPS</u>	
207995	10/09/2020	RICOH AUSTR	ALIA PTY LTD					899.59
	\$APINVCE	<u>Invoice Number</u> 13479055	<u>Payment Details</u> PRINT ROOM - RICOH PRINTER FINANCIAL YE	<u>Amount</u> 899.59	<u>Discount</u>	<u>Retention</u>	<u>PPS</u>	
207996	10/09/2020	THE GRIFFITH	FAMILY TRUST T/AS SUPERSTOCK SERVICES					129.93
	\$APINVCE \$APINVCE	<u>Invoice Number</u> 40423633 40423634	<u>Payment Details</u> MILK FOR CHILD CARE FRUIT JUICE AND DAIRY PRODUCTS FOR THE	<u>Amount</u> 79.53 C 50.40	<u>Discount</u>	<u>Retention</u>	<u>PPS</u>	



MUNICIPAL FUND

From Period 3 Cheque/EFT			From Date 1/09/2020 To Date 30/09/2020)				Y of Perth
Number	Payment Date	Payee					Pa	yment Amount
207997	10/09/2020	LINDA CONLE	Y					120.00
\$	APINVCE	<u>Invoice Number</u> 48	Payment Details TUESDAY MORINING SHOW 1 SEPTEMBER 2020	<u>Amount</u> 120.00	<u>Discount</u>	<u>Retention</u>	<u>PPS</u>	
207998	10/09/2020	KNOWN ASSOC	CIATES INVESTMENTS PTY LTD T/AS KNOWN					16,585.84
\$	CANCHQ	<u>Invoice Number</u> 207998	Payment Details COLOUR INSTALLATIONS MALLS - EXPERIENCE	<u>Amount</u> 16,585.84	<u>Discount</u>	<u>Retention</u>	<u>PPS</u>	
207999	10/09/2020	SELECT FRESH	PTY LTD					335.49
\$ \$	APINVCE APINVCE APINVCE APINVCE	<u>Invoice Number</u> 280022 280017 280187 280014	<u>Payment Details</u> FRUIT AND VEG FOR CHILD CARE FRUIT AND VEGETABLES FRUIT AND VEGETABLES FRUIT AND VEGETABLES	<u>Amount</u> 167.00 48.00 39.69 80.80	<u>Discount</u>	<u>Retention</u>	<u>PPS</u>	
208000	10/09/2020	303 MULLENLO	OWE AUSTRALIA PTY LTD T/AS 303					8,006.90
-	APINVCE APINVCE	<u>Invoice Number</u> 5000717622 5000717605	<u>Payment Details</u> ALWAYS ON - BRAND LEVEL - MEDIA STRATEGY CPP CAMPAIGN MEDIA REPORTING &	<u>Amount</u> 7,264.40 742.50	<u>Discount</u>	<u>Retention</u>	<u>PPS</u>	
208001	10/09/2020	INITIATIVE ME	EDIA AUSTRALIA PTY LTD					2,604.21
\$	APINVCE	<u>Invoice Number</u> 5000714263	<u>Payment Details</u> EER MEDIA SCOPING & PLANNING	<u>Amount</u> 2,604.21	<u>Discount</u>	<u>Retention</u>	<u>PPS</u>	
208002	10/09/2020	GPC ASIA PAC	IFIC PTY LTD T/AS COVS					446.00
	APINVCE APINVCE	<u>Invoice Number</u> 1640236195 1640235402	<u>Payment Details</u> MAGNETS TO ATTACH MOBILE BEACONS TO HEAD LIGHT GLOBES PLUS FILTERS FOR DEPOT	<u>Amount</u> 165.33 280.67	<u>Discount</u>	<u>Retention</u>	<u>PPS</u>	
208003	10/09/2020	JOAN HUNTER						41.41
\$	APINVCE	<u>Invoice Number</u> 12082020	<u>Payment Details</u> CRAFT STALL SALES	<u>Amount</u> 41.41	<u>Discount</u>	<u>Retention</u>	<u>PPS</u>	
208004	10/09/2020	CAROL MITCH	ELL					391.95
	APINVCE APINVCE	<u>Invoice Number</u> 07092020 12082020	<u>Payment Details</u> CRAFT STALL REFUND CRAFT STALL REIMBURSE LESS 10%	<u>Amount</u> 248.85 143.10	<u>Discount</u>	<u>Retention</u>	<u>PPS</u>	
Report Name [Wa	arrant 2.rpt]			SBROWN	Print Date	2/10/20	Page	Number

From Perio Cheque/EFT		iod 3 F	From Date 1/09/2020 To Date 30/09/2020					TY of Perth
Number	Payment Date	Payee						Payment Amount
208005	10/09/2020	CATHERINE JAN	NET BROWN					267.75
	\$APINVCE	<u>Invoice Number</u> 07092020	Payment Details CRAFT STALL SALES	<u>Amount</u> 267.75	<u>Discount</u>	<u>Retention</u>	<u>PPS</u>	
208006	10/09/2020	JEAN MACKIE						65.25
	\$APINVCE	<u>Invoice Number</u> 12082020	Payment Details CRAFT STALL SALES	<u>Amount</u> 65.25	<u>Discount</u>	<u>Retention</u>	<u>PPS</u>	
208007	10/09/2020	THE TRUSTEE F	FOR THE QUITO PTY LTD T/AS BENARA					3,745.50
	\$APINVCE \$APINVCE \$APINVCE \$APINVCE	<u>Invoice Number</u> 245657 238275 246175 245311	<u>Payment Details</u> TREE PROCUREMENT - HAY ST AND IRWIN ST TREE PROCUREMENT - HAY ST AND IRWIN ST AUSTRALIAN NATIVE PLANTS FOR THE MALLS. SUPPLY PLANTS PART OF QUOTE 16214	<u>Amount</u> 517.00 1,034.00 294.25 1,900.25	<u>Discount</u>	<u>Retention</u>	<u>PPS</u>	
208008	10/09/2020	SITECRAFT TRU	JST NO 1, 2, 3 T/AS SITECRAFT					11,885.50
	\$APINVCE	<u>Invoice Number</u> 163060	Payment Details BATTERY POWERED BIN LIFTER WITH ENCLOSUR	<u>Amount</u> 11,885.50	<u>Discount</u>	<u>Retention</u>	<u>PPS</u>	
208009	10/09/2020	SAI GLOBAL AU	JSTRALIA PTY LTD					269.73
	\$APINVCE	<u>Invoice Number</u> SAIG1IS-101658	Payment Details ACCESS TO AS/NZS 3500.2:2018 PLUMBING AN	<u>Amount</u> 269.73	<u>Discount</u>	<u>Retention</u>	<u>PPS</u>	
208010	10/09/2020	DAVID YEUNG	T/AS CAR CARE(WA)KEWDALE					210.00
	\$APINVCE	<u>Invoice Number</u> 2161	Payment Details CLEANING OF POOL CARS AT COUNCIL HOUSE L	<u>Amount</u> 210.00	<u>Discount</u>	<u>Retention</u>	<u>PPS</u>	
208011	10/09/2020	BERNARD CAR	NEY					1,080.00
	\$APINVCE	<u>Invoice Number</u> 224	Payment Details TMS COORDINATOR 40 SHOWS \$6,000.00 TMS	<u>Amount</u> 1,080.00	<u>Discount</u>	<u>Retention</u>	<u>PPS</u>	
208012	10/09/2020	EQUILIBRIUM I	NTERACTIVE PTY LTD T/AS EQUILIBRIUM					4,134.24
	\$APINVCE	<u>Invoice Number</u> 8075	Payment Details DATA AND ANALYTICS CONTRACT - EQU	<u>Amount</u> 4,134.24	<u>Discount</u>	<u>Retention</u>	<u>PPS</u>	

From Period Cheaue/EFT	13 To Peri	od 3	From Date 1/09/2020 To Date 30/09/2020					TY of Perth
Number	Payment Date	Payee						Payment Amount
208013	10/09/2020	BIRDHOUSE M	IEDIA PTY LTD					11,226.60
	\$APINVCE \$APINVCE	<u>Invoice Number</u> INV-1332 INV-1337	<u>Payment Details</u> WE'RE OPEN PR VIDEO - CUTDOWN FOR TV INNER PERTH MARKETING COLLECTIVE - HYPE	<u>Amount</u> 2,976.60 8,250.00	<u>Discount</u>	<u>Retention</u>	<u>PPS</u>	
208014	10/09/2020	DANIELA DOM	IENIQUE RUSSO					300.00
	\$APINVCE	<u>Invoice Number</u> 01	<u>Payment Details</u> CHAIR YOGA	<u>Amount</u> 300.00	<u>Discount</u>	<u>Retention</u>	<u>PPS</u>	
208015	10/09/2020	THE TRUSTEE	FOR THE YELLOWSTONE UNIT TRUST T/AS					330.00
	\$APINVCE	<u>Invoice Number</u> INV-0913	<u>Payment Details</u> RETAIL & COMMERCIAL ELECTIVE - 1/12/2020	<u>Amount</u> 330.00	<u>Discount</u>	<u>Retention</u>	<u>PPS</u>	
208016	10/09/2020	GLBTI RIGHTS	S IN AGEING INC (GRAI)					3,000.00
	\$APINVCE	<u>Invoice Number</u> INV-0050	<u>Payment Details</u> EVENT SPONSORSHIP- BARN DANCE 2020	<u>Amount</u> 3,000.00	<u>Discount</u>	<u>Retention</u>	<u>PPS</u>	
208017	10/09/2020	CREATED BY	CLINT PTY LTD					27,500.00
	\$APINVCE	<u>Invoice Number</u> INV-0219	Payment Details COLOUR INSTALLATIONS - ENTRY STATEMENTS	<u>Amount</u> 27,500.00	<u>Discount</u>	<u>Retention</u>	<u>PPS</u>	
208018	10/09/2020	BLADON WA F	2/L					2,508.00
	\$APINVCE	<u>Invoice Number</u> BWAI45478	<u>Payment Details</u> CPP CARD WALLETS FOR CAR PARK CARDS	<u>Amount</u> 2,508.00	<u>Discount</u>	<u>Retention</u>	<u>PPS</u>	
208019	10/09/2020	BLUE COLLAR	R PEOPLE					19,127.22
:	\$APINVCE \$APINVCE \$APINVCE	<u>Invoice Number</u> 00148816 00148818 00148817	<u>Payment Details</u> LABOUR HIRE NIGHTSHIFT W/E 23/8/20 HIRE OF BLUE COLLAR CARPENTER FOR 4 WEEK WAC DAYSHIFT LABOUR COSTS - 17-8-20 TO 2	<u>Amount</u> 7,573.94 2,059.42 9,493.86	<u>Discount</u>	<u>Retention</u>	<u>PPS</u>	
208020	10/09/2020	BOC GASES AU	USTRALIA LTD					325.42
	\$APINVCE \$APINVCE	<u>Invoice Number</u> 4026440613 4026359433	<u>Payment Details</u> HIRE OF GASES BOTTLES FOR DEPOT HIRE OF GASES BOTTLES FOR DEPOT	<u>Amount</u> 160.23 165.19	<u>Discount</u>	<u>Retention</u>	<u>PPS</u>	



From Period Cheque/EFT		iod 3 F	From Date 1/09/2020 To Date 30/09/2020				Сіт	Y of Perth
Number	Payment Date	Payee					Р	ayment Amount
208021	10/09/2020	BG & E PTY LTI	D					5,500.00
	\$APINVCE	<u>Invoice Number</u> A01000013417	Payment Details REGAL PLACE AND ROE STREET CAR PARK: STR	<u>Amount</u> 5,500.00	<u>Discount</u>	<u>Retention</u>	<u>PPS</u>	
208022	10/09/2020	BUNNINGS BUI	LDING SUPPLIES P/L					775.26
	\$APINVCE \$APINVCE \$APINVCE \$APINVCE	<u>Invoice Number</u> 2010/01282953 2404/01358756 2404/01355681 2708/99804882	<u>Payment Details</u> SUPPLY OF TOOLS FOR WORKSHOP VARIOUS CHAIN SUPPLIES FOR HENRY LAWSON SUPPLY OF 1 X ZENITH 10MM STAINLESS STEE POWER TOOL - DRILL	<u>Amount</u> 218.21 234.62 163.48 158.95	<u>Discount</u>	<u>Retention</u>	<u>PPS</u>	
208023	10/09/2020	CEDA						180.00
	\$APINVCE	<u>Invoice Number</u> W200195-32770	<u>Payment Details</u> 1 TICKET TO THE WA VICE CHANCELLORS' PAN	<u>Amount</u> 180.00	<u>Discount</u>	<u>Retention</u>	<u>PPS</u>	
208024	10/09/2020	CENTRECARE O	CORPORATE					5,065.50
	\$APINVCE \$APINVCE	<u>Invoice Number</u> 23201 23287	<u>Payment Details</u> CENTRECARE CORPORATE EAP PROGRAM CENTRECARE CORPORATE EAP PROGRAM	<u>Amount</u> 2,640.00 2,425.50	<u>Discount</u>	<u>Retention</u>	<u>PPS</u>	
208025	10/09/2020	CLASSIC TREE	SERVICES					9,160.51
	\$APINVCE \$APINVCE \$APINVCE	<u>Invoice Number</u> INV-32307 INV-32330 INV-32305	<u>Payment Details</u> STREET TREE PRUNING, REMOVAL AND ARBORIC STREET TREE PRUNING, REMOVAL AND ARBORIC STREET TREE PRUNING, REMOVAL AND ARBORIC	<u>Amount</u> 399.63 8,488.90 271.98	<u>Discount</u>	<u>Retention</u>	<u>PPS</u>	
208026	10/09/2020	DARDANUP BU	TCHERING UNIT TRUST T/AS DARDANUP					515.89
	\$APINVCE	<u>Invoice Number</u> BL538259	Payment Details DARDANUP MEATS	<u>Amount</u> 515.89	<u>Discount</u>	<u>Retention</u>	<u>PPS</u>	
208027	10/09/2020	LANDGATE						1,675.02
	\$APINVCE	<u>Invoice Number</u> 358845-1000042	<u>Payment Details</u> LANDGATE - VALUATIONS, TITLE SEARCHES &	<u>Amount</u> 1,675.02	<u>Discount</u>	<u>Retention</u>	<u>PPS</u>	

MUNICIPAL FUND

VEIN

From Perio Cheque/EFT		iod 3	From Date 1/09/2020 To Date 30/09/20	20					CITY of PERTH
Number	Payment Date	Payee							Payment Amount
208028	10/09/2020	FARINOSI & SO	NS PTY LTD						334.56
	\$APINVCE \$APINVCE \$APINVCE	<u>Invoice Number</u> 10973658 10973858 10973483	Payment Details SUPPLY OF 1 X RUBBER PAD AND NUT 1 X WH SUPPLY OF 2 X MOUNTING TAPE 2 X 250MM SC VARIOUS SITES - UNPLANNED MAINTENANCE -		<u>Amount</u> 167.30 70.40 96.86	<u>Discount</u>	<u>Retention</u>	<u>PPS</u>	
208029	10/09/2020	GHD PTY LTD							1,815.00
	\$APINVCE	<u>Invoice Number</u> 112-0046647	Payment Details CONSULTANCY FEE - TECHNICAL SERVICES AS	S	<u>Amount</u> 1,815.00	<u>Discount</u>	<u>Retention</u>	<u>PPS</u>	
208030	10/09/2020	STRATAGREEN							1,845.14
	\$APINVCE \$APINVCE	<u>Invoice Number</u> 126393 126356	<u>Payment Details</u> 2 X BLUE ENVIRODYE & 1 ARS SAW BLADE, QU STORES STOCK		<u>Amount</u> 368.46 1,476.68	<u>Discount</u>	<u>Retention</u>	<u>PPS</u>	
208031	10/09/2020	CHANDLER MA	CLEOD LTD						108.42
	\$APINVCE	<u>Invoice Number</u> 93350950	Payment Details COP CATERING STAFF HIRE.		<u>Amount</u> 108.42	<u>Discount</u>	<u>Retention</u>	<u>PPS</u>	
208032	10/09/2020	BUCHER MUNIC	CIPAL PTY LTD						3,356.39
	\$APINVCE \$APINVCE	<u>Invoice Number</u> 977379 977378	<u>Payment Details</u> EMERGENCY STOP BUTTON FOR RUBBISH TRUC NEW HYDRAULIC OIL COOLER FOR SMALL STR		<u>Amount</u> 172.57 3,183.82	<u>Discount</u>	<u>Retention</u>	<u>PPS</u>	
208033	10/09/2020	MARKETFORCE	E LTD						670.77
	\$APINVCE \$APINVCE \$APINVCE	<u>Invoice Number</u> 34885 34715 34716	<u>Payment Details</u> INVOICES 33837/33838/33839 NEWSPAPER ADVERTISING OF SCHEME GOVERNANCE - ADVERTISING / PUBLIC NOTICE	2	<u>Amount</u> (62.55) 310.64 422.68	<u>Discount</u>	<u>Retention</u>	<u>PPS</u>	
208034	10/09/2020	MERCURY							8.64
	\$APINVCE	<u>Invoice Number</u> CIMM4339204/1	Payment Details MERCURY COURIER HUMAN RESOURCES 19/20		<u>Amount</u> 8.64	<u>Discount</u>	<u>Retention</u>	<u>PPS</u>	
208035	10/09/2020	METRO FILTER	S						20.00
	\$APINVCE	<u>Invoice Number</u> 00162012	<u>Payment Details</u> CITIPLACE COMMUNITY CENTRE AND CHILD C.	AR	<u>Amount</u> 20.00	<u>Discount</u>	<u>Retention</u>	<u>PPS</u>	
Report Name	[Warrant 2.rpt]			SBROWN		Print Date	2/10/20		Page Number

From Period Cheque/EFT	3 To Per	iod 3	From Date 1/09/2020 To Date 30/09/2020				Сіт	Y of Perth
Number	Payment Date	Payee					P	ayment Amount
208036	10/09/2020	MINDARIE RE	GIONAL COUNCIL					52,361.25
\$	SAPINVCE	<u>Invoice Number</u> SINV-042434	<u>Payment Details</u> PROVISION OF LANDFILL TIPPING - 20/21	<u>Amount</u> 52,361.25	<u>Discount</u>	<u>Retention</u>	<u>PPS</u>	
208037	10/09/2020	THE TRUSTEE	FOR THE PETTIT FAMILY TRUST T/AS P&M					686.40
\$	SAPINVCE	<u>Invoice Number</u> 25165	Payment Details HALF YEARLY INSPECTION OF 3 X W/SHOP HOI	<u>Amount</u> 686.40	<u>Discount</u>	<u>Retention</u>	<u>PPS</u>	
208038	10/09/2020	PERROTT PAI	NTING					88.20
\$	SAPINVCE	<u>Invoice Number</u> SINV16731	<u>Payment Details</u> UNPLANNED GRAFFITI REMOVAL & PAINTING SE	<u>Amount</u> 88.20	<u>Discount</u>	<u>Retention</u>	<u>PPS</u>	
208039	10/09/2020	THE ROYAL L	IFE SAVING SOCIETY WA INC					2,448.42
\$	SAPINVCE	<u>Invoice Number</u> 119830	<u>Payment Details</u> WATER FEATURE MAINTENANCE - LAKE ST , FL	<u>Amount</u> 2,448.42	<u>Discount</u>	<u>Retention</u>	<u>PPS</u>	
208040	10/09/2020	RSEA PTY LTI)					555.42
\$	SAPINVCE SAPINVCE SAPINVCE SAPINVCE	<u>Invoice Number</u> 10664085 10615008 10664401 10661477	<u>Payment Details</u> SAFETY BOOTS REQUIRED FOR ABDUL KASIM (5 STORES STOCK PPE GEAR SAFETY BOOTS - KEVIN FRETWELL SAFETY GUM BOOTS FOR N LINDERMANN.	<u>Amount</u> 149.56 231.00 123.16 51.70	<u>Discount</u>	<u>Retention</u>	<u>PPS</u>	
208041	10/09/2020	FUJI XEROX B	USINESSFORCE PTY LTD					1,553.89
\$	SAPINVCE SAPINVCE SAPINVCE	<u>Invoice Number</u> 661089514 661089428 662089514	<u>Payment Details</u> INFRINGEMENT REMINDER AND FINAL DEMAND INFRINGEMENT REMINDER AND FINAL DEMAND INFRINGEMENT REMINDER AND FINAL DEMAND	<u>Amount</u> 463.75 132.00 958.14	<u>Discount</u>	<u>Retention</u>	<u>PPS</u>	
208042	10/09/2020	STATEWIDE C	LEANING SUPPLIES					149.29
\$	SAPINVCE	<u>Invoice Number</u> SI399599	<u>Payment Details</u> BLANKET ORDER FOR STATEWIDE CLEANING PRO	<u>Amount</u> 149.29	<u>Discount</u>	<u>Retention</u>	<u>PPS</u>	
208043	10/09/2020	CSP GROUP PT	Y LTD T/AS STIHL SHOP OSBORNE PARK					153.20
	SAPINVCE SAPINVCE	<u>Invoice Number</u> 60747#7 60596#7	<u>Payment Details</u> REPLACEMENT POLE PRUNER HEAD HOUSING REPLACEMENT AIR FILTERS FOR PARKS MINOR	<u>Amount</u> 73.50 79.70	<u>Discount</u>	<u>Retention</u>	<u>PPS</u>	
Report Name [W	arrant 2 rnt]		CDD	OWN	Print Date	2/10/20	Page	Numher



From Perio Cheque/EFT		iod 3	From Date 1/09/2020 To Date 30/09/2020				Cir	TY of PERTH
Number	Payment Date	Payee					1	Payment Amount
208044	10/09/2020	ABSOLUTE STO	DNE					76,377.30
	\$APINVCE	<u>Invoice Number</u> 19023-08	Payment Details PROCUREMENT OF GRANITE KERBS	<u>Amount</u> 76,377.30	<u>Discount</u>	<u>Retention</u>	<u>PPS</u>	
208045	10/09/2020	TOTAL EDEN	PTY LTD					1,803.87
	\$APINVCE \$APINVCE \$APINVCE	<u>Invoice Number</u> 410785257 410663894 410804164	<u>Payment Details</u> STORES STOCK SUPPLY IRRIGATION PARTS QUOTE 20341841 STORES STOCK	<u>Amount</u> 313.83 1,041.80 448.24	<u>Discount</u>	<u>Retention</u>	<u>PPS</u>	
208046	10/09/2020	T QUIP						710.60
	\$APINVCE	<u>Invoice Number</u> 94599#5	Payment Details NEW CONTROL MODULE FOR PARKS TRACTOR	<u>Amount</u> 710.60	<u>Discount</u>	<u>Retention</u>	<u>PPS</u>	
208047	10/09/2020	TOWN OF VICT	ORIA PARK					15,048.44
	\$APINVCE	<u>Invoice Number</u> 10092020	<u>Payment Details</u> PARKING FEE COLCTN 27/8-2/9/2020+1.75%IN	<u>Amount</u> 15,048.44	<u>Discount</u>	<u>Retention</u>	<u>PPS</u>	
208048	10/09/2020	TURF CARE WA	A PTY LTD					1,126.90
	\$APINVCE	<u>Invoice Number</u> INV-0921	<u>Payment Details</u> BOARD LEAF WEED CONTROL	<u>Amount</u> 1,126.90	<u>Discount</u>	<u>Retention</u>	<u>PPS</u>	
208049	10/09/2020	ULTIMO CATER	RING & EVENTS PTY LTD					1,019.70
	\$APINVCE \$APINVCE \$APINVCE \$APINVCE	<u>Invoice Number</u> 00409777 00409778 00409780 00409779	Payment Details COP CATERING SUPPLIES COP CATERING SUPPLIES COP CATERING SUPPLIES COP CATERING SUPPLIES	<u>Amount</u> 83.60 138.60 693.00 104.50	<u>Discount</u>	<u>Retention</u>	<u>PPS</u>	
208050	10/09/2020	UES (INT'L) PTY	/ LTD T/AS UES INTERNATIONAL					56.32
	\$APINVCE	<u>Invoice Number</u> INV60-00028246	Payment Details SAFETY WHEEL CHOCKS FOR SMALL PAVEMENT	<u>Amount</u> 56.32	<u>Discount</u>	<u>Retention</u>	<u>PPS</u>	
208051	10/09/2020	THE DEPARTM	ENT OF FIRE & EMERGENCY					7,506,085.81
	\$APINVCE	<u>Invoice Number</u> 151058	<u>Payment Details</u> STATE GOVERNMENT CHARGES LG'S REQUIRED T	<u>Amount</u> 7,506,085.81	<u>Discount</u>	<u>Retention</u>	<u>PPS</u>	



From Perio Cheque/EFT		iod 3	From Date 1/09/2020 To Date 30/09/2020				C	CITY of Perth	
Number	Payment Date	Payee						Payment Amount	
208052	10/09/2020	WARP PTY LTI	D					4,541.53	
	\$APINVCE \$APINVCE	<u>Invoice Number</u> 8306927 8306847	<u>Payment Details</u> DESIGN SITE SPECIFIC TMP - NARROWS PROVIDE TRAFFIC MANAGEMENT	<u>Amount</u> 2,220.29 2,321.24	<u>Discount</u>	<u>Retention</u>	<u>PPS</u>		
208053	10/09/2020	WEST COAST 7	ſURF					26,042.61	
	\$APINVCE \$APINVCE \$APINVCE \$APINVCE	<u>Invoice Number</u> 95272466 95272464 95272470 95272450	<u>Payment Details</u> SUPPLY & LAY 561M2 TURF HAROLD BOAS GDNS SUPPLY & LAY 647M2 ROLL ON KIKUYU TURF SUPPLY & LAY 400M2 TURF THELMA ST SUPPLY & INSTALL 104M2 ROLL ON KIKUYU TU	<u>Amount</u> 8,366.38 9,210.41 6,908.00 1,557.82	<u>Discount</u>	<u>Retention</u>	<u>PPS</u>		
208054	10/09/2020	BEN SHARMAN	SHARMAN						
	\$APINVCE	<u>Invoice Number</u> 220720	<u>Payment Details</u> HEALTHY LIFESTYLE PAYMENT	<u>Amount</u> 120.00	<u>Discount</u>	<u>Retention</u>	<u>PPS</u>		
208055	10/09/2020	MARCIN GABE	RIEL					120.00	
	\$APINVCE	<u>Invoice Number</u> 280820	<u>Payment Details</u> HEALTHY LIFESTYLE PAYMENT	<u>Amount</u> 120.00	<u>Discount</u>	<u>Retention</u>	<u>PPS</u>		
208056	10/09/2020	THOMAS M GE	EORGE & TIFFANY J GEORGE					120.00	
	\$APINVCE	<u>Invoice Number</u> 050820	Payment Details HEALTHY LIFESTYLE PAYMENT	<u>Amount</u> 120.00	<u>Discount</u>	<u>Retention</u>	<u>PPS</u>		
208057	10/09/2020	ANDREA COLE	EMAN					120.00	
	\$APINVCE	<u>Invoice Number</u> 150720	Payment Details HEALTHY LIFESTYLE PAYMENT	<u>Amount</u> 120.00	<u>Discount</u>	<u>Retention</u>	<u>PPS</u>		
208058	10/09/2020	BRETT & JANI	CE MORGAN					69.95	
	\$APINVCE	<u>Invoice Number</u> 040820	<u>Payment Details</u> HEALTHY LIFESTYLE PAYMENT	<u>Amount</u> 69.95	<u>Discount</u>	<u>Retention</u>	<u>PPS</u>		
208059	10/09/2020	ADAM STEVEN	NSON					120.00	
	\$APINVCE	<u>Invoice Number</u> 08052020	<u>Payment Details</u> HEALTHY LIFESTYLE - A STEVENSON	<u>Amount</u> 120.00	<u>Discount</u>	<u>Retention</u>	<u>PPS</u>		

From Perio Cheque/EFT		iod 3	From Date 1/09/2020	To Date	30/09/2020					CITY of PERTH
Number	Payment Date	Payee								Payment Amount
208060	10/09/2020	PROBUILD CO	NSTRUCTION (AUST) PTY LTD							17,534.24
	\$APINVCE	<u>Invoice Number</u> OB2018/253	<u>Payment Details</u> RFD BOND - OB-2018/253			<u>Amount</u> 17,534.24	<u>Discount</u>	<u>Retention</u>	<u>PPS</u>	
208061	10/09/2020	LIGHTING OP	TIONS AUSTRALIA PTY LTD							826.00
	\$APINVCE	<u>Invoice Number</u> 11082020	<u>Payment Details</u> NUSED PARKING DAYS AUG	G 2020-ABE	RDEEN	<u>Amount</u> 826.00	<u>Discount</u>	<u>Retention</u>	<u>PPS</u>	
208062	10/09/2020	RICHARD & B	EATRICE SAVING							500.00
	\$APINVCE	<u>Invoice Number</u> 30143	<u>Payment Details</u> RFD BOND HIRE-PERTH TOV	WN HALL		<u>Amount</u> 500.00	<u>Discount</u>	<u>Retention</u>	<u>PPS</u>	
208063	10/09/2020	NEIL C FERNA	NDES							793.04
	\$CANCHQ	<u>Invoice Number</u> 208063	<u>Payment Details</u> ANZ			<u>Amount</u> 793.04	<u>Discount</u>	<u>Retention</u>	<u>PPS</u>	
208064	10/09/2020	JP & JA JARVI	S							9.08
	\$APINVCE	<u>Invoice Number</u> 26082020	<u>Payment Details</u> RFD ACROD PARKING PERM	ſſŢ		<u>Amount</u> 9.08	<u>Discount</u>	<u>Retention</u>	<u>PPS</u>	
208065	10/09/2020	G & R MARSH	ALL							32.32
	\$APINVCE	<u>Invoice Number</u> 28082020	<u>Payment Details</u> RFD ACROD PARKING			<u>Amount</u> 32.32	<u>Discount</u>	<u>Retention</u>	<u>PPS</u>	
208066	10/09/2020	RTRFM 92.1								99.00
	\$APINVCE	<u>Invoice Number</u> EV2020198	<u>Payment Details</u> RFD THE PINES 2020-EV/2020	0/198		<u>Amount</u> 99.00	<u>Discount</u>	<u>Retention</u>	<u>PPS</u>	
208067	10/09/2020	SELECTED EN	TERPRISES PTY LTD							186.00
	\$APINVCE	<u>Invoice Number</u> OB20201156	<u>Payment Details</u> RFD ROAD CLOSURE FEE-O	B-2020/1156	5	<u>Amount</u> 186.00	<u>Discount</u>	<u>Retention</u>	<u>PPS</u>	
208068	10/09/2020	THIEN PHUC 1	THANH INTERNATIONAL PTY LT	ГD						186.00
	\$APINVCE	Invoice Number OB20201147	<u>Payment Details</u> RFD ROAD CLOSURE FEE-O	B-2020/1147	,	<u>Amount</u> 186.00	<u>Discount</u>	<u>Retention</u>	<u>PPS</u>	



From Perio Cheque/EFT		iod 3	From Date 1/09/2020 To Date 30/09/2020					Y of Perth
Number	Payment Date	Payee					P	ayment Amount
208069	10/09/2020	LUKE HOLT						130.00
	\$APINVCE	<u>Invoice Number</u> 27082020	<u>Payment Details</u> RFD FORKLIFT HIGH RISK LICENSE-L HOLT	<u>Amount</u> 130.00	<u>Discount</u>	<u>Retention</u>	<u>PPS</u>	
208070	10/09/2020	SW & T BUSHB	Y					110.00
	\$APINVCE	<u>Invoice Number</u> 20082020	<u>Payment Details</u> RFD OPTICAL - S BUSHBY	<u>Amount</u> 110.00	<u>Discount</u>	<u>Retention</u>	<u>PPS</u>	
208071	10/09/2020	CROSS DESIGN	1					147.00
	\$APINVCE	<u>Invoice Number</u> 2020/5199	Payment Details RFD APPLICATION 2020/5199 655 HAY ST PTH	<u>Amount</u> 147.00	<u>Discount</u>	<u>Retention</u>	<u>PPS</u>	
208072	10/09/2020	DAN HOLDAM						165.00
	\$APINVCE	<u>Invoice Number</u> 01092020	<u>Payment Details</u> FOOTCARE MANAGEMENT-D HOLDAM	<u>Amount</u> 165.00	<u>Discount</u>	<u>Retention</u>	<u>PPS</u>	
208073	10/09/2020	WR & JE PARK	ER					350.55
	\$APINVCE	<u>Invoice Number</u> 02092020	<u>Payment Details</u> TEAM MRNG LUNCH GOV -OUTSTANDING	<u>Amount</u> 350.55	<u>Discount</u>	<u>Retention</u>	<u>PPS</u>	
208074	10/09/2020	ALYCE & JOEL	HIGGINS					248.14
	\$APINVCE	<u>Invoice Number</u> 25082020	<u>Payment Details</u> RFD LIVE CHAT MNTHLY SUBSCRPTN-A HIGGINS	<u>Amount</u> 248.14	<u>Discount</u>	<u>Retention</u>	<u>PPS</u>	
208075	10/09/2020	ALYCE & JOEL	HIGGINS					135.00
	\$APINVCE	<u>Invoice Number</u> 07092020	<u>Payment Details</u> RFD VMS PAPER ROLLS - A HIGGINS	<u>Amount</u> 135.00	<u>Discount</u>	<u>Retention</u>	<u>PPS</u>	
208076	10/09/2020	KIM KINNEAR						550.00
	\$APINVCE	<u>Invoice Number</u> HG-2020/21	Payment Details RFD WORKBOND-HG-2020/21-11 VANGUARD TCE	<u>Amount</u> 550.00	<u>Discount</u>	<u>Retention</u>	<u>PPS</u>	
208077	10/09/2020	WA SIGN AN PI	RINT MANAGEMENT					153.40
	\$APINVCE	<u>Invoice Number</u> 03092020	<u>Payment Details</u> RFD SIGN APPLICATION-PIER STREET	<u>Amount</u> 153.40	<u>Discount</u>	<u>Retention</u>	<u>PPS</u>	

VIII

From Perio Cheque/EFI		iod 3	From Date 1/09/2020 To Date 30/09/202	20				TY of PERTH
Number	Payment Date	Payee					I	Payment Amount
208078	10/09/2020	DTK WONG						43.00
	\$APINVCE	<u>Invoice Number</u> 01122002	<u>Payment Details</u> CANCELLATION PARKING CARD - 01122002	<u>Amount</u> 43.00	<u>Discount</u>	<u>Retention</u>	<u>PPS</u>	
208079	10/09/2020	BUILD PTY LT	۲̈́D					941.65
	\$APINVCE	<u>Invoice Number</u> 5025747	<u>Payment Details</u> RFD OVERPAID INVOICES	<u>Amount</u> 941.65	<u>Discount</u>	<u>Retention</u>	<u>PPS</u>	
208080	10/09/2020	WESTGROVE	INVESTMENTS					99.00
	\$APINVCE	<u>Invoice Number</u> PT-2020/19	Payment Details RFD WESTGROVE INVESTMNTS-PT-2020/19	<u>Amount</u> 99.00	<u>Discount</u>	<u>Retention</u>	<u>PPS</u>	
208081	10/09/2020	BG AND J WIL	LIAMS					99.00
	\$APINVCE	<u>Invoice Number</u> EV2020/193	<u>Payment Details</u> RFD RUTTER WEDDING - EV-2020/193	<u>Amount</u> 99.00	<u>Discount</u>	<u>Retention</u>	<u>PPS</u>	
208082	10/09/2020	NEWSPACE H	OMES PTY LTD					10.11
	\$APINVCE	<u>Invoice Number</u> 2020/475	Payment Details RFD APP FEE 2020/475 12 ST GEORGES TCE	<u>Amount</u> 10.11	<u>Discount</u>	<u>Retention</u>	<u>PPS</u>	
208083	10/09/2020	DANIEL J MCC	GUINNESS					120.00
	\$APINVCE	<u>Invoice Number</u> 090620	<u>Payment Details</u> HEALTHY LIFESTYLE - D MCGUINNESS	<u>Amount</u> 120.00	<u>Discount</u>	<u>Retention</u>	<u>PPS</u>	
208084	10/09/2020	JOSHUA JOHN	IS					120.00
	\$APINVCE	<u>Invoice Number</u> 27052020	<u>Payment Details</u> HEALTHY LIFESTYLE - JOSHUA JOHNS	<u>Amount</u> 120.00	<u>Discount</u>	<u>Retention</u>	<u>PPS</u>	
208085	10/09/2020	3 ORD STREET	ſ					32,000.00
	\$APINVCE	<u>Invoice Number</u> BPC2019704	Payment Details RFD WORK BOND-BPC-2019/704	<u>Amount</u> 32,000.00	<u>Discount</u>	<u>Retention</u>	<u>PPS</u>	
208086	10/09/2020	TRANSACT CA	APITAL PTYLTD_					372.00
	\$APINVCE	<u>Invoice Number</u> 250775	Payment Details RFD DUPLICATE PAYMENT INVOICE 250775	<u>Amount</u> 372.00	<u>Discount</u>	<u>Retention</u>	<u>PPS</u>	



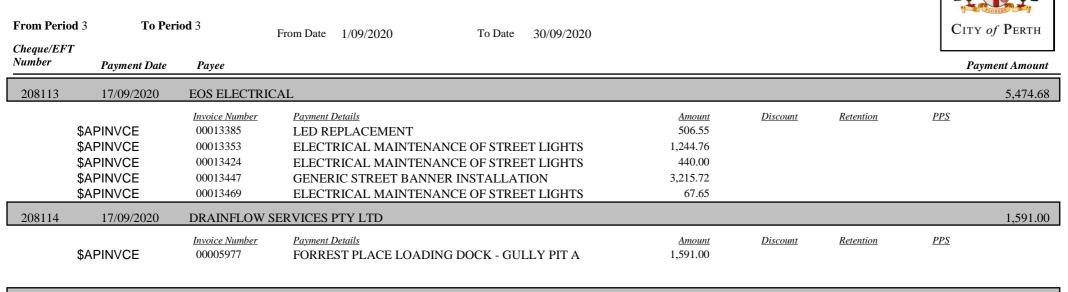
From Perio	od 3 To Per	riod 3	From Date 1/09/2020	To Date 30/09/2020				Сіту	Y of PERTH
Cheque/EF Number	T Payment Date	Payee						Pa	yment Amount
208087	10/09/2020	CAMILLE BOL	IN						120.00
	\$APINVCE	<u>Invoice Number</u> 01092020	<u>Payment Details</u> HEALTHY LIFESTYLE - C	C BOLIN	<u>Amount</u> 120.00	<u>Discount</u>	<u>Retention</u>	<u>PPS</u>	
208088	10/09/2020	CRAIG GIDLEY	ζ.						89.95
	\$APINVCE	<u>Invoice Number</u> 07082020	<u>Payment Details</u> HEALTHY LIFESTYLE - C	C GIDLEY	<u>Amount</u> 89.95	<u>Discount</u>	<u>Retention</u>	<u>PPS</u>	
208089	17/09/2020	LUX EVENTS F	PTY LTD						42,009.00
	\$APINVCE	<u>Invoice Number</u> 200823CP	Payment Details EXEMPTION FROM QUO	TE PROVIDED CM 152796/	<u>Amount</u> 42,009.00	<u>Discount</u>	<u>Retention</u>	<u>PPS</u>	
208090	17/09/2020	HOWARD AND	SONS PYROTECHNICS DISE	PLAYS PTY LTD					99,000.00
	\$APINVCE	<u>Invoice Number</u> INV-00010639	Payment Details SKYWORKS 2021 FIREW(ORKS CONTRACT	<u>Amount</u> 99,000.00	<u>Discount</u>	<u>Retention</u>	<u>PPS</u>	
208091	17/09/2020	REFACE INDUS	STRIES PTY LTD						322.72
	\$APINVCE	<u>Invoice Number</u> 00031602	<u>Payment Details</u> 4X ROLLS OF DVD CORE	E LABELS WITH PHONE N	<u>Amount</u> 322.72	<u>Discount</u>	<u>Retention</u>	<u>PPS</u>	
208092	17/09/2020	MCMULLEN N	OLAN GROUP PTY LTD						4,131.60
	\$APINVCE	<u>Invoice Number</u> 204224	<u>Payment Details</u> MNG SURVEY FOR LIME	E ST & MOUNTS BAY RD	<u>Amount</u> 4,131.60	<u>Discount</u>	<u>Retention</u>	<u>PPS</u>	
208093	17/09/2020	STILES ELECT	RICAL SERVICES						17,471.88
	\$APINVCE	<u>Invoice Number</u> 7908	<u>Payment Details</u> RETENTION RELEASE - S	STREETLIGHTING	<u>Amount</u> 17,471.88	<u>Discount</u>	<u>Retention</u>	<u>PPS</u>	

From Period	13 To Peri	iod 3	From Date 1/09/2020 To Date 30/09/2020				C	ITY of Perth
Cheque/EFT Number	Payment Date	Payee						Payment Amoun
208094	17/09/2020	BIDFOOD WA P	TY LTD					3,494.7
		Invoice Number	Payment Details	<u>Amount</u>	<u>Discount</u>	<u>Retention</u>	<u>PPS</u>	
	\$APINVCE	I50205657.PER	CATERING SUPPLIES FOR CITIPLACE COMMUNIT	538.75				
:	\$APINVCE	I50263085.PER	CATERING SUPPLIES FOR CITIPLACE COMMUNIT	730.25				
:	\$APINVCE	I50226607.PER	CATERING SUPPLIES FOR CITIPLACE COMMUNIT	1,211.42				
;	\$APINVCE	I50216506.PER	CATERING SUPPLIES FOR CITIPLACE COMMUNIT	104.39				
:	\$APINVCE	I50263073.PER	CATERING SUPPLIES FOR CITIPLACE COMMUNIT	107.80				
:	\$APINVCE	I50216505.PER	CATERING SUPPLIES FOR CITIPLACE COMMUNIT	357.47				
:	\$APINVCE	I50236848.PER	CATERING SUPPLIES FOR CITIPLACE COMMUNIT	415.95				
:	\$APINVCE	I50263084.PER	CATERING SUPPLIES FOR CITIPLACE COMMUNIT	28.72				
208095	17/09/2020	ILLION AUSTRA	ALIA PTY LTD T/AS TENDERLINK.COM					687.5
		Invoice Number	Payment Details	Amount	Discount	Retention	PPS	
	\$APINVCE	AU-355612	TENDERLINK SUBSCRIPTION 2020/21	687.50				
208096	17/09/2020	OOH!MEDIA ST	REET FURNITURE PTY LTD (ADSHEL)					25,621.7
		Invoice Number	Payment Details	Amount	Discount	<u>Retention</u>	PPS	
	\$APINVCE	33294623	REMOVAL OF 6 BUS SHELTERS AND 3 DIGITAL	25,621.78				
208097	17/09/2020	IRON MOUNTA	IN AUSTRALIA GROUP PTY LTD					4,523.2
		Invoice Number	Payment Details	Amount	Discount	<u>Retention</u>	PPS	
:	\$APINVCE	AUS704522	SECURE DESTRUCTION INCLUDING HIRE OF 4 B	20.75				
	\$APINVCE	AUS715285	VAULT - PT - 502670 - ARCHIVE STORAGE AN	364.58				
	\$APINVCE	AUS669100	SECURE BINS (HR) FY20/21	20.75				
	\$APINVCE	AUS704521	IRON MOUNTAIN - RECYCLED WASTE BIN ORDER	10.37				
	\$APINVCE	AUS713282	GENERAL - RR 502540 - STORAGE AND RETRIE	2,118.04				
	\$APINVCE	AUS715355	NAV GENERAL STORAGE SPLIT INTO STORAGE &	1,602.96				
	\$APINVCE	AUS687074	SECURE BINS (HR) FY20/21	32.92				
	\$APINVCE	AUS715286	IRON MOUNTAIN ACCOUNT NDT STORAGE OF	332.84				
	\$APINVCE	AUS704713	SECURE SHREDDING BIN LOWER GROUND FLOOR	10.37				
	\$APINVCE	109005521	COLD STORAGE AT IRON MOUNTAIN 6YQN	9.68				
208098	17/09/2020	ADVANCED AU						820.0
		Invoice Number	Payment Details	Amount	Discount	Retention	PPS	
	\$APINVCE	00098595	ADBLUE 1.000 POD FOR ALL NEW COMMERCIAL	<u>Amount</u> 550.00	<u>Discount</u>	Kelention	<u> </u>	
	\$APINVCE	00098570	SOLVENT FOR CLEANING GREASE / OILS AND G	270.00				
		00070370	SOLVENTTOR CLEANING OREASE/ OILS AND U	270.00				

From Perio		iod 3	From Date 1/09/2020 To Date 30/09/2020					Y of Perth
Cheque/EFT Number	Payment Date	Payee					Pa	yment Amount
208099	17/09/2020	NESPRESSO						94.20
	\$APINVCE	<u>Invoice Number</u> 35080915	<u>Payment Details</u> NESPRESSO FOR ICITY KIOSK - FINANCIAL YE	<u>Amount</u> 94.20	<u>Discount</u>	<u>Retention</u>	<u>PPS</u>	
208100	17/09/2020	INTERNATIO	NAL ART SERVICES					1,386.94
	\$APINVCE \$APINVCE \$APINVCE	<u>Invoice Number</u> A-147390 A-148271 A-146409	Payment Details NON CLIMATE STORAGE FOR JUNIPER WINDOWS NON CLIMATE STORAGE FOR JUNIPER WINDOWS NON CLIMATE STORAGE FOR JUNIPER WINDOWS	<u>Amount</u> 462.31 462.32 462.31	<u>Discount</u>	<u>Retention</u>	<u>PPS</u>	
208101	17/09/2020	AIR & POWEF	R					853.60
	\$APINVCE	<u>Invoice Number</u> 66353	Payment Details NEW AIR COMPRESSOR NEEDED FOR HAY ST BOL	<u>Amount</u> 853.60	<u>Discount</u>	<u>Retention</u>	<u>PPS</u>	
208102	17/09/2020	RUAH COMM	UNITY SERVICES					32,899.90
	\$APINVCE	<u>Invoice Number</u> PSI000442	Payment Details THREE MONTH CONTRACT BETWEEN THE CITY OF	<u>Amount</u> 32,899.90	<u>Discount</u>	<u>Retention</u>	<u>PPS</u>	
208103	17/09/2020	THYSSENKRU	JPP ELEVATOR AUSTRALIA PTY LTD					45,357.06
	\$APINVCE \$APINVCE \$APINVCE \$APINVCE \$APINVCE \$APINVCE \$APINVCE \$APINVCE \$APINVCE \$APINVCE \$APINVCE \$APINVCE	<u>Invoice Number</u> 8067112873 8067112867 8067112880 8060004741 8067112893 8067112893 8067112834 8060004740 8067112890 8060004746 8067112886 8067112859	Payment Details LIFT AND ESCALATOR MAINTENANCE SERVICES LIFT AND ESCALATOR MAINTENANCE SERVICES LIFT AND ESCALATOR MAINTENANCE SERVICES CITIPLACE, ROE STREET & PIER STREET LIFT LIFT AND ESCALATOR MAINTENANCE SERVICES LIFT AND ESCALATOR MAINTENANCE SERVICES LIFT AND ESCALATOR MAINTENANCE SERVICES CITIPLACE, ROE STREET & PIER STREET LIFT LIFT AND ESCALATOR MAINTENANCE SERVICES RECTIFICATION OF REGAL PLACE CAR PARK LI LIFT AND ESCALATOR MAINTENANCE SERVICES RECTIFICATION OF REGAL PLACE CAR PARK LI LIFT AND ESCALATOR MAINTENANCE SERVICES LIFT AND ESCALATOR MAINTENANCE SERVICES	<u>Amount</u> 1,289.29 2,137.42 1,261.70 9,797.70 1,575.08 1,068.71 996.90 7,348.00 1,719.82 13,992.00 1,715.31 2,455.13	<u>Discount</u>	<u>Retention</u>	<u>PPS</u>	
208104	17/09/2020	GLOBAL AUT	OCOAT PTY LTD					293.61
	\$APINVCE	<u>Invoice Number</u> SINV391342	Payment Details SUPPLY OF 2 X JOTAMASTIC 90 STD8208 N35	<u>Amount</u> 293.61	<u>Discount</u>	<u>Retention</u>	<u>PPS</u>	
Report Name [Warrant 2.rpt]		SBRO	WN	Print Date	2/10/20	Page	Number

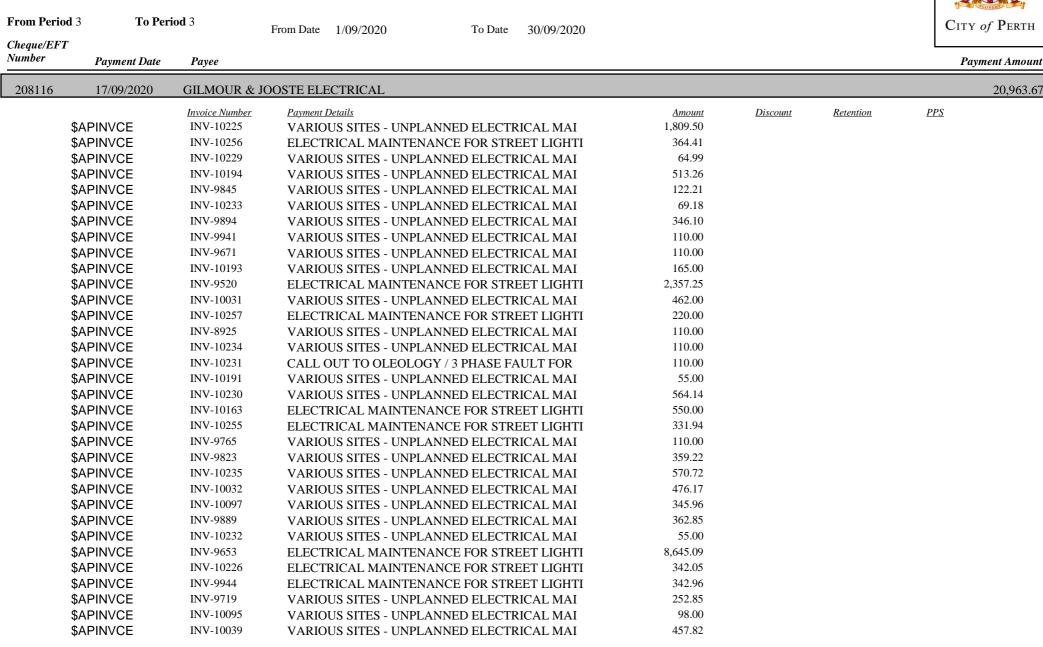


From Perio Cheque/EF		iod 3	From Date 1/09/2020 To Date 30/09/2020					TY of Perth	
Number	Payment Date	Payee						Payment Amount	
208105	17/09/2020	ENVIROPATH P	TY LTD T/ AS SPOT'S ALL SURFACE					11,048.00	
	\$APINVCE \$APINVCE	<u>Invoice Number</u> 2830 2829	<u>Payment Details</u> CULTURAL CENTRE CAR PARK BIRD DROPPING D CAR PARK PLANNED DEGREASING MAINTENANCE	<u>Amount</u> 220.00 10,828.00	<u>Discount</u>	<u>Retention</u>	<u>PPS</u>		
208106	17/09/2020	ATOM SUPPLY						2,412.48	
	\$APINVCE \$APINVCE \$APINVCE	<u>Invoice Number</u> P2106103 P2105169 P2106111	Payment Details STORES STOCK STORES STOCK STORES STOCK	<u>Amount</u> 218.46 206.45 1,987.57	<u>Discount</u>	<u>Retention</u>	<u>PPS</u>		
208107	17/09/2020	TRUCK CENTRI	UCK CENTRE (WA) PTY LTD						
	\$APINVCE	<u>Invoice Number</u> 1600588-000001	<u>Payment Details</u> NEW REPLACEMENT HORN SWITCH FOR VOLVO	<u>Amount</u> 165.40	<u>Discount</u>	<u>Retention</u>	<u>PPS</u>		
208108	17/09/2020	CANON PRODU	CTION PRINTING AUSTRALIA PTY LTD					142.93	
	\$APINVCE	<u>Invoice Number</u> 1506172	<u>Payment Details</u> MAINTENANCE TCS4SA STANDALONE SCANNER -	<u>Amount</u> 142.93	<u>Discount</u>	<u>Retention</u>	<u>PPS</u>		
208109	17/09/2020	SUNNY INDUST	TRIAL BRUSHWARE					674.83	
	\$APINVCE	<u>Invoice Number</u> 00022278	<u>Payment Details</u> BRUSHES FOR ROAD SWEEPERS	<u>Amount</u> 674.83	<u>Discount</u>	<u>Retention</u>	<u>PPS</u>		
208110	17/09/2020	MMM (WA) PTY	/ LTD					11,350.69	
	\$APINVCE	<u>Invoice Number</u> 00102662	<u>Payment Details</u> RETN RELEASE 00102392/00102426/00102443	<u>Amount</u> 11,350.69	<u>Discount</u>	<u>Retention</u>	<u>PPS</u>		
208111	17/09/2020	DEPARTMENT	OF TRANSPORT					9,003.90	
	\$APINVCE	<u>Invoice Number</u> 4139242	<u>Payment Details</u> VEHICLE REGISTRATION SEARCHES (WA)	<u>Amount</u> 9,003.90	<u>Discount</u>	<u>Retention</u>	<u>PPS</u>		
208112	17/09/2020	SONIC HEALTH	PLUS PTY LTD					445.50	
	\$APINVCE	<u>Invoice Number</u> 2143244	Payment Details PRE EMPLOYMENT MEDICAL - BRODY COUSENS	<u>Amount</u> 445.50	<u>Discount</u>	<u>Retention</u>	<u>PPS</u>		



208115	17/09/2020	JAMES BENNE	JAMES BENNETT PTY LTD							
		Invoice Number	Payment Details	<u>Amount</u>	Discount	Retention	PPS			
	\$APINVCE	PSO408598	LIBRARY STOCK PURCHASES OF ASSORTED BOOK	249.25						
	\$APINVCE	4728441	ASSORTED E-BOOKS - PER AXS	160.64						
	\$APINVCE	PSO408597	LIBRARY STOCK PURCHASES OF ASSORTED BOOK	113.51						
	\$APINVCE	PSO408599	LIBRARY STOCK PURCHASES OF ASSORTED BOOK	29.95						

MUNICIPAL FUND





From Perio Cheque/EFI		iod 3	From Date 1/09/2020 To Date 30/09/2020				-	TY of Perth
Number	Payment Date	Payee						Payment Amount
208117	17/09/2020	TRUGRADE P	FY LTD					488.40
	\$APINVCE	<u>Invoice Number</u> 00021613	Payment Details STORES STOCK	<u>Amount</u> 488.40	<u>Discount</u>	<u>Retention</u>	<u>PPS</u>	
208118	17/09/2020	FE TECHNOLO	DGIES PTY LTD					11,398.08
	\$APINVCE	<u>Invoice Number</u> SVIP022118	Payment Details ANNUAL MAINTENANCE FOR CIRCULATION ASSIS	<u>Amount</u> 11,398.08	<u>Discount</u>	<u>Retention</u>	<u>PPS</u>	
208119	17/09/2020	IMAGE SOUR	CE DIGITAL SOLUTIONS					1,299.10
	\$APINVCE \$APINVCE \$APINVCE \$APINVCE \$APINVCE	<u>Invoice Number</u> 453235 453327 453328 453340 453265	Payment Details CPP LOGO FROSTING ON GLASS PANELS COREFLUTE SIGNS TO NOTIFY PATROLS AT NEW EER DECALS TO SUPPORT TRADERS WITH VOUCH EAST END REVITALISATION VOUCHER PROGRAM WINDOW DECAL REMOVAL - 60 ROYAL ST	<u>Amount</u> 225.50 434.50 214.50 122.10 302.50	<u>Discount</u>	<u>Retention</u>	<u>PPS</u>	
208120	17/09/2020	MESSAGENET	PTY LTD					582.14
	\$APINVCE	<u>Invoice Number</u> 1188167	Payment Details ORDER FOR MONTHLY MESSAGENET BILLING FOR	<u>Amount</u> 582.14	<u>Discount</u>	<u>Retention</u>	<u>PPS</u>	
208121	17/09/2020	CAT WELFAR	E SOCIETY INC T/AS CAT HAVEN					50.00
	\$APINVCE	<u>Invoice Number</u> 00160833	Payment Details CAT SERVICES 20-21	<u>Amount</u> 50.00	<u>Discount</u>	<u>Retention</u>	<u>PPS</u>	
208122	17/09/2020	GJK FACILITY	SERVICES					152,625.17
	\$APINVCE \$APINVCE	<u>Invoice Number</u> 387286 387288	<u>Payment Details</u> PLANNED CAR PARK CLEANING AS PER CONTRAC PLANNED CAR PARK CLEANING AS PER CONTRAC	<u>Amount</u> 76,853.59 75,771.58	<u>Discount</u>	<u>Retention</u>	<u>PPS</u>	
208123	17/09/2020	LIGHTSPEED	COMMUNICATIONS AUSTRALIA PTY LTD T/AS					36,909.84
	\$APINVCE \$APINVCE \$APINVCE	<u>Invoice Number</u> 86917 86920 86919	<u>Payment Details</u> Q24000 MOORE ST CCTV INFRASTRUCTURE Q24158, 24160, 21450, 24149 ANNUAL FIBRE PREVENTATIVE MAINTENANCE 20	<u>Amount</u> 4,660.76 29,434.08 2,815.00	<u>Discount</u>	<u>Retention</u>	<u>PPS</u>	

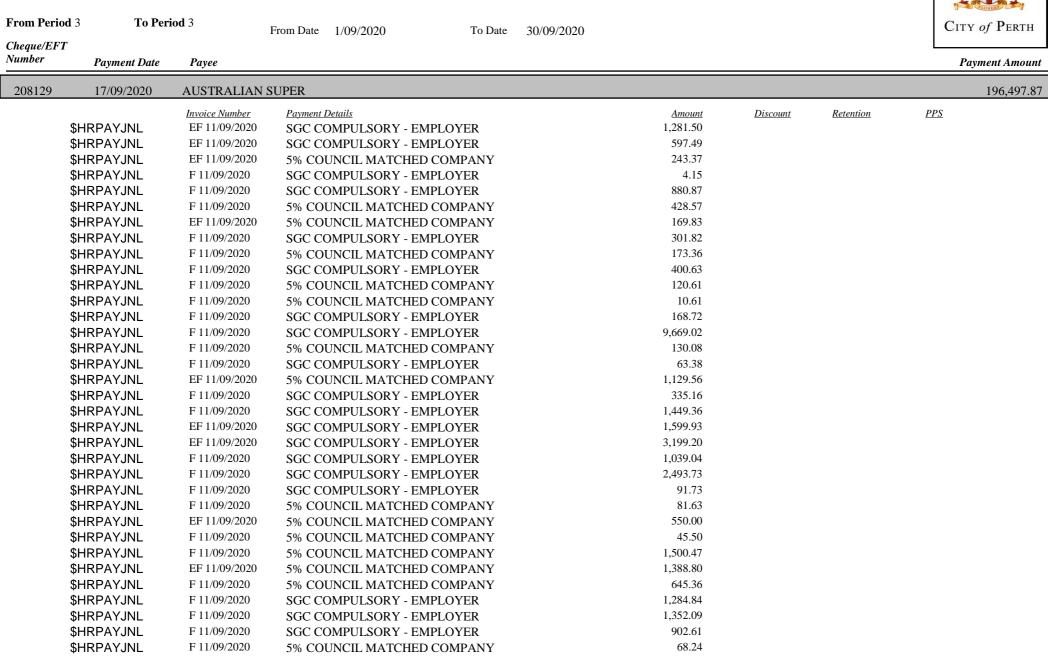


MUNICIPAL FUND

From Perioo Cheque/EFT		iod 3	From Date 1/09/2020	To Date 30/09/2020					t of Perth
Number	Payment Date	Payee						Pa	yment Amount
208124	17/09/2020	LINFOX ARMA	AGUARD PTY LTD T/AS ARMAC	GUARD					527.00
	\$APINVCE	<u>Invoice Number</u> 06631925	<u>Payment Details</u> COIN AND CHEQUES COLLE	ECTION FOR FINANCE	<u>Amount</u> 527.00	<u>Discount</u>	<u>Retention</u>	<u>PPS</u>	
208125	17/09/2020	ARUP							12,561.45
	\$APINVCE \$APINVCE	<u>Invoice Number</u> 39-200773 39-2008-46	<u>Payment Details</u> ROE ST ENHANCEMENT PRO LINSIG TRAFFIC MODELLIN		<u>Amount</u> 8,967.75 3,593.70	<u>Discount</u>	<u>Retention</u>	<u>PPS</u>	
208126	17/09/2020	GAVIN CHARI	LES BURGESS						4,224.00
	\$APINVCE	<u>Invoice Number</u> 71	Payment Details \$4,224.00 INC GST FOR DELIV	VERY OF 2 X SE	<u>Amount</u> 4,224.00	<u>Discount</u>	<u>Retention</u>	<u>PPS</u>	
208127	17/09/2020	DATALINE VI	SUAL LINK PTY LTD						7,075.41
	\$APINVCE \$APINVCE \$APINVCE \$APINVCE \$APINVCE \$APINVCE \$APINVCE \$APINVCE	<u>Invoice Number</u> 53122 53115 53120 53125 53121 531121 53114 53118 53119	Payment Details CONTRACT 100385 CONTRACT 100385 CONTRACT 100385 Q10519 CONTRACT 100385 CONTRACT 100385 CONTRACT 100385 CONTRACT 100385		<u>Amount</u> 580.25 332.75 460.63 2,718.14 464.75 1,309.00 283.14 926.75	<u>Discount</u>	<u>Retention</u>	<u>PPS</u>	
208128	17/09/2020	LATERAL(W.A	A)PTY LTD						181.50
	\$APINVCE	<u>Invoice Number</u> INV-8077	<u>Payment Details</u> CPAMS SUPPORT		<u>Amount</u> 181.50	<u>Discount</u>	<u>Retention</u>	<u>PPS</u>	

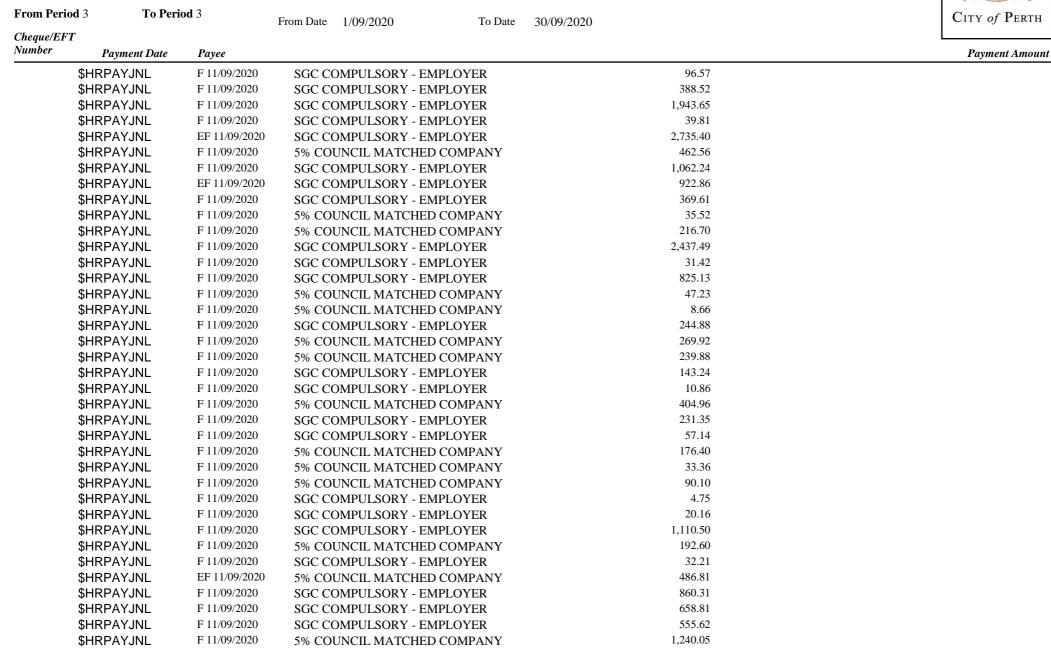


MUNICIPAL FUND





MUNICIPAL FUND



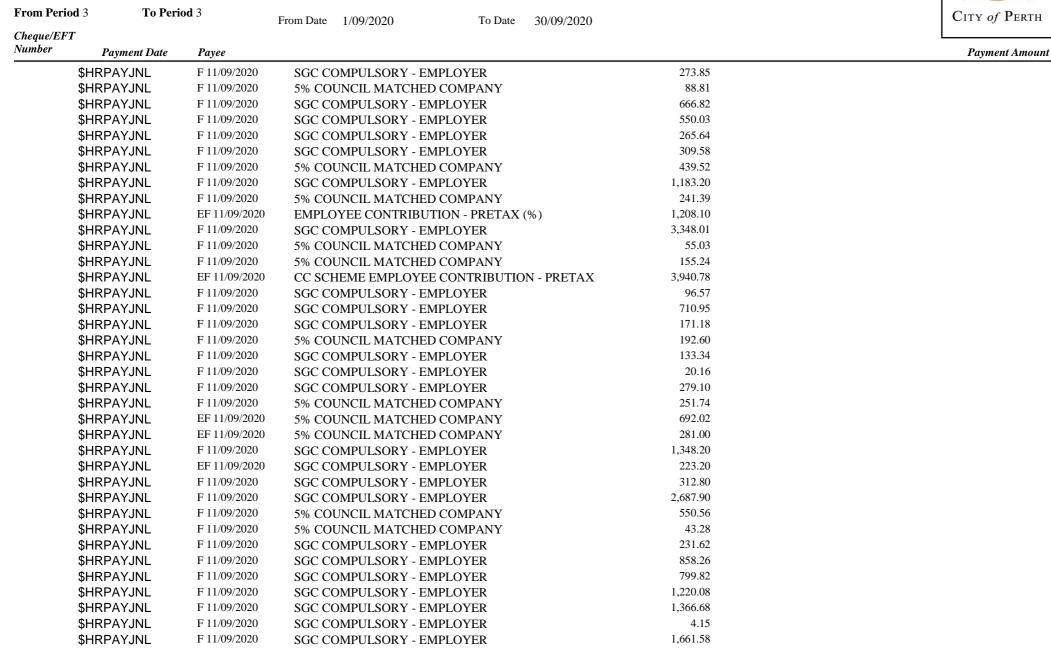


MUNICIPAL FUND



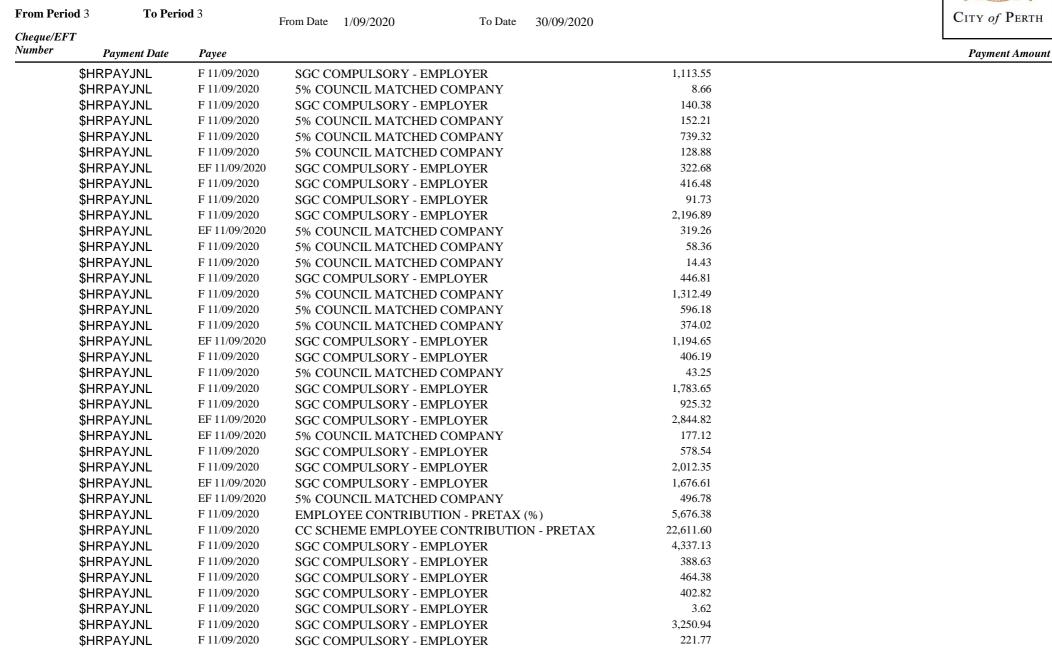


MUNICIPAL FUND



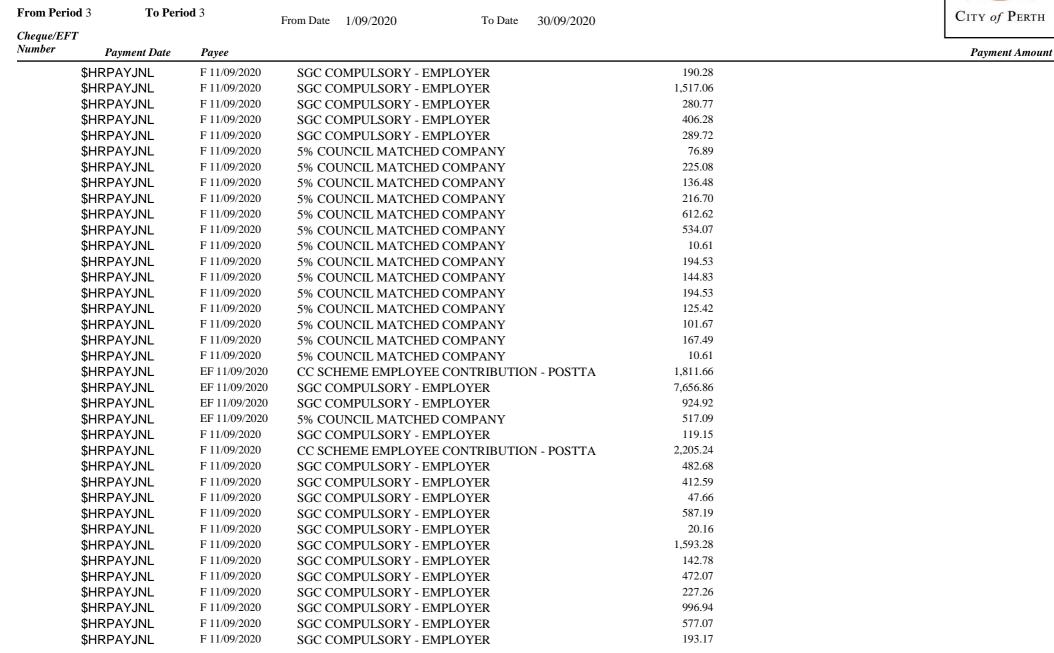


MUNICIPAL FUND





MUNICIPAL FUND

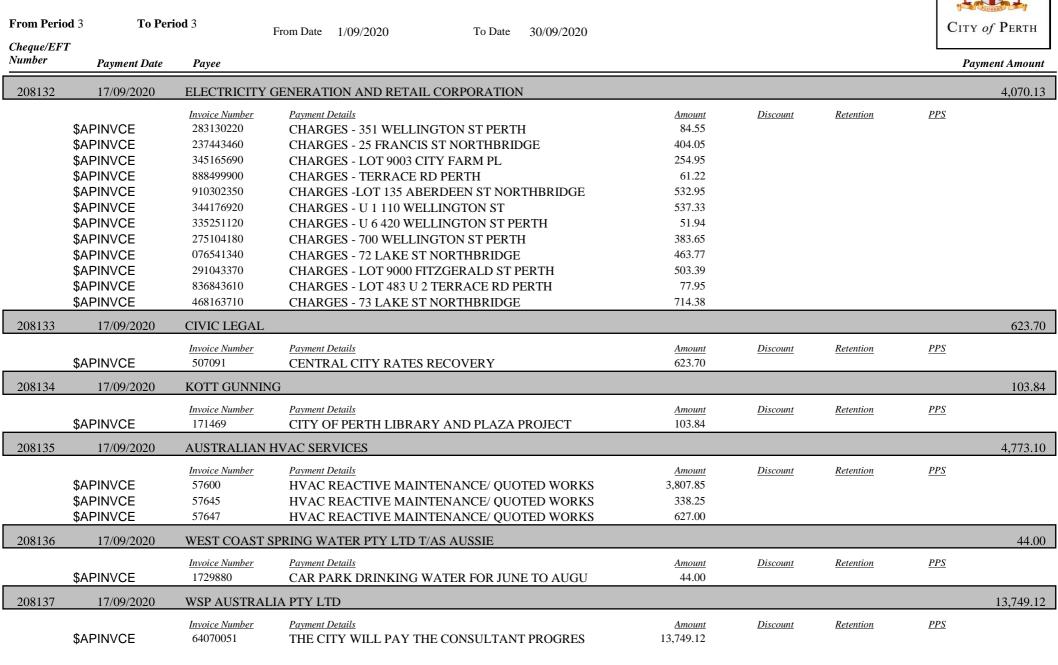




MUNICIPAL FUND

From Perio	d 3 To Peri	od 3	From Date 1/09/2020	To Date 30/09/2020					of Perth
Cheque/EF1 Number	Payment Date	Payee						Pa	yment Amount
	\$HRPAYJNL	F 11/09/2020	SGC COMPULSORY - EMPLOYI	ER	10.86				
	\$HRPAYJNL	F 11/09/2020	SGC COMPULSORY - EMPLOYI	ER	1,639.69				
	\$HRPAYJNL	F 11/09/2020	SGC COMPULSORY - EMPLOYI	ER	273.64				
	\$HRPAYJNL	F 11/09/2020	SGC COMPULSORY - EMPLOYI	ER	1,199.05				
	\$HRPAYJNL	F 11/09/2020	5% COUNCIL MATCHED COMP	PANY	216.70				
	\$HRPAYJNL	F 11/09/2020	5% COUNCIL MATCHED COMP	PANY	1,656.27				
	\$HRPAYJNL	F 11/09/2020	5% COUNCIL MATCHED COMP	PANY	445.65				
	\$HRPAYJNL	F 11/09/2020	5% COUNCIL MATCHED COMP	PANY	624.79				
	\$HRPAYJNL	F 11/09/2020	5% COUNCIL MATCHED COMP	PANY	246.31				
	\$HRPAYJNL	F 11/09/2020	5% COUNCIL MATCHED COMP	PANY	140.06				
	\$HRPAYJNL	F 11/09/2020	5% COUNCIL MATCHED COMP	PANY	164.64				
	\$HRPAYJNL	F 11/09/2020	5% COUNCIL MATCHED COMP	PANY	10.61				
	\$HRPAYJNL	F 11/09/2020	5% COUNCIL MATCHED COMP	PANY	73.89				
	\$HRPAYJNL	F 11/09/2020	5% COUNCIL MATCHED COMP	PANY	511.63				
	\$HRPAYJNL	EF 11/09/2020	SGC COMPULSORY - EMPLOYI	ER	5.70				
	\$HRPAYJNL	F 11/09/2020	CC SCHEME EMPLOYEE CONT	RIBUTION - PRETAX	59.02				
	\$HRPAYJNL	F 11/09/2020	5% COUNCIL MATCHED COMP	PANY	62.71				
208130	17/09/2020	MCLEODS BA	ARRISTERS AND SOLICITORS						2,868.80
		Invoice Number	Payment Details		Amount	<u>Discount</u>	<u>Retention</u>	PPS	
	\$APINVCE	115410	ELECTIONS TRAINING WORKS	SHOP - JENNIFER L	2,868.80				
208131	17/09/2020	MASTEC AUS	TRALIA PTY LTD						770.00
		Invoice Number	Payment Details		Amount	Discount	Retention	PPS	
	\$APINVCE	00076267	CONTAINER DEPOSIT SCHEME	Е	770.00				

MUNICIPAL FUND





MUNICIPAL FUND

From Perio Cheque/EF Number		iod 3 Pavee	From Date 1/09/2020 To Date 30/09/2020					Y of Perth
208138	17/09/2020	AUSTRALIA P	O\$T(677495)					4,136.97
200130	\$APINVCE	<u>Invoice Number</u> 677495	Payment Details POSTAGE CHARGES AUG 2020	<u>Amount</u> 4,136.97	<u>Discount</u>	<u>Retention</u>	<u>PPS</u>	1,150.97
208139	17/09/2020	REDFISH TECH	HNOLOGIES PTY LTD					9,460.00
	\$APINVCE	<u>Invoice Number</u> IV00003380	Payment Details SUPPORT AND MAINTENANCE OF COUNCIL	<u>Amount</u> 9,460.00	<u>Discount</u>	<u>Retention</u>	<u>PPS</u>	
208140	17/09/2020	DORMAKABA	AUSTRALIA PTY LTD					2,550.38
	\$APINVCE \$APINVCE \$APINVCE	<u>Invoice Number</u> 35WA785269 35WA785662 35WA785667	<u>Payment Details</u> UNPLANNED AUTODOOR MAINTENANCE FOR UNPLANNED AUTODOOR MAINTENANCE FOR UNPLANNED AUTODOOR MAINTENANCE FOR	<u>Amount</u> 251.90 2,046.58 251.90	<u>Discount</u>	<u>Retention</u>	<u>PPS</u>	
208141	17/09/2020	QUANTUM BU	JILDING SERVICES					1,277.34
	\$APINVCE \$APINVCE \$APINVCE	<u>Invoice Number</u> 00003425 00003424 00003423	<u>Payment Details</u> VARIOUS SITES - UNPLANNED MAINTENANCE - VARIOUS SITES - UNPLANNED MAINTENANCE - VARIOUS SITES - UNPLANNED MAINTENANCE -	<u>Amount</u> 71.50 948.99 256.85	<u>Discount</u>	<u>Retention</u>	<u>PPS</u>	
208142	17/09/2020	BROWNES FO	ODS OPERATIONS PTY LTD					48.64
	\$APINVCE	<u>Invoice Number</u> 15559826	<u>Payment Details</u> DEPOT WEEKLY MILK DELIVERY 1 JULY 2020 -	<u>Amount</u> 48.64	<u>Discount</u>	<u>Retention</u>	<u>PPS</u>	
208143	17/09/2020	AUSTRALIAN	SERVICES UNION					466.20
	\$HRPAYJNL \$HRPAYJNL	<u>Invoice Number</u> EF 11/09/2020 F 11/09/2020	<u>Payment Details</u> AUSTRALIAN SERVICES UNION AUSTRALIAN SERVICES UNION	<u>Amount</u> 25.90 440.30	<u>Discount</u>	<u>Retention</u>	<u>PPS</u>	
208144	17/09/2020	AUSTRALIA POST						2,387.31
	\$APINVCE	<u>Invoice Number</u> 1009873790	<u>Payment Details</u> AUSTRALIA POST OVER THE COUNTER INFRINGE	<u>Amount</u> 2,387.31	<u>Discount</u>	<u>Retention</u>	<u>PPS</u>	
208145	17/09/2020	INTEGRITY SA	AMPLING (WA)					4,521.00
	\$APINVCE	<u>Invoice Number</u> 00002538	Payment Details ALCOHOL & DRUG TESTING PER PR0019	<u>Amount</u> 4,521.00	<u>Discount</u>	<u>Retention</u>	<u>PPS</u>	



From Period Cheque/EFT	3 To Peri	iod 3	From Date 1/09/2020 To Date 30/09/2020					TY of Perth
Number	Payment Date	Payee						Payment Amount
208146	17/09/2020	MARK REISIN	IGER T/AS MFR AUTOELECTRICS					2,783.15
		Invoice Number	Payment Details	<u>Amount</u>	<u>Discount</u>	<u>Retention</u>	<u>PPS</u>	
	\$APINVCE	1836	CALL OUT TO RECTIFY FAULTS IN RUBBISH TR	214.94				
9	\$APINVCE	1839	CALL OUT TO RECTIFY FAULTS IN RUBBISH TR	581.38				
9	\$APINVCE	1840	CALL OUT TO RECTIFY FAULTS IN RUBBISH TR	156.40				
	\$APINVCE	1841	CALL OUT TO RECTIFY FAULTS IN RUBBISH TR	1,323.54				
\$	\$APINVCE	1838	CALL OUT TO RECTIFY FAULTS IN RUBBISH TR	106.10				
	\$APINVCE	1837	CALL OUT TO RECTIFY FAULTS IN RUBBISH TR	400.79				
208147	17/09/2020	THE BRAND A	AGENCY					201,958.59
		Invoice Number	Payment Details	Amount	Discount	Retention	PPS	
\$	\$APINVCE	244361	ALWAYS ON AUGUST - PRODUCTION COSTS	7,755.00				
9	\$APINVCE	243932	HOTJAR - JUL AUG SEP	1,798.80				
9	\$APINVCE	244369	UPGRADE NETWORK AND SECURITY ACTUALS	5,425.75				
9	\$APINVCE	244586	ALWAYS ON - AUGUST MEDIA	6,447.10				
\$	\$APINVCE	244587	DIRECT TRADED MEDIA AND FEES FOR BACK TO	3,756.50				
9	\$APINVCE	244360	VOICE AND TEXT TRANSLATION OF THE PERTH	2,442.00				
9	\$APINVCE	244367	BAU SUPPORT & MAIN 22 JUL TO 21 AUG	8,384.75				
\$	\$APINVCE	244368	NEWS & UPDATES UX	4,721.19				
9	\$APINVCE	244585	DIRECT TRADED MEDIA AND FEES FOR BACK TO	29,150.00				
\$	\$APINVCE	244371	BRAND PERTH - BRAND PROPOSITION TESTING	67,258.24				
9	\$APINVCE	244366	VISIT PERTH MAILCHIMP BUTTON	748.00				
-	\$APINVCE	244588	ALWAYS ON - AUGUST MEDIA	24,200.00				
	\$APINVCE	244364	CITY OF PERTH CORPORATE WEBSITE RESKIN	20,885.26				
	\$APINVCE	244589	ALWAYS ON - AUGUST MEDIA	13,200.00				
9	\$APINVCE	244362	ALWAYS ON AUGUST - PRODUCTION COSTS	1,573.00				
\$	\$APINVCE	244365	IPMC MAP ENHANCEMENTS PHASE 3	4,213.00				
208148	17/09/2020	WESTERN ME	ETROPOLITAN REGIONAL COUNCIL					54.78
		Invoice Number	Payment Details	Amount	Discount	<u>Retention</u>	PPS	
	\$APINVCE	M-2009102	GREEN WASTE TIPPING FEES 20/21	54.78				
208149	17/09/2020	CASE INVEST	MENTS PTY LTD T/AS SOS MARINE					4,675.00
\$	\$APINVCE	<u>Invoice Number</u> 00015070	Payment Details SAFETY VESTS FOR PARKING INFORMATION OFF	<u>Amount</u> 4,675.00	<u>Discount</u>	<u>Retention</u>	<u>PPS</u>	



MUNICIPAL FUND

From Perioo Cheque/EFT Number			From Date 1/09/2020 To Date 30/09/2020					Y of Perth
Number	Payment Date	Payee					P	ayment Amount
208150	17/09/2020	WRC MECHAN	NICAL WA					470.25
	\$APINVCE	<u>Invoice Number</u> 3946	<u>Payment Details</u> CALL OUT TO HAY ST BOLLARD FAULT - REPLA	<u>Amount</u> 470.25	<u>Discount</u>	<u>Retention</u>	<u>PPS</u>	
208151	17/09/2020	ELEMENT ADV	VISORY PTY LTD T/AS THE PLANNING GROUP					3,729.00
	\$APINVCE	<u>Invoice Number</u> 51683	<u>Payment Details</u> POINT FRASER OVERFLOW PARKING	<u>Amount</u> 3,729.00	<u>Discount</u>	<u>Retention</u>	<u>PPS</u>	
208152	17/09/2020	CARAT AUSTR	RALIA MEDIA SERVICES PTY LTD					70,536.59
	\$APINVCE \$APINVCE	<u>Invoice Number</u> 578098 578099	<u>Payment Details</u> ALWAYS ON - AUGUST ALWAYS ON - AUGUST	<u>Amount</u> 61,116.51 9,420.08	<u>Discount</u>	<u>Retention</u>	<u>PPS</u>	
208153	17/09/2020	ROWSON'S PLU	UMBING SERVICES PTY LTD					515.08
	\$APINVCE \$APINVCE	<u>Invoice Number</u> 817741 817737	<u>Payment Details</u> BACKFLOW TESTING - NORTHBRIDGE PIAZZA VARIOUS SITES - UNPLANNED PLUMBING MAINT	<u>Amount</u> 215.95 299.13	<u>Discount</u>	<u>Retention</u>	<u>PPS</u>	
208154	17/09/2020	EXECUTIVE R	ISK SOLUTIONS(AUSTRALIA)PTY LTD					1,188.00
	\$APINVCE	<u>Invoice Number</u> 7544	Payment Details ARMED OFFENDER, SIP & LOCKDOWN SCENARIO	<u>Amount</u> 1,188.00	<u>Discount</u>	<u>Retention</u>	<u>PPS</u>	
208155	17/09/2020	ALLMAKES PT	TY LTD T/AS BRANDWORX AUSTRALIA					622.12
	\$APINVCE \$APINVCE \$APINVCE	<u>Invoice Number</u> 724036 724037 724038	<u>Payment Details</u> UNIFORM PARKING INFORMATION OFFICERS & P UNIFORM TECHNICAL SERVICES UNIFORM TECHNICAL SERVICES	<u>Amount</u> 85.60 295.61 240.91	<u>Discount</u>	<u>Retention</u>	<u>PPS</u>	
208156	17/09/2020	WEST BUILD P	PRODUCTS PTY LTD					2,437.60
	\$APINVCE	<u>Invoice Number</u> 151391	Payment Details STORES STOCK	<u>Amount</u> 2,437.60	<u>Discount</u>	<u>Retention</u>	<u>PPS</u>	
208157	17/09/2020	PERTH TEMPO	PRARY FENCING					2,772.00
	\$APINVCE	<u>Invoice Number</u> 00001144	<u>Payment Details</u> SUPPLY OF TEMPORARY FENCE AT JH ABRAHAMS	<u>Amount</u> 2,772.00	<u>Discount</u>	<u>Retention</u>	<u>PPS</u>	



Payment Details by Invoice			MUNICIPAL FUND				Ŵ	FX	
From Period	d 3 To Peri	iod 3	From Date 1/09/2020 To Date 30/09/2020				Сіту	of PERTH	
Cheque/EFT Number	Payment Date	Payee					Pa	yment Amount	
208158	17/09/2020	FLURO TRAINI	ING PTY LTD					198.00	
	\$APINVCE	<u>Invoice Number</u> INV-0022	Payment Details AMEND 2X ANIMATIONS FOR ELEARNING	<u>Amount</u> 198.00	<u>Discount</u>	<u>Retention</u>	<u>PPS</u>		
208159	17/09/2020	NETSTAR AUS	TRALIA PL T/AS PINPOINT					4,670.60	
	\$APINVCE	<u>Invoice Number</u> 99964	<u>Payment Details</u> IN VEHICLE MONITORING SYSTEM FOR LICENSE	<u>Amount</u> 4,670.60	<u>Discount</u>	<u>Retention</u>	<u>PPS</u>		
208160	17/09/2020	ECLIPSE SOILS	PTY LTD					8,520.05	
	\$APINVCE	<u>Invoice Number</u> PERT01044074	Payment Details SUPPLY 50M3 AQUAMOR MULCH	<u>Amount</u> 8,520.05	<u>Discount</u>	<u>Retention</u>	<u>PPS</u>		
208161	17/09/2020	CLEANSWEEP	(WA)PTY LTD					24,419.19	
	\$APINVCE \$APINVCE	<u>Invoice Number</u> INV-6489 INV-6776	<u>Payment Details</u> PLANNED CAR PARK SWEEPING AS PER CONTRAC PLANNED CAR PARK SWEEPING AS PER CONTRAC	<u>Amount</u> 11,047.34 13,371.85	<u>Discount</u>	<u>Retention</u>	<u>PPS</u>		
208162	17/09/2020	WINC AUSTRALIA PTY PTD 721.							
	\$APINVCE \$APINVCE \$APINVCE \$APINVCE \$APINVCE \$APINVCE \$APINVCE \$APINVCE \$APINVCE \$APINVCE	<u>Invoice Number</u> 9033640688 9033696117 9033646986 9033637486 9033646881 9033646881 9033648936 9033648936 903365203 9033646893	Payment Details COMMUNITY DEVELOPMENT ALLIANCE STATIONERY ORDER FOR GOVERNANCE UNIT BOTTLED WATER - FIRE CONTROL ROOM - COUN COMMUNITY DEVELOPMENT ALLIANCE STATIONERY, KITCHEN AND CLEANING SUPPLIE STATIONERY & KITCHEN SUPPLIER LVL 7 COMMUNITY DEVELOPMENT ALLIANCE STATIONARY FOR PARKING SERVICES & KITCHE 20/21 STATIONERY AND OFFICE SUPPLIES - G DEPOT CATERING, CLEANING & STATIONERY SU	<u>Amount</u> 41.58 38.50 7.52 14.30 7.52 108.02 59.66 152.41 237.49 54.22	<u>Discount</u>	<u>Retention</u>	<u>PPS</u>		
208163	17/09/2020	SHRED-X PTY	LTD					49.50	
	\$APINVCE	<u>Invoice Number</u> 01486353	<u>Payment Details</u> SECURE UNIFORM DISPOSAL (PARKING SERVICE	<u>Amount</u> 49.50	<u>Discount</u>	<u>Retention</u>	<u>PPS</u>		
208164	17/09/2020	BAREFOOT ME	EDIA CO					825.00	
	\$APINVCE	<u>Invoice Number</u> 1095	<u>Payment Details</u> VIDEOGRAPHY FOR THE DANJOO	<u>Amount</u> 825.00	<u>Discount</u>	<u>Retention</u>	<u>PPS</u>		
Report Name [V	Warrant 2.rpt]		SBRC	OWN	Print Date	2/10/20	Page N	umber 7	

MUNICIPAL FUND

From Period Cheque/EFT		iod 3	From Date 1/09/2020 To Date 30/09/2020				С	ITY of PERTH			
Number	Payment Date	Payee						Payment Amount			
208165	17/09/2020	FOOD TECHN	OLOGY SERVICES PTY LTD					19,702.69			
	\$APINVCE	<u>Invoice Number</u> 00004656	Payment Details FOOD TECHNOLOGY SERVICES FOOD BUSINESS	<u>Amount</u> 19,702.69	<u>Discount</u>	<u>Retention</u>	<u>PPS</u>				
208166	17/09/2020	ACE SECURIT	Y AND EVENTS SERVICES					12,831.53			
	\$APINVCE	<u>Invoice Number</u> 00006546	Payment Details SECURITY FOR LIBRARY DURING OPENING HOUR	<u>Amount</u> 12,831.53	<u>Discount</u>	<u>Retention</u>	<u>PPS</u>				
208167	17/09/2020	WINDOW WIF	NDOW WIPERS								
	\$APINVCE	Invoice Number WW23513	Payment Details VARIOUS SITES -WINDOW CLEANING - 2020/21	<u>Amount</u> 110.00	<u>Discount</u>	<u>Retention</u>	<u>PPS</u>				
208168	17/09/2020	OPM(2012)PT	A(2012)PTY LTD T/AS OSBORNE PARK MAZDA								
	\$APINVCE	<u>Invoice Number</u> 25342J-A	Payment Details REVERSAL OF CREDIT CM25342J	<u>Amount</u> 19.20	<u>Discount</u>	<u>Retention</u>	<u>PPS</u>				
208169	17/09/2020	HOBAN RECR	HOBAN RECRUITMENT								
	\$APINVCE	<u>Invoice Number</u> H47350	<u>Payment Details</u> HOBAN - LABOUR HIRE 20/21	<u>Amount</u> 4,634.40	<u>Discount</u>	<u>Retention</u>	<u>PPS</u>				
208170	17/09/2020	LE TOBOGGA	N					414.50			
	\$APINVCE	<u>Invoice Number</u> LT-104706	<u>Payment Details</u> LIBRARY STOCK - FOREIGN LANGUAGE BOOKS	<u>Amount</u> 414.50	<u>Discount</u>	<u>Retention</u>	<u>PPS</u>				
208171	17/09/2020	TRAVIS HAY	TO PHOTOGRAPHY					2,359.50			
	\$APINVCE \$APINVCE	<u>Invoice Number</u> 00001813 00001820	<u>Payment Details</u> CATHEDRAL SQUARE VIDEO KINGS PARK - WILDFLOWER & ICONIC PLACES	<u>Amount</u> 885.50 1,474.00	<u>Discount</u>	<u>Retention</u>	<u>PPS</u>				
208172	17/09/2020	JOELZ PTY LT	ID T/AS BAX SERVICES					9,845.00			
	\$APINVCE	<u>Invoice Number</u> 00000244	Payment Details CLAISEBROOK CHANNEL CLEANING SERVICE	<u>Amount</u> 9,845.00	<u>Discount</u>	<u>Retention</u>	<u>PPS</u>				
208173	17/09/2020	MARK KELLY	T/AS WIZARD TRAINING SOLUTIONS					3,630.00			
	\$APINVCE	<u>Invoice Number</u> WIZZ05	Payment Details WIZARD TRAINING SOLUTIONS - ICITY VOLUNT	<u>Amount</u> 3,630.00	<u>Discount</u>	<u>Retention</u>	<u>PPS</u>				

VIII

From Perio Cheque/EFT Number		iod 3 Payee	From Date 1/09/2020 To Date 30/09/2020					Y of Perth
208174	17/09/2020	ASSEMBLY &	CO PTY LTD					10,768.45
20017	\$APINVCE \$APINVCE	<u>Invoice Number</u> 1161 1157	Payment Details CATHEDRAL SQUARE CONTRIBUTIONS CLAUSE 4 CATHEDRAL SQUARE CONTRIBUTIONS CLAUSE 4	<u>Amount</u> 9,346.70 1,421.75	<u>Discount</u>	<u>Retention</u>	<u>PPS</u>	10,100110
208175	17/09/2020	SUEZ RECYCL	JNG & RECOVERY PTY LTD					14,532.21
	\$APINVCE \$APINVCE	<u>Invoice Number</u> 39035411 165194	<u>Payment Details</u> PARKS REFUSE & GREENWASTE DISPOSAL SIDELIFT OPERATIONS OF CRAWLEY/NEDLANDS	<u>Amount</u> 8,372.21 6,160.00	<u>Discount</u>	<u>Retention</u>	<u>PPS</u>	
208176	17/09/2020	GRENSHED PT	TY LTD T/AS LIVING TURF				176.00	
	\$APINVCE	<u>Invoice Number</u> 53480/01	Payment Details SUPPLY 1 X 20LT ENDORSE	<u>Amount</u> 176.00	<u>Discount</u>	<u>Retention</u>	<u>PPS</u>	
208177	17/09/2020	JACOBS DOUV	WE EGBERTS AU PTY LTD			453.60		
	\$APINVCE	<u>Invoice Number</u> 9280137357	<u>Payment Details</u> COFFEE SUPPLIES FOR LEVEL 7 - 2020/21	<u>Amount</u> 453.60	<u>Discount</u>	<u>Retention</u>	<u>PPS</u>	
208178	17/09/2020	VOCUS PTY L	TD					11,511.50
	\$APINVCE	<u>Invoice Number</u> P614378	<u>Payment Details</u> YEAR 2 OF VOCUS INTERNET SERVICES CONTRA	<u>Amount</u> 11,511.50	<u>Discount</u>	<u>Retention</u>	<u>PPS</u>	
208179	17/09/2020	TAK SHUN DIO	CKSON CHEUNG - TAKO PRINT SOLUTIONS					463.20
	\$APINVCE	<u>Invoice Number</u> INV-T15871	Payment Details PRINTING OF BOOKMARKS AND POSTCARDS FOR	<u>Amount</u> 463.20	<u>Discount</u>	<u>Retention</u>	<u>PPS</u>	
208180	17/09/2020	BATTERIES PL	LUS					178.20
	\$APINVCE	<u>Invoice Number</u> 641452	Payment Details NEW BATTERY FOR PARKS UTE	<u>Amount</u> 178.20	<u>Discount</u>	<u>Retention</u>	<u>PPS</u>	
208181	17/09/2020	DRY CLEANIN	IG EXPRESS PTY LTD T/AS DRYCLEAN &					115.50
	\$APINVCE \$APINVCE \$APINVCE	<u>Invoice Number</u> 1907 1925 1911	Payment Details RANGER AND SURVEILLANCE DRY CLEANING 20- DRY CLEANING FOR PARKING INFORMATION OFF CPP OPS DRYCLEANING	<u>Amount</u> 38.50 46.20 30.80	<u>Discount</u>	<u>Retention</u>	<u>PPS</u>	

MUNICIPAL FUND

From Period Cheque/EFT		iod 3	From Date 1/09/2020 To Date 30/09/2020				Сіт	y of Perth
Number	Payment Date	Payee					P	ayment Amount
208182	17/09/2020	AUSTRALIAN F	PARKING AND REVENUE CONTROL PTY LTD					7,603.20
	\$APINVCE	<u>Invoice Number</u> INV-00057231	Payment Details PDA ENFORCEMENT SYSTEM HOSTING AND LICEN	<u>Amount</u> 7,603.20	<u>Discount</u>	<u>Retention</u>	<u>PPS</u>	
208183	17/09/2020	LOUISE RICHA	RDSON T/AS LOUISE RICHARDSON AND					1,100.01
	\$APINVCE	<u>Invoice Number</u> INV-0145	Payment Details PROVISION OF STAKEHOLDER ENGAGEMENT	<u>Amount</u> 1,100.01	<u>Discount</u>	<u>Retention</u>	<u>PPS</u>	
208184	17/09/2020	TSTEE GREEN	F/TRUST & TSTEE HOOD F/TRUST T/A OFFICE					1,623.93
	\$APINVCE \$APINVCE \$APINVCE \$APINVCE \$APINVCE \$APINVCE \$APINVCE \$APINVCE \$APINVCE \$APINVCE \$APINVCE \$APINVCE \$APINVCE \$APINVCE	Invoice Number	Payment DetailsCATERING MILK SUPPLIESRED ROOM AND LEVEL 4 MILK 2020-21MILK SUPPLY FOR LEVEL 5LEVEL ONE MILK ORDER - JULY 2020 ONWARDMILK SUPPLY FOR 11TH FLOOR COMMISSIONERSMILK SUPPLY FOR CITIPLACE REST CENTREICITY KIOSK MILK SUPPLYMILK - 2992 - LEVEL 7 (GOV & FIN)MILK SUPPLIES FOR LG HUB 2020/21 - ICT ALEVEL 8 MILK SUPPLIESMILK SUPPLY FOR LEVEL 2LEVEL ONE MILK ORDER - JULY 2020 ONWARDRINGWATER LIMITEDPayment Details	<u>Amount</u> 142.56 319.91 142.56 117.04 10.56 47.52 21.12 145.16 197.76 120.70 253.44 105.60	<u>Discount</u>	<u>Retention</u>	<u>PPS</u>	46.80
	\$APINVCE	864577	DRINKING WATER FOR PARKS CRIB ROOMS	46.80	_	_	_	
208186	17/09/2020		(AUSTRALIA)PTY LTD T/AS DULUX					37.63
	\$APINVCE	<u>Invoice Number</u> WC04-0132504	<u>Payment Details</u> PAINT AND HARDWARE SUPPLIES FOR USE IN G	<u>Amount</u> 37.63	<u>Discount</u>	<u>Retention</u>	<u>PPS</u>	
208187	17/09/2020	GPC ASIA PACI	FIC PTY LTD T/AS NAPA					444.62
	\$APINVCE \$APINVCE \$APINVCE	<u>Invoice Number</u> 1870036203 1870036177 1870036117	<u>Payment Details</u> REAR INDICATOR LIGHT FOR LARGE RUBBISH T REAR INDICATOR LIGHT FOR LARGE RUBBISH T REAR INDICATOR LIGHT FOR LARGE RUBBISH T	<u>Amount</u> 71.50 301.62 71.50	<u>Discount</u>	<u>Retention</u>	<u>PPS</u>	

MUNICIPAL FUND

From Perio Cheque/EFI		iod 3	From Date 1/09/2020 To Date 30/09/2020				у Ст	TY of PERTH			
Number	Payment Date	Payee						Payment Amount			
208188	17/09/2020	DATACOM SY	STEMS (AU) PTY LTD					1,601.13			
	\$APINVCE	<u>Invoice Number</u> INV985930	<u>Payment Details</u> KMM KEYBOARD MOUSE TERRACE RD HUT	<u>Amount</u> 1,601.13	<u>Discount</u>	<u>Retention</u>	<u>PPS</u>				
208189	17/09/2020	HERITAGE WA	HERITAGE WAY PTY LTD (DOMUS NURSERY)								
	\$APINVCE	<u>Invoice Number</u> 145768	Payment Details SUPPLY & DELIVER 70 LOMANDRA LIME TUFF 1	<u>Amount</u> 432.37	<u>Discount</u>	<u>Retention</u>	<u>PPS</u>				
208190	17/09/2020	RICOH AUSTR	RICOH AUSTRALIA PTY LTD								
	\$APINVCE	<u>Invoice Number</u> 13492653	<u>Payment Details</u> BLANKET ORDER FOR 2020/21 COP RICOH CONT	<u>Amount</u> 4,434.54	<u>Discount</u>	<u>Retention</u>	<u>PPS</u>				
208191	17/09/2020	MELANIE DIW	MELANIE DIWATA GRIFFITHS								
	\$APINVCE	<u>Invoice Number</u> 0190524	<u>Payment Details</u> ALWAYS ON - GIG GUIDE - AUGUST 2020 TO J	<u>Amount</u> 150.00	<u>Discount</u>	<u>Retention</u>	<u>PPS</u>				
208192	17/09/2020	THE TRUSTEE	E FOR TWO FEET AND A HEARTBEAT UNIT					726.00			
	\$APINVCE	<u>Invoice Number</u> 00014852	<u>Payment Details</u> ICONIC PERTH PLACES: CATHEDRAL SQUARE	<u>Amount</u> 726.00	<u>Discount</u>	<u>Retention</u>	<u>PPS</u>				
208193	17/09/2020	THE TRUSTEE	E FOR KOJONUP UNIT TRUST T/AS BJ SYSTEMS					1,320.00			
	\$APINVCE	<u>Invoice Number</u> 804516	Payment Details LIB 6 MONTH ACCESS CONTROL MAINTENANCE	<u>Amount</u> 1,320.00	<u>Discount</u>	<u>Retention</u>	<u>PPS</u>				
208194	17/09/2020	THE GRIFFITH	H FAMILY TRUST T/AS SUPERSTOCK SERVICES					125.60			
	\$APINVCE \$APCREDT \$APINVCE	<u>Invoice Number</u> 40424517 654511 40419111	<u>Payment Details</u> FRUIT JUICE AND DAIRY PRODUCTS FOR THE C THE GRIFFITH FA MILK FOR CHILD CARE	<u>Amount</u> 50.40 (4.33) 79.53	<u>Discount</u>	<u>Retention</u>	<u>PPS</u>				
208195	17/09/2020	KNOWN ASSC	OCIATES INVESTMENTS PTY LTD T/AS KNOWN					16,585.84			
	\$APINVCE	<u>Invoice Number</u> INV-0129	Payment Details COLOUR INSTALLATIONS MALLS - EXPERIENCE	<u>Amount</u> 16,585.84	<u>Discount</u>	<u>Retention</u>	<u>PPS</u>				



From Perio Cheque/EFT		iod 3	From Date 1/09/2020 To Date 30/09/2020					TY of Perth			
Number	Payment Date	Payee						Payment Amount			
208196	17/09/2020	SELECT FRES	H PTY LTD					176.08			
	\$APINVCE \$APINVCE	<u>Invoice Number</u> 280356 280494	<u>Payment Details</u> FRUIT AND VEG FOR CHILD CARE FRUIT AND VEGETABLES	<u>Amount</u> 146.18 29.90	<u>Discount</u>	<u>Retention</u>	<u>PPS</u>				
208197	17/09/2020	303 MULLENL	03 MULLENLOWE AUSTRALIA PTY LTD T/AS 303								
	\$APINVCE \$APINVCE	<u>Invoice Number</u> 5000712462 5000712462	<u>Payment Details</u> PRODUCTION AND FILMING COSTS FOR ALWAYS PRODUCTION AND FILMING COSTS FOR ALWAYS	<u>Amount</u> 6,789.55 0.11	<u>Discount</u>	<u>Retention</u>	<u>PPS</u>				
208198	17/09/2020	OFFICEASY P	TY LTD T/AS OFFICE BASE					369.00			
	\$APINVCE	<u>Invoice Number</u> INV-10293	Payment Details C.HOUSE SIT STAND DESK MOUNT QU-15107	<u>Amount</u> 369.00	<u>Discount</u>	<u>Retention</u>	<u>PPS</u>				
208199	17/09/2020	INITIATIVE M	NITIATIVE MEDIA AUSTRALIA PTY LTD								
	\$APINVCE \$APINVCE	<u>Invoice Number</u> 52254 52253	<u>Payment Details</u> MEDIA PLACEMENT FEES FOR ELECTION CAMPAI MEDIA PLACEMENT FEES FOR ELECTION CAMPAI	<u>Amount</u> 24.61 3,158.89	<u>Discount</u>	<u>Retention</u>	<u>PPS</u>				
208200	17/09/2020	WITH ARCHIT	FECTURE STUDIO PTY LTD					3,168.00			
	\$APINVCE	<u>Invoice Number</u> INV-2074	Payment Details VARIATION TO CONTRACT NO 2 - CITY PLANNI	<u>Amount</u> 3,168.00	<u>Discount</u>	<u>Retention</u>	<u>PPS</u>				
208201	17/09/2020	GPC ASIA PAG	CIFIC PTY LTD T/AS COVS					61.60			
	\$APINVCE	<u>Invoice Number</u> 1640236671	Payment Details CABIN FILTERS FOR LARGE RUBBISH TRUCKS,	<u>Amount</u> 61.60	<u>Discount</u>	<u>Retention</u>	<u>PPS</u>				
208202	17/09/2020	ELAN ENERG	Y MATRIX PTY LTD					156.34			
	\$APINVCE	<u>Invoice Number</u> 003014	Payment Details DISPOSAL OF TRUCK AND VEHICLE TYRES TO E	<u>Amount</u> 156.34	<u>Discount</u>	<u>Retention</u>	<u>PPS</u>				
208203	17/09/2020	STANTEC AU	STRALIA PTY LTD					12,333.76			
	\$APINVCE \$APINVCE	<u>Invoice Number</u> 258464 259666	<u>Payment Details</u> PIER ST CATENARY LIGHTING SYSTEM DESIGN PIER ST CATENARY LIGHTING SYSTEM DESIGN	<u>Amount</u> 7,926.88 4,406.88	<u>Discount</u>	<u>Retention</u>	<u>PPS</u>				



MUNICIPAL FUND

From Perio Cheque/EFI		iod 3	From Date 1/09/2020 To Date 30/09/2020				(CITY of Perth		
Number	Payment Date	Payee						Payment Amount		
208204	17/09/2020	PENNANT HO	USE PTY LTD T/AS PENNANT HOUSE					300.00		
	\$APINVCE	<u>Invoice Number</u> INV-0594	Payment Details ANZ FLAG REPAIRS	<u>Amount</u> 300.00	<u>Discount</u>	<u>Retention</u>	<u>PPS</u>			
208205	17/09/2020	OHURA GROU	HURA GROUP PTY LTD							
	\$APINVCE	<u>Invoice Number</u> INV-0092	Payment Details INDUSTRIAL RELATIONS SUPPORT - AUGUST 20	<u>Amount</u> 962.50	<u>Discount</u>	<u>Retention</u>	<u>PPS</u>			
208206	17/09/2020	CHRISTOPHE	RISTOPHER WILLIAM GRIFFITHS T/ AS VISUAL							
	\$APINVCE	<u>Invoice Number</u> 103562	Payment Details VISIT PERTH BRANDED TEMPLATES MICROSOFT	<u>Amount</u> 1,534.50	<u>Discount</u>	<u>Retention</u>	<u>PPS</u>			
208207	17/09/2020	PEDDLE PERT	DDLE PERTH PTY LTD T/AS PEDDLE PERTH							
	\$APINVCE	<u>Invoice Number</u> INV-0380	Payment Details GRANT PAID OUT ON PURCHASE ORDER 238015	<u>Amount</u> 500.00	<u>Discount</u>	<u>Retention</u>	<u>PPS</u>			
208208	17/09/2020	EQUILIBRIUM	I INTERACTIVE PTY LTD T/AS EQUILIBRIUM					16,545.06		
	\$APINVCE \$APINVCE \$APINVCE	<u>Invoice Number</u> 8138 8140 8139	<u>Payment Details</u> SEO SET UP AND MONTH 1 - EQU DATA AND ANALYTICS CONTRACT - EQU SEO SET UP AND MONTH 1 - EQU	<u>Amount</u> 4,224.00 6,865.06 5,456.00	<u>Discount</u>	<u>Retention</u>	<u>PPS</u>			
208209	17/09/2020	THE TRUSTEE	E FOR PAM FAMILY TRUST T/AS					4,653.00		
	\$APINVCE	<u>Invoice Number</u> PAM077	Payment Details PUBLIC ART MAINTENANCE FOR ACCESSION #4	<u>Amount</u> 4,653.00	<u>Discount</u>	<u>Retention</u>	<u>PPS</u>			
208210	17/09/2020	MEGAN AND	ERSON T/AS HANGDOG					368.00		
	\$APINVCE	<u>Invoice Number</u> INV984	<u>Payment Details</u> PERFORMANCE FEE FOR INSPIRED BY DOGS AUT	<u>Amount</u> 368.00	<u>Discount</u>	<u>Retention</u>	<u>PPS</u>			
208211	17/09/2020	BLUE COLLA	R PEOPLE					19,691.41		
	\$APINVCE \$APINVCE \$APINVCE	<u>Invoice Number</u> 00148860 00148861 00148859	<u>Payment Details</u> WAC DAYSHIFT LABOUR COSTS 24-8-20 TO 30- HIRE OF BLUE COLLAR CARPENTER FOR 4 WEEK LABOUR HIRE NIGHTSHIFT WE 1/9/20	<u>Amount</u> 9,165.96 2,059.42 8,466.03	<u>Discount</u>	<u>Retention</u>	<u>PPS</u>			



From Period Cheque/EFT		od 3	From Date 1/09/2020 To Date 30/09/2020				C	LITY of PERTH			
Number	Payment Date	Payee						Payment Amount			
208212	17/09/2020	BOC GASES AU	JSTRALIA LTD					128.87			
	\$APINVCE	<u>Invoice Number</u> 4026459757	Payment Details HIRE OF GASES BOTTLES FOR DEPOT	<u>Amount</u> 128.87	<u>Discount</u>	<u>Retention</u>	<u>PPS</u>				
208213	17/09/2020	BUILDING & C	JILDING & CONSTRUCTION INDUSTRY TRAININ								
	\$APINVCE	<u>Invoice Number</u> 140920	<u>Payment Details</u> BCITF AS AT AUGUST 2020	<u>Amount</u> 24,065.89	<u>Discount</u>	<u>Retention</u>	<u>PPS</u>				
208214	17/09/2020	BUNNINGS BU	ILDING SUPPLIES P/L					879.74			
	\$APINVCE \$APINVCE \$APINVCE	<u>Invoice Number</u> 2010/01551487 2404/01363051 2404/01360907	<u>Payment Details</u> WASTE & CLEANING DAYSHIFT - SANITATION & WASTE & CLEANING DAYSHIFT - SANITATION & 3 X SHEETS CARTER HOLT HARVEY FORMRITE 2	<u>Amount</u> 271.25 373.74 234.75	<u>Discount</u>	<u>Retention</u>	<u>PPS</u>				
208215	17/09/2020	HOLCIM(AUST	LCIM(AUSTRALIA)PTY LTD								
	\$APINVCE	<u>Invoice Number</u> 9407121854	Payment Details 255 SAINT GEORGES TCE SUPPLY OF 0.8 M3 O	<u>Amount</u> 351.56	<u>Discount</u>	<u>Retention</u>	<u>PPS</u>				
208216	17/09/2020	CABCHARGE A	AUSTRALIA PTY LTD					59.39			
	\$APINVCE	<u>Invoice Number</u> 01039951P2002	Payment Details CABCHARGE LEVEL 2	<u>Amount</u> 59.39	<u>Discount</u>	<u>Retention</u>	<u>PPS</u>				
208217	17/09/2020	CAPITAL APPL	JANCES PTY LTD T/AS CITY RETRAVISION					225.00			
	\$APINVCE	<u>Invoice Number</u> 60056451	Payment Details LIBRARY -REPLACEMENT MICROWAVE LEVEL 1 K	<u>Amount</u> 225.00	<u>Discount</u>	<u>Retention</u>	<u>PPS</u>				
208218	17/09/2020	CFMEU MININ	G & ENERGY DIVISION					288.00			
	\$HRPAYJNL \$HRPAYJNL	<u>Invoice Number</u> EF 11/09/2020 F 11/09/2020	<u>Payment Details</u> CFMEU CFMEU	<u>Amount</u> 256.00 32.00	<u>Discount</u>	<u>Retention</u>	<u>PPS</u>				
208219	17/09/2020	CHILD SUPPOR	RT AGENCY					1,967.69			
	\$HRPAYJNL \$HRPAYJNL	<u>Invoice Number</u> F 11/09/2020 EF 11/09/2020	Payment Details ATO CHILD SUPPORT AGENCY ATO CHILD SUPPORT AGENCY	<u>Amount</u> 699.93 1,267.76	<u>Discount</u>	<u>Retention</u>	<u>PPS</u>				

From Perio Cheque/EFI		iod 3	From Date 1/09/2020 To Date	30/09/2020					CITY of Perth	
Number	Payment Date	Payee							Payment Amount	
208220	17/09/2020	PROSEGUR AU	STRALIA PTY LTD T/AS CHUBB SECURITY	,					7,778.28	
	\$APINVCE	<u>Invoice Number</u> M2751830	Payment Details PARKING TICKET MACHINE CASH CO	UNTING AN	<u>Amount</u> 7,778.28	<u>Discount</u>	<u>Retention</u>	<u>PPS</u>		
208221	17/09/2020	CITY OF PERTH	I STAFF SOCIAL CLUB						854.00	
	\$HRPAYJNL \$HRPAYJNL	<u>Invoice Number</u> EF 11/09/2020 F 11/09/2020	<u>Payment Details</u> SOCIAL CLUB SOCIAL CLUB		<u>Amount</u> 21.00 833.00	<u>Discount</u>	<u>Retention</u>	<u>PPS</u>		
208222	17/09/2020	DARDANUP BU	RDANUP BUTCHERING UNIT TRUST T/AS DARDANUP							
	\$APINVCE \$APINVCE	<u>Invoice Number</u> BL539221 BL538749	<u>Payment Details</u> DARDANUP MEATS DARDANUP MEATS		<u>Amount</u> 624.47 418.12	<u>Discount</u>	<u>Retention</u>	<u>PPS</u>		
208223	17/09/2020	LANDGATE							214.28	
	\$APINVCE	<u>Invoice Number</u> 359033-1000042	<u>Payment Details</u> LANDGATE - VALUATIONS, TITLE SEAB	RCHES &	<u>Amount</u> 214.28	<u>Discount</u>	<u>Retention</u>	<u>PPS</u>		
208224	17/09/2020	DILENA METAI	L SALES						148.00	
	\$APINVCE	<u>Invoice Number</u> 147510	Payment Details STEEL SHEETS REQUIRED FOR FABRIC.	ATION TO	<u>Amount</u> 148.00	<u>Discount</u>	<u>Retention</u>	<u>PPS</u>		
208225	17/09/2020	THE TRUSTEE I	FOR ILLION AUSTRALIA UNIT TRUST T/AS	5					1,137.29	
	\$APINVCE \$APINVCE	<u>Invoice Number</u> 931609 933030	Payment Details DEBT COLLECTION AND CREDIT RISK A DEBT COLLECTION SERVICE TO RETRIE		<u>Amount</u> 1,056.00 81.29	<u>Discount</u>	<u>Retention</u>	<u>PPS</u>		
208226	17/09/2020	FARINOSI & SO	ONS PTY LTD						150.10	
	\$APINVCE	<u>Invoice Number</u> 10974896	<u>Payment Details</u> SUPPLY OF VARIOUS SIZES OF TREATE	D PINE	<u>Amount</u> 150.10	<u>Discount</u>	<u>Retention</u>	<u>PPS</u>		
208227	17/09/2020	HEALTH INSUR	RANCE FUND OF WA						201.65	
	\$HRPAYJNL	<u>Invoice Number</u> F 11/09/2020	<u>Payment Details</u> HEALTH INSURANCE FUND		<u>Amount</u> 201.65	<u>Discount</u>	<u>Retention</u>	<u>PPS</u>		

MUNICIPAL FUND

X

From Perio <i>Cheque/EFT</i>		iod 3 F	From Date 1/09/2020 To Date 30/09/2020				Сіт	Y of Perth
Number	Payment Date	Payee					P	ayment Amount
208228	17/09/2020	HOSPITAL BENH	EFIT FUND OF WA					560.70
	\$HRPAYJNL \$HRPAYJNL	<u>Invoice Number</u> EF 11/09/2020 F 11/09/2020	<u>Payment Details</u> HOSPITAL BENEFIT FUND HOSPITAL BENEFIT FUND	<u>Amount</u> 255.70 305.00	<u>Discount</u>	<u>Retention</u>	<u>PPS</u>	
208229	17/09/2020	JOHN TIERNEY						2,301.00
	\$APINVCE \$APINVCE \$APINVCE \$APINVCE	<u>Invoice Number</u> 00001745 00001746 00001748 00001747	Payment Details VEHICLE CLEANING 20-21 RANGER CAR CLEANING SERVICES 20-21 VEHICLE CLEANING 20-21 VEHICLE CLEANING 20-21	<u>Amount</u> 1,174.00 450.00 37.00 640.00	<u>Discount</u>	<u>Retention</u>	<u>PPS</u>	
208230	17/09/2020	KONE ELEVATO	DRS PTY LTD					339.77
	\$APINVCE	<u>Invoice Number</u> 191926613	Payment Details CAR PARK AUTO DOORS UNPLANNED	<u>Amount</u> 339.77	<u>Discount</u>	<u>Retention</u>	<u>PPS</u>	
208231	17/09/2020	BUCHER MUNIC	CIPAL PTY LTD					1,620.44
	\$APINVCE \$APINVCE	<u>Invoice Number</u> 978004 978003	<u>Payment Details</u> LARGE PINS FOR URBIN COMPACTOR SLIDE SWE REPLACEMENT PARTS FOR BRUSH ARM ON	<u>Amount</u> 916.23 704.21	<u>Discount</u>	<u>Retention</u>	<u>PPS</u>	
208232	17/09/2020	MAJOR MOTOR	S PTY LTD					111.77
	\$APINVCE	<u>Invoice Number</u> 945994	Payment Details REPLACEMENT HEATER ROOF TRAY FOR LARGE I	<u>Amount</u> 111.77	<u>Discount</u>	<u>Retention</u>	<u>PPS</u>	
208233	17/09/2020	MALCOLM THO	MPSON PUMPS PTY LTD					5,303.39
	\$APINVCE	<u>Invoice Number</u> SLI21104816	Payment Details UPGRADE OF FAULT PROBES AT THE PT FRASER	<u>Amount</u> 5,303.39	<u>Discount</u>	<u>Retention</u>	<u>PPS</u>	
208234	17/09/2020	MERCURY						68.68
	\$APINVCE	<u>Invoice Number</u> CIMM4351435/6	Payment Details COURIER FOR UNDER WARRANTY REPAIRS TO SA	<u>Amount</u> 68.68	<u>Discount</u>	<u>Retention</u>	<u>PPS</u>	
208235	17/09/2020	MINDARIE REG	IONAL COUNCIL					30,912.80
	\$APINVCE \$APINVCE	<u>Invoice Number</u> SINV-042533 SINV-042488	<u>Payment Details</u> GREEN WASTE TIPPING FEES 20/21 PROVISION OF LANDFILL TIPPING - 20/21	<u>Amount</u> 731.81 30,180.99	<u>Discount</u>	<u>Retention</u>	<u>PPS</u>	
Report Name [Warrant 2.rpt]		SB	ROWN	Print Date	2/10/20	Page	Number

MUNICIPAL FUND

From Perio Cheque/EFT Number		iod 3	From Date 1/09/2020 To Date 30/09/2020					TTY of PERTH
208236	17/09/2020	•	ASSOCIATES PTY LTD					248.90
200200	\$APINVCE	Invoice Number 21079	Payment Details MP ROGERS - CLAISEBROOK COVE RIVERWALL -	<u>Amount</u> 248.90	<u>Discount</u>	<u>Retention</u>	<u>PPS</u>	
208237	17/09/2020	LGRCEU						1,271.02
	\$HRPAYJNL \$HRPAYJNL	<u>Invoice Number</u> F 11/09/2020 EF 11/09/2020	<u>Payment Details</u> LGRCEU LGRCEU	<u>Amount</u> 184.50 1,086.52	<u>Discount</u>	<u>Retention</u>	<u>PPS</u>	
208238	17/09/2020	NVMS PTY LTD)					1,265.00
	\$APINVCE	<u>Invoice Number</u> 1000-2626-2020	<u>Payment Details</u> NVMS LOCAL GOVERNMENT ENV. NOISE TRAININ	<u>Amount</u> 1,265.00	<u>Discount</u>	<u>Retention</u>	<u>PPS</u>	
208239	17/09/2020	PARALLAX PRO	DDUCTIONS PTY LTD					1,744.60
	\$APINVCE \$APINVCE \$APINVCE	<u>Invoice Number</u> INV-0552 INV-0553 INV-0551	<u>Payment Details</u> DE-INSTALLATION OF SATELLIGHT EXHIBITION ARTWORK MOVEMENTS AND CLEAN UP OF FABRICATION OF CRATE LID FOR BRENDAN VAN	<u>Amount</u> 820.60 500.50 423.50	<u>Discount</u>	<u>Retention</u>	<u>PPS</u>	
208240	17/09/2020	RSEA PTY LTD						320.61
	\$APINVCE \$APINVCE	<u>Invoice Number</u> 10675618 10673517	<u>Payment Details</u> SAFETY BOOTS NIGHTSHIFT - STUART LEE SAFETY WORK BOOTS FOR E BANAZIS.	<u>Amount</u> 162.25 158.36	<u>Discount</u>	<u>Retention</u>	<u>PPS</u>	
208241	17/09/2020	ST JOHN AMBU	JLANCE AUSTRALIA					120.00
	\$APINVCE	<u>Invoice Number</u> FAINV00497107	<u>Payment Details</u> FIRST AID TRAINING - CARL BOWMAN - FLOOR	<u>Amount</u> 120.00	<u>Discount</u>	<u>Retention</u>	<u>PPS</u>	
208242	17/09/2020	FUJI XEROX BU	JSINESSFORCE PTY LTD					1,637.27
	\$APINVCE \$APINVCE	<u>Invoice Number</u> 662089709 661089709	<u>Payment Details</u> INFRINGEMENT REMINDER AND FINAL DEMAND INFRINGEMENT REMINDER AND FINAL DEMAND	<u>Amount</u> 1,128.20 509.07	<u>Discount</u>	<u>Retention</u>	<u>PPS</u>	
208243	17/09/2020	SCHINDLER LI	FTS PTY LTD					33,217.25
	\$APINVCE	<u>Invoice Number</u> 4686618027	Payment Details FORREST PLACE - REPLACE ESCALATOR STEPS	<u>Amount</u> 33,217.25	<u>Discount</u>	<u>Retention</u>	<u>PPS</u>	

89

VIII

MUNICIPAL FUND

From Perio Cheque/EFT	1		From Date 1/09/2020 To Date 30/09/2020				CI	TY of Perth
Number	Payment Date	Payee						Payment Amount
208244	17/09/2020	STS HEALTH						634.07
	\$APINVCE	<u>Invoice Number</u> 20022238	Payment Details AUTOCLAVE SERVICE.	<u>Amount</u> 634.07	<u>Discount</u>	<u>Retention</u>	<u>PPS</u>	
208245	17/09/2020	SPANDEX AS	IA PACIFIC P/L					1,746.88
	\$APINVCE	<u>Invoice Number</u> 1221730243	Payment Details BIG STAR FOR CHRISTMAS DECORATIONS PURCH	<u>Amount</u> 1,746.88	<u>Discount</u>	<u>Retention</u>	<u>PPS</u>	
208246	17/09/2020	CSP GROUP P	TY LTD T/AS STIHL SHOP OSBORNE PARK					667.35
	\$APINVCE \$APINVCE \$APINVCE \$APINVCE \$APINVCE \$APINVCE \$APINVCE	<u>Invoice Number</u> 60915 60912 60883#5 60914 60925#7 60916 60913	Payment Details GENERAL SERVICING FOR PARKS BLOWER / TOO GENERAL SERVICING FOR PARKS BLOWER / TOO REPLACEMENT AIR FILTERS FOR PARKS MINOR GENERAL SERVICING FOR PARKS BLOWER / TOO REPLACEMENT CHOKE NEEDED FOR SPM GENERAL SERVICING FOR PARKS BLOWER / TOO GENERAL SERVICING FOR PARKS BLOWER / TOO	<u>Amount</u> 169.10 68.00 65.85 116.90 45.00 144.50 58.00	<u>Discount</u>	<u>Retention</u>	<u>PPS</u>	
208247	17/09/2020	WATERLOGIC	C AUSTRALIA PTY LTD				62.70	
	\$APINVCE	<u>Invoice Number</u> 02109179	Payment Details WATER COOLER RENTAL FOR COMMUNITY	<u>Amount</u> 62.70	<u>Discount</u>	<u>Retention</u>	<u>PPS</u>	
208248	17/09/2020	TOWN OF VIC	CTORIA PARK					15,736.75
	\$APINVCE	<u>Invoice Number</u> 170920	Payment Details PARKING FEE COLLECTION 3/9/20-9/9/20	<u>Amount</u> 15,736.75	<u>Discount</u>	<u>Retention</u>	<u>PPS</u>	
208249	17/09/2020	TURF CARE W	VA PTY LTD					458.50
	\$APINVCE	<u>Invoice Number</u> INV-0999	Payment Details IRONMAN LIQUID FERTILISER APPLICATION. S	<u>Amount</u> 458.50	<u>Discount</u>	<u>Retention</u>	<u>PPS</u>	
208250	17/09/2020	ULTIMO CATI	ERING & EVENTS PTY LTD					680.95
	\$APINVCE \$APINVCE \$APINVCE \$APINVCE	<u>Invoice Number</u> 00409807 00409825 00409824 00409808	Payment Details COP CATERING SUPPLIES COP CATERING SUPPLIES COP CATERING SUPPLIES COP CATERING SUPPLIES	<u>Amount</u> 114.40 213.45 118.80 234.30	<u>Discount</u>	<u>Retention</u>	<u>PPS</u>	



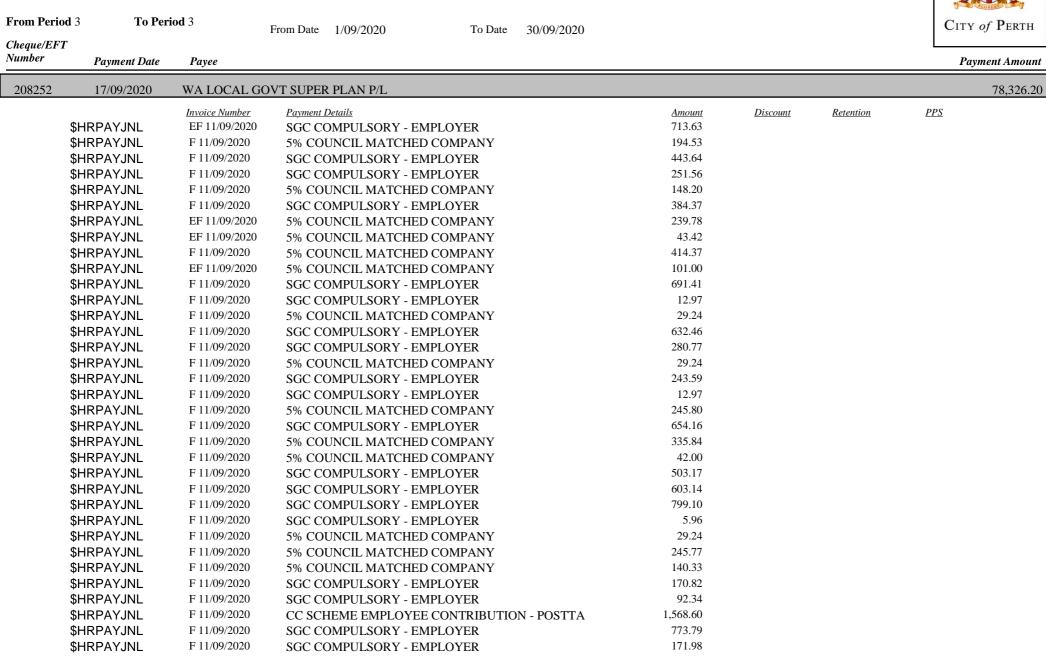
MUNICIPAL FUND

From Period 3 Cheque/EFT			From Date	1/09/2020	To Date	30/09/2020					TY of Perth	
Number	Payment Date	Payee									Payment Amount	_
208251	17/09/2020	UES (INT'L) PTY	' LTD T/A	S UES INTERNA	ΓIONAL						120.78	
\$/	APINVCE	<u>Invoice Number</u> INV60-00028268	<u>Payment I</u> WHEEI	<u>Details</u> L CHOCKS TO AE	DRESS OUR SM	IALL	<u>Amount</u> 120.78	<u>Discount</u>	<u>Retention</u>	<u>PPS</u>		

91

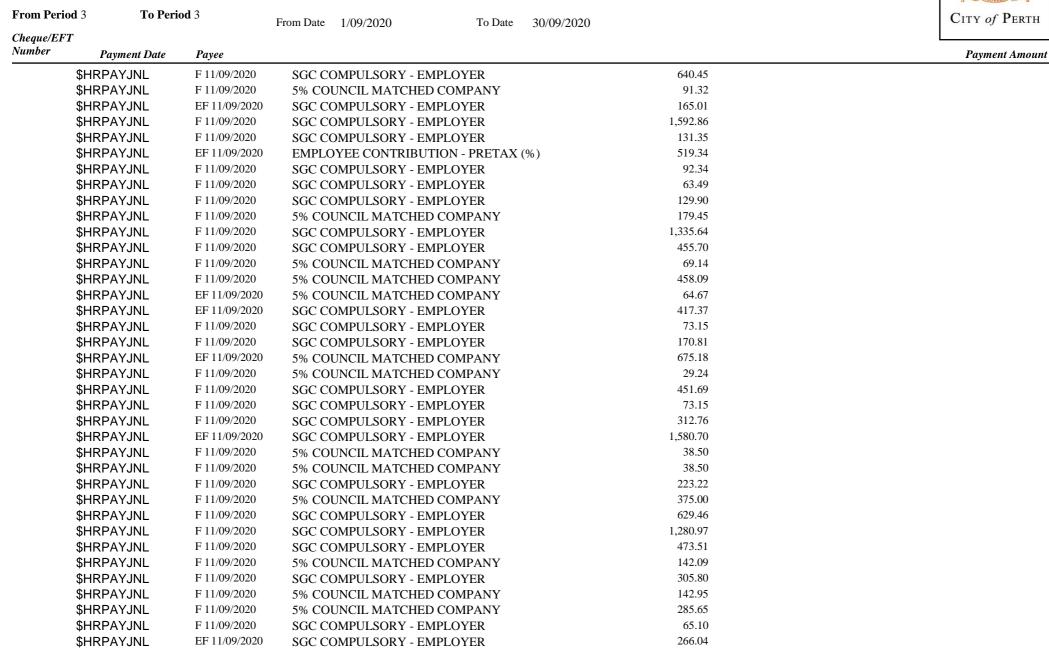
VII

MUNICIPAL FUND



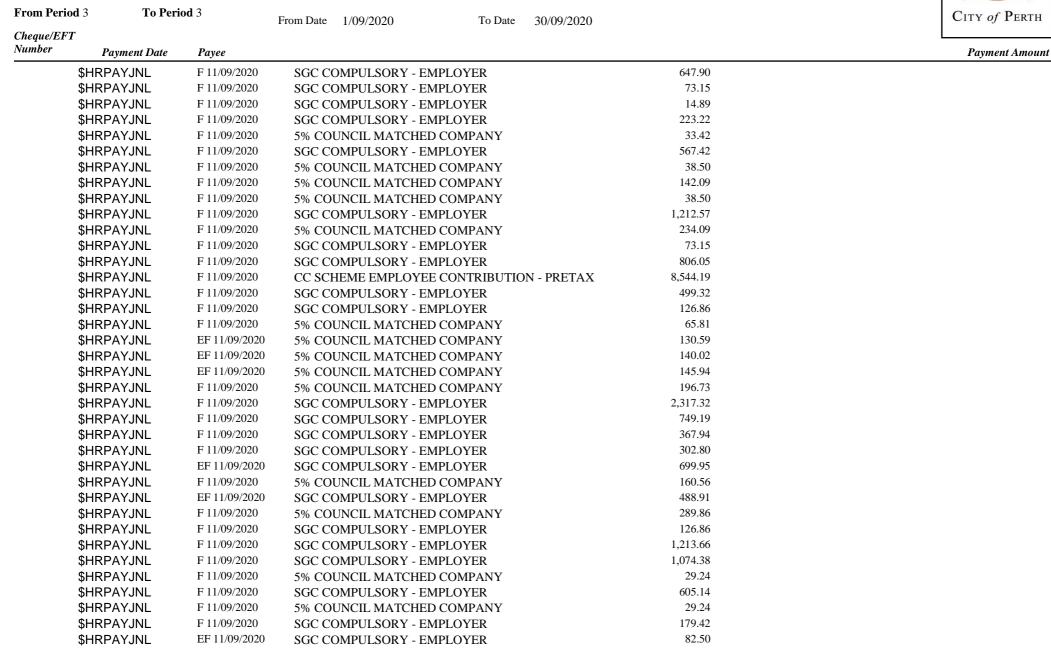


MUNICIPAL FUND



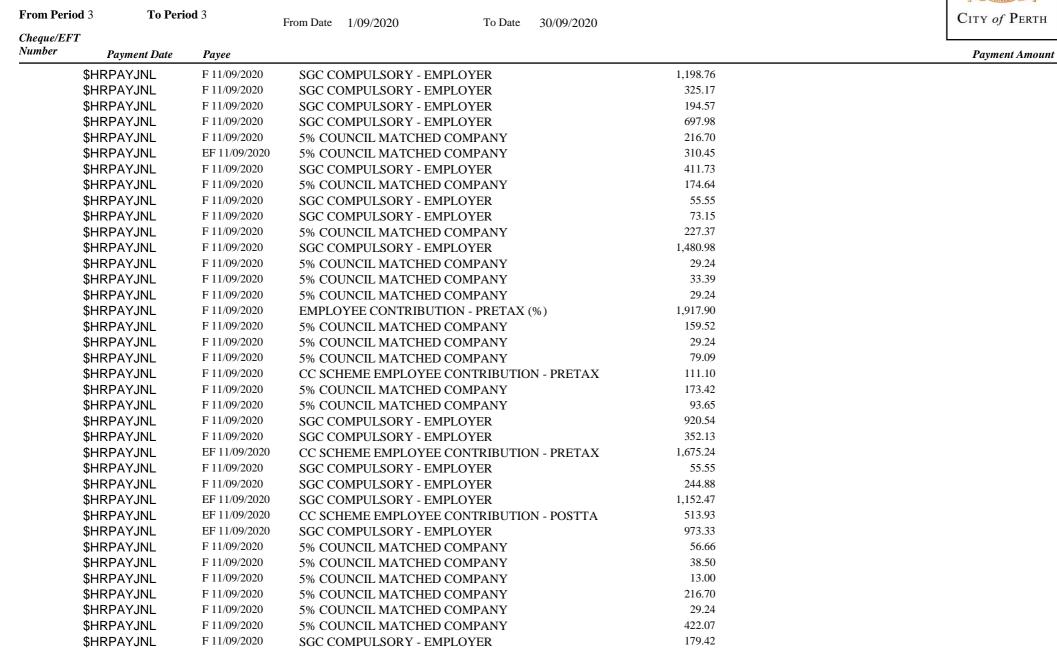


MUNICIPAL FUND



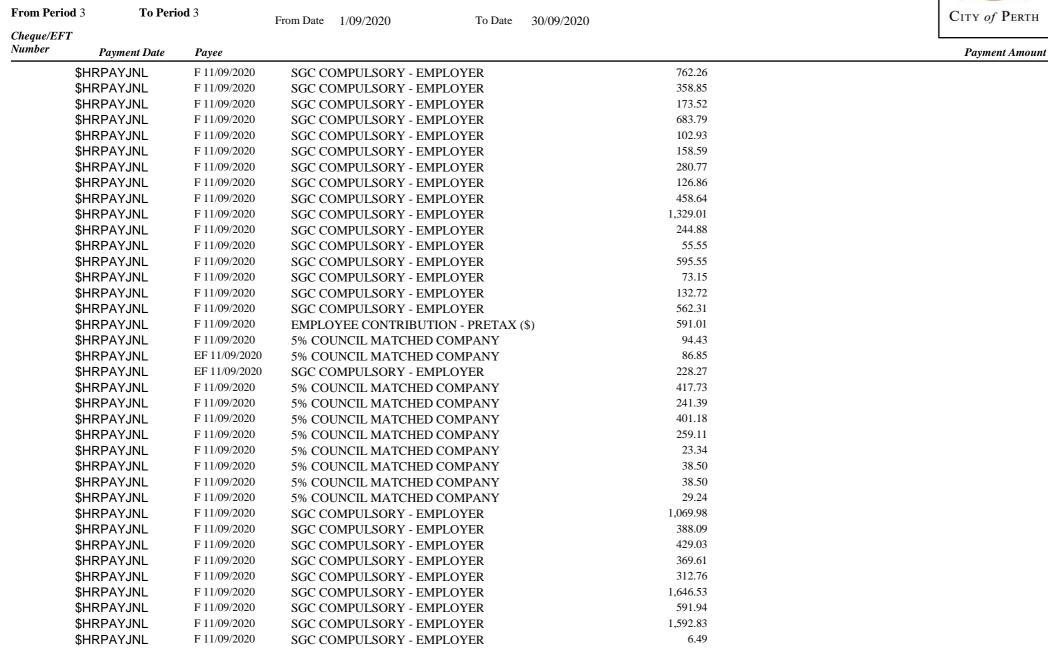


MUNICIPAL FUND





MUNICIPAL FUND





From Peric	od 3 To Per	iod 3	From Date 1/09/2020 To Date 30/09/2020				Сіт	Y of Perth
Cheque/EF2 Number	T Pavment Date	Payee					<i>P</i>	Payment Amoun
	\$HRPAYJNL \$HRPAYJNL	F 11/09/2020 F 11/09/2020	SGC COMPULSORY - EMPLOYER SGC COMPULSORY - EMPLOYER	249.59 293.76				<u></u>
208253	17/09/2020	WARP PTY LT	D					11,766.4
	\$APINVCE \$APINVCE	<u>Invoice Number</u> 8306452 8306992	<u>Payment Details</u> INVOICE 8306452 FOR SERVICES PROVIDED 25 PROVIDE TRAFFIC MANAGEMENT	<u>Amount</u> 9,136.68 2,629.74	<u>Discount</u>	<u>Retention</u>	<u>PPS</u>	
208254	17/09/2020	WEST AUSTRA	ALIAN LOCAL GOVERNMENT ASSOC					7,000.0
	\$APINVCE	<u>Invoice Number</u> I3083791	Payment Details COUNCIL MEMBER ESSENTIALS ELEARNING	<u>Amount</u> 7,000.00	<u>Discount</u>	<u>Retention</u>	<u>PPS</u>	
208255	17/09/2020	STEFNA FAMI	LY TRUST T/AS WEST TIP WASTE					5,919.3
	\$APINVCE \$APINVCE	<u>Invoice Number</u> 00051177 00051176	<u>Payment Details</u> STREET SWEEPING COLLECTION & WASTE TIPPI BULK INERT WASTE AUGUST	<u>Amount</u> 5,051.46 867.85	<u>Discount</u>	<u>Retention</u>	<u>PPS</u>	
208256	17/09/2020	JOSHUA WEBI	3					59.9
	\$APINVCE	<u>Invoice Number</u> 090720	Payment Details HEALTHY LIFESTYLE PAYMENT	<u>Amount</u> 59.95	<u>Discount</u>	<u>Retention</u>	<u>PPS</u>	
208257	17/09/2020	NEIL C FERNA	NDES					793.0
	\$APINVCE	<u>Invoice Number</u> 25082020	Payment Details RFD PARKING DAYS & FEES	<u>Amount</u> 793.04	<u>Discount</u>	<u>Retention</u>	<u>PPS</u>	
208258	17/09/2020	DRAINFLOW S	SERVICES PTY LTD					315.00
	\$APINVCE	<u>Invoice Number</u> 090920	<u>Payment Details</u> PARTIAL REFUND OF 10 BAYS 1 NIGHT	<u>Amount</u> 315.00	<u>Discount</u>	<u>Retention</u>	<u>PPS</u>	
208259	17/09/2020	AUSTRALIAN	CHINESE TIMES					500.00
	\$CANCHQ	<u>Invoice Number</u> 208259	<u>Payment Details</u> ANZ	<u>Amount</u> 500.00	<u>Discount</u>	<u>Retention</u>	<u>PPS</u>	
208260	17/09/2020	BAILAR PROD	UCTIONS PTY LTD					230.10
	\$APINVCE	<u>Invoice Number</u> 110920	Payment Details PERMIT REFUND - 3/74 WELLINGTON ST	<u>Amount</u> 230.10	<u>Discount</u>	<u>Retention</u>	<u>PPS</u>	



MUNICIPAL FUND

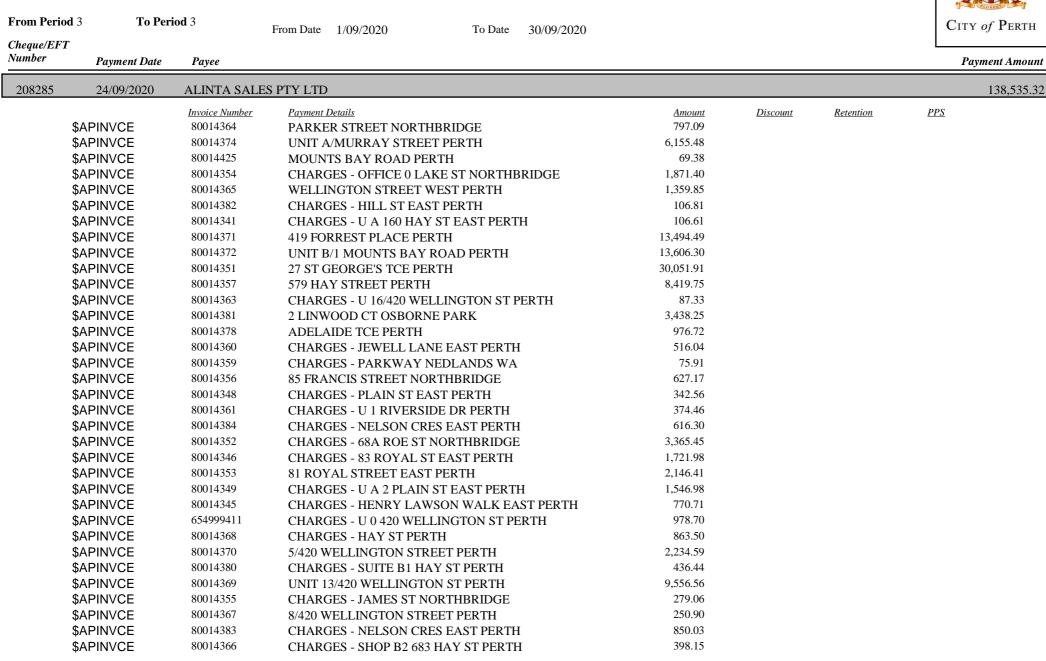
From Period Cheque/EFT	3 To Peri	iod 3	From Date 1/09/2020 To Date 30/09/2020				0-	y of Perth	
Number	Payment Date	Payee					P	ayment Amount	
208261	17/09/2020	DJ PARKER & E	EC BECKMAN					500.00	
	\$APINVCE	<u>Invoice Number</u> 010920	<u>Payment Details</u> BOND REFUND - PERTH TOWN HALL	<u>Amount</u> 500.00	<u>Discount</u>	<u>Retention</u>	<u>PPS</u>		
208262	17/09/2020	EXPRESS INTE	RIORS					957.07	
	\$APINVCE	<u>Invoice Number</u> 20205213	<u>Payment Details</u> APPLICATION FEE REFUND - 202 PIER ST	<u>Amount</u> 957.07	<u>Discount</u>	<u>Retention</u>	<u>PPS</u>		
208263	17/09/2020	DEPT OF JOBS	TOURISM SCIENCE INNOVATION					1,000.00	
	\$APINVCE	<u>Invoice Number</u> 31478	Payment Details BOND REFUND - PERTH TOWN HALL 31478	<u>Amount</u> 1,000.00	<u>Discount</u>	<u>Retention</u>	<u>PPS</u>		
208264	17/09/2020	MIKAELA ROD	MIKAELA RODEN						
	\$APINVCE	<u>Invoice Number</u> 01123344	Payment Details PARKING CARD REFUND 01123344	<u>Amount</u> 4.76	<u>Discount</u>	<u>Retention</u>	<u>PPS</u>		
208265	17/09/2020	DEBORAH ST L	AURENZ					26.47	
	\$APINVCE	<u>Invoice Number</u> 01118943	Payment Details PARKING CARD REFUND 01118943/01123835	<u>Amount</u> 26.47	<u>Discount</u>	<u>Retention</u>	<u>PPS</u>		
208266	17/09/2020	SALT PROPERT	TY GROUP					1,246.70	
	\$APINVCE	<u>Invoice Number</u> A1146190	Payment Details OVERPAID RATES REFUND-39/375 HAY STREET	<u>Amount</u> 1,246.70	<u>Discount</u>	<u>Retention</u>	<u>PPS</u>		
208267	17/09/2020	REMAX SOUTH	IERN STARS					536.95	
	\$APINVCE	<u>Invoice Number</u> A1085521	Payment Details OVERPAID RATES REFUND-21/37 BROWN STREET	<u>Amount</u> 536.95	<u>Discount</u>	<u>Retention</u>	<u>PPS</u>		
208268	17/09/2020	MONIKA CHOP	PRA					1,290.00	
	\$APINVCE	<u>Invoice Number</u> 260620	Payment Details STUDY ASSISTANCE SEMESTER 1 2020-ETHICS	<u>Amount</u> 1,290.00	<u>Discount</u>	<u>Retention</u>	<u>PPS</u>		
208269	17/09/2020	SHIN WOEI LEF	E					15.00	
:	\$APINVCE	<u>Invoice Number</u> 1120046	Payment Details PARKING CARD 01120046 REFUND	<u>Amount</u> 15.00	<u>Discount</u>	<u>Retention</u>	<u>PPS</u>		

VIII

MUNICIPAL FUND

From Perio Cheque/EFT		iod 3	From Date 1/09/2020 To Date 30/09/2020					ITY of PERTH		
Number	Payment Date	Payee						Payment Amount		
208270	17/09/2020	SITE ENVIRON	MENTAL & REMEDIATION SERVICE					186.00		
	\$APINVCE	<u>Invoice Number</u> OB20201150	Payment Details OBSTRUCTION PERMIT REFUND OB-2020/1150	<u>Amount</u> 186.00	<u>Discount</u>	<u>Retention</u>	<u>PPS</u>			
208271	17/09/2020	KNIGHT FRAN	K AUSTRALIA PTY LTD					1,046.65		
	\$APINVCE	<u>Invoice Number</u> 110920	Payment Details REFUND OF TWICE PAID INVOICE	<u>Amount</u> 1,046.65	<u>Discount</u>	<u>Retention</u>	<u>PPS</u>			
208272	17/09/2020	CHRIS SELLING	IRIS SELLINGS							
	\$APINVCE	<u>Invoice Number</u> A1105550	<u>Payment Details</u> HERITAGE REBATE REFUND-22 PALMERSTON ST	<u>Amount</u> 125.35	<u>Discount</u>	<u>Retention</u>	<u>PPS</u>			
208273	17/09/2020	ANNE-MARIE F	ANNE-MARIE FERGUSON							
	\$APINVCE	<u>Invoice Number</u> OB20201142	Payment Details OBSTRUCTION PERMIT REFUND OB-2020/1142	<u>Amount</u> 186.00	<u>Discount</u>	<u>Retention</u>	<u>PPS</u>			
208274	17/09/2020	D2R PTY LTD						13,600.00		
	\$APINVCE	<u>Invoice Number</u> BPC2019886	<u>Payment Details</u> WORKBOND REFUND 6 TAREENA ST BPC2019/886	<u>Amount</u> 13,600.00	<u>Discount</u>	<u>Retention</u>	<u>PPS</u>			
208275	17/09/2020	STEPS CO PTY	LTD					99.00		
	\$APINVCE	<u>Invoice Number</u> EV2020181	Payment Details EVENT APPLICATION REFUND-GRIT FIT 2	<u>Amount</u> 99.00	<u>Discount</u>	<u>Retention</u>	<u>PPS</u>			
208276	24/09/2020	CTI5 PTY LTD						5,394.33		
	\$APINVCE	<u>Invoice Number</u> 01068963	<u>Payment Details</u> COIN COLLECTION FROM TICKET MACHINES 202	<u>Amount</u> 5,504.42	<u>Discount</u> 110.09	<u>Retention</u>	<u>PPS</u>			
					110.09					
208277	24/09/2020	ALL FLAGS SIC	GNS AND BANNERS					2,654.30		
	\$APINVCE	<u>Invoice Number</u> 63923	<u>Payment Details</u> SUPPLY 1 X AUSTRALIAN FLAG 4.5M X 9M	<u>Amount</u> 2,654.30	<u>Discount</u>	<u>Retention</u>	<u>PPS</u>			

From Period Cheque/EFT		iod 3	From Date 1/09/2020 To Date 30/09/2020					of Perth	
Number	Payment Date	Payee					Pa	yment Amount	
208278	24/09/2020	BIDFOOD WA P	TY LTD					1,582.32	
	\$APINVCE \$APINVCE \$APINVCE \$APINVCE	<u>Invoice Number</u> 150295539.PER 150284714.PER 150284713.PER 150307327.PER	Payment Details CATERING SUPPLIES FOR CITIPLACE COMMUNIT CATERING SUPPLIES FOR CITIPLACE COMMUNIT CATERING SUPPLIES FOR CITIPLACE COMMUNIT CATERING SUPPLIES FOR CITIPLACE COMMUNIT	<u>Amount</u> 340.03 779.69 24.91 437.69	<u>Discount</u>	<u>Retention</u>	<u>PPS</u>		
208279	24/09/2020	IRON MOUNTA	ON MOUNTAIN AUSTRALIA GROUP PTY LTD						
	\$APINVCE	<u>Invoice Number</u> AUS715354	<u>Payment Details</u> OFFSITE STORAGE FOR HISTORY CENTRE ITEMS	<u>Amount</u> 15.22	<u>Discount</u>	<u>Retention</u>	<u>PPS</u>		
208280	24/09/2020	ROBERT GRIFF	ROBERT GRIFFIN						
	\$APINVCE	<u>Invoice Number</u> 7	Payment Details TUESDAY MORINING SHOW 8 SEPTEMBER 2020	<u>Amount</u> 120.00	<u>Discount</u>	<u>Retention</u>	<u>PPS</u>		
208281	24/09/2020	NESPRESSO						942.50	
	\$APINVCE	<u>Invoice Number</u> 35145946	<u>Payment Details</u> DEPOT NESPRESSO COFFEE PODS	<u>Amount</u> 942.50	<u>Discount</u>	<u>Retention</u>	<u>PPS</u>		
208282	24/09/2020	ART FROM THE	E HEART PRODUCTIONS PTY LTD					120.00	
	\$APINVCE	<u>Invoice Number</u> 1	<u>Payment Details</u> TUESDAY MORNING SHOW - M MEADER 15 SEPTE	<u>Amount</u> 120.00	<u>Discount</u>	<u>Retention</u>	<u>PPS</u>		
208283	24/09/2020	DESIGN EDGE						231.00	
	\$APINVCE	<u>Invoice Number</u> 12252	Payment Details SUPPLY OF 20 X 450 X 150MM ALUMINIUM SIG	<u>Amount</u> 231.00	<u>Discount</u>	<u>Retention</u>	<u>PPS</u>		
208284	24/09/2020	CLEVERPATCH						635.30	
	\$APINVCE	<u>Invoice Number</u> 376435	<u>Payment Details</u> ASSORTED CRAFT MATERIALS FOR SCHOOL HOLI	<u>Amount</u> 635.30	<u>Discount</u>	<u>Retention</u>	<u>PPS</u>		



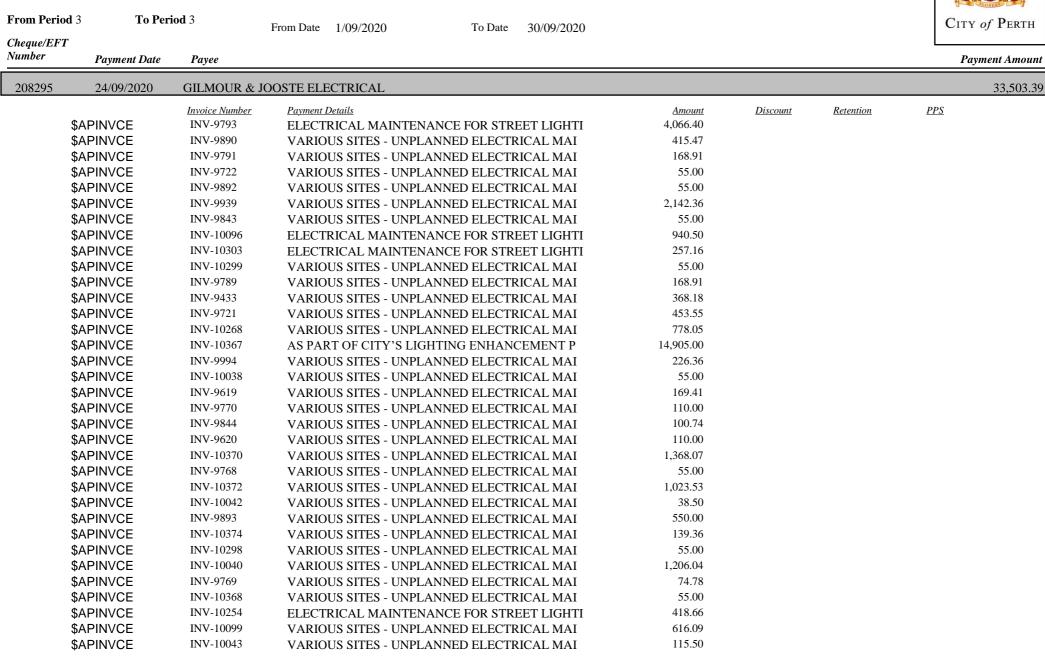


MUNICIPAL FUND

rom Perio	d 3 To Peri	iod 3	From Date 1/09/2020 To Date 30/09/2020				Сіт	Y of Perth
heque/EFT Jumber	Payment Date	Payee						ayment Amour
	\$APINVCE	80014376	VICTORIA AVE PERTH	1.377.33				
	\$APINVCE	80014344	CHARGES - BARRACK ST PERTH	923.04				
	\$APINVCE	80014377	CHARGES - U 3 129 JAMES ST PERTH	933.41				
	\$APINVCE	80014362	27 MAYFAIR STREET WEST PERTH	3,424.17				
	\$APINVCE	80014375	PIER STREET PERTH	8,515.05				
	\$APINVCE	80014343	HAY STREET PERTH	2,970.83				
	\$APINVCE	80014347	11 PLAIN ST EAST PERTH	1,237.41				
	\$APINVCE	80014342	BARRACK STREET PERTH	1,246.96				
	\$APINVCE 541999465		142 JAMES ST NORTHBRIDGE	34.05				
	\$APINVCE	382913950	CHARGES - 30 ROBERTS ST OSBORNE PARK	1,206.25				
	\$APINVCE	80014379	UNIT CS/ELDER STREET PERTH	8,173.55				
208286	24/09/2020	MAJESTIC PLU	UMBING					185.
		Invoice Number	Payment Details	Amount	Discount	Retention	PPS	
	\$APINVCE	237927	VARIOUS SITES - UNPLANNED PLUMBING MAINT	87.40				
	\$APINVCE	238163	VARIOUS SITES - UNPLANNED PLUMBING MAINT	98.40				
208287 24/09/2020		MENCHETTI C	CONSOLIDATED PTY LTD T/AS MG GROUP WA					103,064
		Invoice Number	Payment Details	<u>Amount</u>	<u>Discount</u>	<u>Retention</u>	<u>PPS</u>	
	\$APINVCE	00001908	HAY AND MURRAY STREET MALLS BOLLARD	103,064.83				
08288	24/09/2020	ENVIROPATH	PTY LTD T/ AS SPOT'S ALL SURFACE					43,365
		Invoice Number	Payment Details	Amount	Discount	<u>Retention</u>	<u>PPS</u>	
	\$APINVCE	2785	HIGH PRESSURE CLEANING TO SHARED PATHS	22,399.08				
	\$APINVCE	2824	HIGH PRESSURE CLEANING AUGUST 2020	4,526.67				
	\$APINVCE	2805	SHARED PATH HIGH PRESSURE CLEANING JUNE	11,660.33				
	\$APINVCE	2815	SHARED PATH HIGH PRESSURE CLEANING JUNE	4,779.72				
08289	24/09/2020	ATOM SUPPLY	Y					1,475
		Invoice Number	Payment Details	Amount	Discount	<u>Retention</u>	PPS	
	\$APINVCE	P2106735	STORES STOCK PPE	500.50				
	\$APINVCE	P2108068	STORES STOCK	590.44				
	+ -		STORES STOCK	385.00				
	\$APINVCE	P2107168						
208290	+ -		E FOR JKL TRUST T/AS 3 MONKEYS					71
08290	\$APINVCE		E FOR JKL TRUST T/AS 3 MONKEYS <u>Payment Details</u> C.HOUSE GOOSENECK MICROPHONE EXTENSION	<u>Amount</u> 71.64	<u>Discount</u>	<u>Retention</u>	<u>PPS</u>	71

VEIN

From Perio Cheque/EFT		iod 3	From Date 1/09/2020 To Date 30/09/2020					of Perth
Number	Payment Date	Payee					Pay	yment Amount
208291	24/09/2020	ACCESS BRIC	KPAVING CO					17,336.29
	\$APINVCE \$APINVCE \$APINVCE	<u>Invoice Number</u> 00110921 03092023 03092024	<u>Payment Details</u> RICHARDSON ST ROW INSTALL ASPHALT HUMP T VICTORIA GARDENS ROAD REPAIRS ASPHALT AN 246 ADELAIDE TCE RAISING OF PIT DUE TO	<u>Amount</u> 6,063.09 6,291.34 5,103.12	<u>Discount</u> 121.26	<u>Retention</u>	<u>PPS</u>	
					121.26			
208292	24/09/2020	SONIC HEALT	HPLUS PTY LTD					71.50
	\$APINVCE	<u>Invoice Number</u> 2145402	<u>Payment Details</u> B. COUSENS - PRE EMPLOYMENT TESTING	<u>Amount</u> 71.50	<u>Discount</u>	<u>Retention</u>	<u>PPS</u>	
208293	24/09/2020	EOS ELECTRIC	CAL					2,405.11
	\$APINVCE	<u>Invoice Number</u> 00013464	Payment Details BANNER INSTALLATION AND REMOVAL COSTS	<u>Amount</u> 2,405.11	<u>Discount</u>	<u>Retention</u>	<u>PPS</u>	
208294	24/09/2020	JAMES BENNE	ETT PTY LTD					297.61
	\$APINVCE \$APINVCE	<u>Invoice Number</u> 4729152 4729153	<u>Payment Details</u> ASSORTED E-BOOKS - PER AXS E-BOOKS PER AXIS FOR YPS	<u>Amount</u> 297.60 0.01	<u>Discount</u>	<u>Retention</u>	<u>PPS</u>	





Paymer	Payment Details by Invoice		MUNICIPAL FUND				Ŵ	
From Perio Cheque/EF		iod 3	From Date 1/09/2020 To Date 30/09/2020				Сіту	of Perth
Number	Payment Date	Payee					Pa	yment Amount
	\$APINVCE	INV-10037	VARIOUS SITES - UNPLANNED ELECTRICAL MAI	123.61				
	\$APINVCE	INV-9720	VARIOUS SITES - UNPLANNED ELECTRICAL MAI	490.27				
	\$APINVCE	INV-9940	VARIOUS SITES - UNPLANNED ELECTRICAL MAI	172.39				
	\$APINVCE \$APINVCE	INV-10375 INV-9724	VARIOUS SITES - UNPLANNED ELECTRICAL MAI FUEL SWITCH TRIPPING OUT AT THE OZONE FU	67.21 418.48				
	\$APINVCE	INV-9724 INV-9891	VARIOUS SITES - UNPLANNED ELECTRICAL MAI	110.00				
	\$APINVCE	INV-10094	VARIOUS SITES - UNPLANNED ELECTRICAL MAI	434.17				
	\$APINVCE	INV-10093	VARIOUS SITES - UNPLANNED ELECTRICAL MAI	315.73				
208296	24/09/2020	THE TRUSTEE	FOR KANDIAH FAMILY TRUST NO 2 T/AS					484.00
	\$APINVCE	<u>Invoice Number</u> INV209507	Payment Details COUNCIL HOUSE DRINKING WATER SUPPLY. D	<u>Amount</u> 484.00	<u>Discount</u>	<u>Retention</u>	<u>PPS</u>	
208297	24/09/2020	ALFRED BOCI	K T/AS AGB CONSULTING					6,105.00
	\$APINVCE	<u>Invoice Number</u> 312	<u>Payment Details</u> OMBUDSMAN SERVICES TO CITY OF PERTH - AL	<u>Amount</u> 6,105.00	<u>Discount</u>	<u>Retention</u>	<u>PPS</u>	
208298	24/09/2020	ALANA HALL						3,512.10
	\$APINVCE	<u>Invoice Number</u> 39A	Payment Details PODIATRIST	<u>Amount</u> 3,512.10	<u>Discount</u>	<u>Retention</u>	<u>PPS</u>	
208299	24/09/2020	BUSINESS FO	UNDATION INC					440.00
	\$APINVCE	<u>Invoice Number</u> 00407367	Payment Details BUSINESS FOUNDATIONS - BUSINESS ADVISOR	<u>Amount</u> 440.00	<u>Discount</u>	<u>Retention</u>	<u>PPS</u>	
208300	24/09/2020	KESTON AUST	IRALIA PTY LTD					738.65
	\$APINVCE	<u>Invoice Number</u> IN178601	Payment Details ONE TIME DVD SECURITY CASES	<u>Amount</u> 738.65	<u>Discount</u>	<u>Retention</u>	<u>PPS</u>	
208301	24/09/2020	ISUBSCRIBE F	TY LTD					1,932.05
	\$APINVCE	<u>Invoice Number</u> INV-39532	Payment Details MAGAZINE SUBSCRIPTION RENEWAL FOR 21 MAG	<u>Amount</u> 1,932.05	<u>Discount</u>	<u>Retention</u>	<u>PPS</u>	
208302	24/09/2020	MFP SYSTEMS	S PTY LTD					2,084.50
	\$APINVCE	<u>Invoice Number</u> 699	<u>Payment Details</u> 100 X TRACK NUTS FOR THE MULTIFUNCTION P	<u>Amount</u> 2,084.50	<u>Discount</u>	<u>Retention</u>	<u>PPS</u>	

From Period Cheque/EFT Number		iod 3 Payee	From Date 1/09/2020	To Date	30/09/2020					Y of Perth
208303	24/09/2020	IMAGE SOURC	E DIGITAL SOLUTIONS							104.55
	\$APINVCE	<u>Invoice Number</u> 453444	<u>Payment Details</u> RESERVED PARKING S	SIGNAGE		<u>Amount</u> 104.55	<u>Discount</u>	<u>Retention</u>	<u>PPS</u>	
208304	24/09/2020	JAPANESE TRU	APANESE TRUCK & BUS SPARES PTY LTD							979.80
	\$APINVCE	<u>Invoice Number</u> 379548	<u>Payment Details</u> SEPTEMBER FILTER O	RDER FOR LARG	E ROAD SW	<u>Amount</u> 979.80	<u>Discount</u>	<u>Retention</u>	<u>PPS</u>	
208305	24/09/2020	LIGHTSPEED C	GHTSPEED COMMUNICATIONS AUSTRALIA PTY LTD T/AS							48,842.20
	\$APINVCE \$APINVCE	<u>Invoice Number</u> 86942 86941	Payment Details Q24158, 24160, 21450, 24 Q24158, 24160, 21450, 24			<u>Amount</u> 31,181.75 17,660.45	<u>Discount</u>	<u>Retention</u>	<u>PPS</u>	
208306	24/09/2020	AUSTRALIAN A	AUSTRALIAN ACADEMY OF TAI CHI (WA)							
	\$APINVCE	<u>Invoice Number</u> 20210	<u>Payment Details</u> TAI CHI CLASSES			<u>Amount</u> 195.00	<u>Discount</u>	<u>Retention</u>	<u>PPS</u>	
208307	24/09/2020	CNW PTY LTD	T/AS CNW ELECTRICAL	WHOLESALE &						708.40
	\$APINVCE	<u>Invoice Number</u> 118368983	<u>Payment Details</u> DEPOT MAIN STORE S	TOCK		<u>Amount</u> 708.40	<u>Discount</u>	<u>Retention</u>	<u>PPS</u>	
208308	24/09/2020	MSS SECURITY	Y PTY LTD							37,918.88
	\$APINVCE	<u>Invoice Number</u> 70404337	<u>Payment Details</u> MSS SECURITY TILL 3	0TH SEPTEMBER	2020	<u>Amount</u> 37,918.88	<u>Discount</u>	<u>Retention</u>	<u>PPS</u>	
208309	24/09/2020	MCLEODS BAR	RRISTERS AND SOLICITOR	RS						2,000.00
	\$APINVCE	<u>Invoice Number</u> 115273	<u>Payment Details</u> MATTER: LIGHTPOLE	ACCESS LICENC	E	<u>Amount</u> 2,000.00	<u>Discount</u>	<u>Retention</u>	<u>PPS</u>	
208310	24/09/2020	ELECTRICITY	GENERATION AND RETAI	IL CORPORATION	1					1,235.58
:	\$APINVCE \$APINVCE \$APINVCE	<u>Invoice Number</u> 759040350 189517790 121309520	<u>Payment Details</u> CHARGES - LOT 822 PA CHARGES -LOT 300 AE CHARGES - LOT 0 CAN	DELAIDE TCE EA		<u>Amount</u> 81.17 1,043.52 110.89	<u>Discount</u>	<u>Retention</u>	<u>PPS</u>	



From Period Cheque/EFT	13 To Per	iod 3	From Date 1/09/2020 To Date 30/09/2020					Y of Perth
Number	Payment Date	Payee					Pa	ayment Amount
208311	24/09/2020	BLACKWOO	DS ATKINS					2,814.19
	\$APINVCE \$APINVCE \$APINVCE \$APINVCE \$APINVCE \$APINVCE \$APINVCE \$APINVCE	<u>Invoice Number</u> PE2828XM PE9164XM PE7952XM PE8722XL PE9110XM PE8723XL PE9165XM PE7585XL	Payment Details STORES STOCK STORES STOCK STORES STOCK CONTAINER DEPOSIT SCHEME STORES STOCK STORES STOCK 8 X CONTAINER DEPOSIT SCHEME COVID-19 P	<u>Amount</u> 119.81 348.48 101.64 32.14 303.93 8.38 495.00 801.57	<u>Discount</u>	<u>Retention</u>	<u>PPS</u>	
	\$APINVCE	PE3215XM	STORES STOCK	603.24				
208312	24/09/2020	LOCAL GOV	ERNMENT PROFESSIONALS AUSTRALIA WA					2,970.00
:	\$APINVCE	<u>Invoice Number</u> 18,767	<u>Payment Details</u> INDUCTION TO LOCAL GOVERNMENT WORKSHOP	<u>Amount</u> 2,970.00	<u>Discount</u>	<u>Retention</u>	<u>PPS</u>	
208313	24/09/2020	SOIL'N SAND	PTY LTD					1,368.75
	\$APINVCE	<u>Invoice Number</u> INV-8622	Payment Details DEPOT STOCK	<u>Amount</u> 1,368.75	<u>Discount</u>	<u>Retention</u>	<u>PPS</u>	
208314	24/09/2020	HERBERT SM	11TH FREEHILLS					12,620.69
	\$APINVCE \$APINVCE	<u>Invoice Number</u> 51018877 51018931	<u>Payment Details</u> DRAFTING THREE LEASES - FRANK POETA/JENN SUITE OF STANDARD LEASING DOCS	<u>Amount</u> 5,240.14 7,380.55	<u>Discount</u>	<u>Retention</u>	<u>PPS</u>	
208315	24/09/2020	AUSTRALIAN	N HVAC SERVICES					173.25
	\$APINVCE	<u>Invoice Number</u> 57779	<u>Payment Details</u> HVAC REACTIVE MAINTENANCE/ QUOTED WORKS	<u>Amount</u> 173.25	<u>Discount</u>	<u>Retention</u>	<u>PPS</u>	
208316	24/09/2020	32 DEGREES	SOUTH GROUP PTY LTD					55,000.00
:	\$APINVCE	<u>Invoice Number</u> INV-0304	<u>Payment Details</u> WEST TECH FEST 2020 - EVENT SPONSORSHIP	<u>Amount</u> 55,000.00	<u>Discount</u>	<u>Retention</u>	<u>PPS</u>	
208317	24/09/2020	MOW MASTE	ER TURF EQUIPMENT					1,669.05
	\$APINVCE \$APINVCE	<u>Invoice Number</u> 00059887 00059914	<u>Payment Details</u> SUPPLY OF 6X G3-301 - TLR BUSHAMMER 48 GENERAL SERVICE FOR PARK DOUBLE CLUTCH C	<u>Amount</u> 1,426.05 243.00	<u>Discount</u>	<u>Retention</u>	<u>PPS</u>	
Report Name [V	Warrant 2.rpt1		SRI	ROWN	Print Date	2/10/20	Page	Number 102



From Perio Cheque/EFT Number		Period 3 From Date 1/09/2020 To Date 30/09/2020 te Payee			TY of Perth			
209219	~	- -						
208318	24/09/2020	MULTI FIX WA	Payment Details	<u>Amount</u>	<u>Discount</u>	<u>Retention</u>	<u>PPS</u>	66.33
208319	\$APINVCE	S773660	RIVETS FOR LARGE COMMERCIAL TRUCK REPAIR	66.33				11 412 50
208519	24/09/2020	C BAILEY & M	Payment Details	<u>Amount</u>	<u>Discount</u>	<u>Retention</u>	<u>PPS</u>	11,412.50
	\$APINVCE	PTWA110	HSM PICNIC TABLE PURCHASE C-19 RESPONSE	11,412.50				
208320	24/09/2020	ALLPEST WA						981.88
	\$APINVCE \$APINVCE \$APINVCE \$APINVCE	<u>Invoice Number</u> 6262668 6262676 6263305 6263315	<u>Payment Details</u> VARIOUS SITES - PEST CONTROL - 2020/21 F VARIOUS SITES - PEST CONTROL - 2020/21 F VARIOUS SITES - PEST CONTROL - 2020/21 F VARIOUS SITES - PEST CONTROL - 2020/21 F	<u>Amount</u> 458.82 388.00 67.53 67.53	<u>Discount</u>	<u>Retention</u>	<u>PPS</u>	
208321	24/09/2020	THE TRUSTEE	THE TRUSTEE FOR THE PROPERTY AUSTRALIA					
	\$APINVCE	<u>Invoice Number</u> 7164	<u>Payment Details</u> 565 HAY STREET (LIBRARY) - 2020/2021	<u>Amount</u> 85,364.14	<u>Discount</u>	<u>Retention</u>	<u>PPS</u>	
208322	24/09/2020	DEEP GREEN C	CORPORATION PTY LTD					4,004.00
	\$APINVCE	<u>Invoice Number</u> 23418	<u>Payment Details</u> GREENWALL PLANT	<u>Amount</u> 4,004.00	<u>Discount</u>	<u>Retention</u>	<u>PPS</u>	
208323	24/09/2020	SURVEYTECH	TRAFFIC SURVEYS PTY LTD					1,650.00
	\$APINVCE	<u>Invoice Number</u> 200813A	<u>Payment Details</u> TRAFFIC SURVEYS CONDUCTED AT WINTHROP AV	<u>Amount</u> 1,650.00	<u>Discount</u>	<u>Retention</u>	<u>PPS</u>	
208324	24/09/2020	BROWNES FOO	DDS OPERATIONS PTY LTD					107.48
	\$APINVCE	<u>Invoice Number</u> 15571395	<u>Payment Details</u> DEPOT WEEKLY MILK DELIVERY 1 JULY 2020 -	<u>Amount</u> 107.48	<u>Discount</u>	<u>Retention</u>	<u>PPS</u>	
208325	24/09/2020	ICONIC PROPE	RTY SERVICES					1,842.94
	\$APINVCE \$APINVCE \$APINVCE	<u>Invoice Number</u> PSI011242 PSI011243 PSI011173	<u>Payment Details</u> VARIOUS BUILDINGS - AD HOC CLEANING SERV VARIOUS BUILDINGS - AD HOC CLEANING SERV CLEANING RELIEF CITIPLACE COMMUNITY CENT	<u>Amount</u> 396.00 1,188.00 258.94	<u>Discount</u>	<u>Retention</u>	<u>PPS</u>	



MUNICIPAL FUND

From Period Cheque/EFT		iod 3	From Date 1/09/2020 To Date 30/09/2020				С	ITY of PERTH
Number	Payment Date	Payee						Payment Amount
208326	24/09/2020	A E HOSKINS	& SONS					8,341.17
	\$APINVCE \$APINVCE \$APINVCE	<u>Invoice Number</u> 437526 440402 440112	<u>Payment Details</u> T/HALL PLANNED MAINTENANCE WORKS RE: PLA VARIOUS SITES - UNPLANNED MAINTENANCE - VARIOUS SITES - UNPLANNED MAINTENANCE -	<u>Amount</u> 5,225.00 2,462.08 654.09	<u>Discount</u>	<u>Retention</u>	<u>PPS</u>	
208327	24/09/2020	CHAIN APPLIC	CATIONS PTY LTD T/AS THE RIGGING SHED					131.34
	\$APINVCE	<u>Invoice Number</u> 95166	Payment Details REPLACEMENT RESCUE SWITCH FOR URBIN COMP	<u>Amount</u> 131.34	<u>Discount</u>	<u>Retention</u>	<u>PPS</u>	
208328	24/09/2020	OSHGROUP P	TY LTD					2,921.25
	\$APINVCE	<u>Invoice Number</u> 00154900	<u>Payment Details</u> FITNESS FOR WORK REPORT PER INVOICE 0015	<u>Amount</u> 2,921.25	<u>Discount</u>	<u>Retention</u>	<u>PPS</u>	
208329	24/09/2020	THE TRUSTEE	E FOR D & H TRUST & J & T F/T T/AS TEKDIS					846.45
	\$APINVCE	<u>Invoice Number</u> SI013554	Payment Details MONITOR/DISPLAY 12.1"	<u>Amount</u> 846.45	<u>Discount</u>	<u>Retention</u>	<u>PPS</u>	
208330	24/09/2020	CHRISTOPHE	R RUBEN MAHER T/AS CHRIS MAHER					9,147.60
	\$APINVCE	<u>Invoice Number</u> 692	<u>Payment Details</u> HERITAGE BONUS PLOT RATIO ANALYSIS & EVA	<u>Amount</u> 9,147.60	<u>Discount</u>	<u>Retention</u>	<u>PPS</u>	
208331	24/09/2020	MARK REISIN	GER T/AS MFR AUTOELECTRICS					2,613.28
	\$APINVCE \$APINVCE \$APINVCE \$APINVCE \$APINVCE \$APINVCE \$APINVCE \$APINVCE	<u>Invoice Number</u> 1842 1850 1845 1843 1849 1846 1847 1848	Payment Details CALL OUT TO RECTIFY FAULTS IN RUBBISH TR CALL OUT TO RECTIFY FAULTS IN RUBBISH TR	<u>Amount</u> 117.10 250.69 445.10 1,075.58 201.19 212.19 150.90 160.53	<u>Discount</u>	<u>Retention</u>	<u>PPS</u>	
208332	24/09/2020	WESTERN ME	WESTERN METROPOLITAN REGIONAL COUNCIL					28.38
	\$APINVCE	<u>Invoice Number</u> M-2008504	<u>Payment Details</u> GREEN WASTE TIPPING FEES 20/21	<u>Amount</u> 28.38	<u>Discount</u>	<u>Retention</u>	<u>PPS</u>	

Me =

From Period Cheque/EFT		iod 3	From Date 1/09/2020	To Date	30/09/2020				1000	ITY of PERTH
Number	Payment Date	Payee								Payment Amount
208333	24/09/2020	SCOTSWOOD F	PTY LTD T/AS E-QUAL(EN	NHANCING QUAL	JTY)					1,958.00
	\$APINVCE	<u>Invoice Number</u> INV-008006	<u>Payment Details</u> THE CITY HAS ENGA(GED A CONSULTA	ANT TO CON	<u>Amount</u> 1,958.00	<u>Discount</u>	<u>Retention</u>	<u>PPS</u>	
208334	24/09/2020	CV CHECK LTI)							44.90
	\$APINVCE	<u>Invoice Number</u> 2009100388193	<u>Payment Details</u> POLICE CHECK FOR R	RECRUITMENT		<u>Amount</u> 44.90	<u>Discount</u>	<u>Retention</u>	<u>PPS</u>	
208335	24/09/2020	GAYE MARIE N	GAYE MARIE MCMATH							104.55
	\$APINVCE	<u>Invoice Number</u> 170920	<u>Payment Details</u> PARKING/TAXI FARE	REIMBURSEMEN	T	<u>Amount</u> 104.55	<u>Discount</u>	<u>Retention</u>	<u>PPS</u>	
208336	24/09/2020	ROWSON'S PLU	ROWSON'S PLUMBING SERVICES PTY LTD							225.94
	\$APINVCE	<u>Invoice Number</u> 817839	<u>Payment Details</u> REPAIR OF DRINK FO	UNTAIN TAP ON	CLIFF ST	<u>Amount</u> 225.94	<u>Discount</u>	<u>Retention</u>	<u>PPS</u>	
208337	24/09/2020	ALLMAKES PT	Y LTD T/AS BRANDWOR	X AUSTRALIA						826.43
	\$APINVCE \$APINVCE \$APINVCE \$APINVCE	<u>Invoice Number</u> 724553 724552 724554 724551	Payment Details UNIFORM TECHNICAI UNIFORM TECHNICAI UNIFORM TECHNICAI UNIFORM TECHNICAI	L SERVICES L SERVICES		<u>Amount</u> 199.01 147.81 440.52 39.09	<u>Discount</u>	<u>Retention</u>	<u>PPS</u>	
208338	24/09/2020	REBECCA LOU	ISE KRAWCZUK							325.00
	\$APINVCE	<u>Invoice Number</u> 190	<u>Payment Details</u> FITNESS CLASSES FO	R CITIPLACE COM	MMUNITY	<u>Amount</u> 325.00	<u>Discount</u>	<u>Retention</u>	<u>PPS</u>	
208339	24/09/2020	CLARE THERE	SA RYAN							200.00
	\$APINVCE	<u>Invoice Number</u> 28	<u>Payment Details</u> RETAIL CONTENT PIL	LAR - MONTHLY	BLOG SER	<u>Amount</u> 200.00	<u>Discount</u>	<u>Retention</u>	<u>PPS</u>	

Payment Details by Invoice		nvoice	MUNICIPAL FUND							
From Period 3 To Perio Cheque/EFT		iod 3	From Date 1/09/2020 To Date 30/09/2020				Сіту	of Perth		
Number	Payment Date	Payee					Pay	ment Amount		
208340	24/09/2020	WINC AUSTR	ALIA PTY PTD					1,326.80		
\$/ \$/ \$/ \$/ \$/ \$/ \$/ \$/	APINVCE APINVCE APINVCE APINVCE APINVCE APINVCE APINVCE APINVCE	<u>Invoice Number</u> 9033720972 9033735884 9033735949 9028939613 9033711383 9033707529 9033747211 9033760285 9028824101	Payment Details STATIONERY SUPPLIES, NON GST FOOD SUPPLI 20/21 STATIONERY AND OFFICE SUPPLIES - G STATIONARY FOR HR STORES STOCK PPE GEAR CLINICAL WASTE BAGS COVID-19 DEPOT CATERING, CLEANING & STATIONERY SU COMMUNITY DEVELOPMENT ALLIANCE KITCHEN, CATERING, STATIONERY & CLEANING STORES STOCK PPE GEAR	<u>Amount</u> 67.65 167.96 59.87 168.96 75.72 141.09 91.43 9.12 84.48	<u>Discount</u>	<u>Retention</u>	<u>PPS</u>			
	APINVCE	9033761632	KITCHEN, CATERING, STATIONERY & CLEANING	460.52						
208341	24/09/2020	MRS THERESA WALLEY								
\$/	APINVCE	<u>Invoice Number</u> 240820	Payment Details ABORIGINAL ELDERS ADVISORY MEETING 21/9	<u>Amount</u> 250.00	<u>Discount</u>	<u>Retention</u>	<u>PPS</u>			
208342	24/09/2020	PERTH CITY	FARM INC					357.5		
\$/	APINVCE	<u>Invoice Number</u> INV-2762	<u>Payment Details</u> PRESENTATION FEE FOR PERTH CITY FARM TO	<u>Amount</u> 357.50	<u>Discount</u>	<u>Retention</u>	<u>PPS</u>			
208343	24/09/2020	BARONESS H	OLDINGS PTY LTD T/AS TREE PLANTING AND					27,761.5		
\$/	APINVCE	<u>Invoice Number</u> INV-0807	<u>Payment Details</u> STREET TREE WATERING	<u>Amount</u> 27,761.58	<u>Discount</u>	<u>Retention</u>	<u>PPS</u>			
208344	24/09/2020	HOBAN RECH	RUITMENT					9,220.6		
	APINVCE APINVCE	<u>Invoice Number</u> H47588 H47589	<u>Payment Details</u> HOBAN - LABOUR HIRE 20/21 DEPOT WORKSHOP TA LABOUR HIRE FOR TA JES	<u>Amount</u> 7,135.34 2,085.31	<u>Discount</u>	<u>Retention</u>	<u>PPS</u>			
208345	24/09/2020	MARGARET	CULBONG					250.0		
\$/	APINVCE	<u>Invoice Number</u> 240820	Payment Details ABORIGINAL ELDERS ADVISORY MEETING 21/9	<u>Amount</u> 250.00	<u>Discount</u>	<u>Retention</u>	<u>PPS</u>			
208346	24/09/2020	ALBERT MCN	JAMARA					250.0		
\$4	APINVCE	<u>Invoice Number</u> 240820	Payment Details ABORIGINAL ELDERS ADVISORY MEETING 21/9	<u>Amount</u> 250.00	<u>Discount</u>	<u>Retention</u>	<u>PPS</u>			
Report Name [Wai	rrant 2.rpt]		SBRO	OWN	Print Date	2/10/20	Page N	umber		

From Period Cheque/EFT		iod 3	From Date 1/09/2020 To Date 30/09/2020				Сіт	Y of Perth
Number	Payment Date	Payee					P	ayment Amount
208347	24/09/2020	IRENE MCNAM	/ARA					250.00
	\$APINVCE	<u>Invoice Number</u> 240820	<u>Payment Details</u> ABORIGINAL ELDERS ADVISORY MEETING 21/9	<u>Amount</u> 250.00	<u>Discount</u>	<u>Retention</u>	<u>PPS</u>	
208348	24/09/2020	SUEZ RECYCL	ING & RECOVERY PTY LTD					4,928.00
	\$APINVCE	<u>Invoice Number</u> 165237	Payment Details SIDELIFT OPERATIONS OF CRAWLEY/NEDLANDS	<u>Amount</u> 4,928.00	<u>Discount</u>	<u>Retention</u>	<u>PPS</u>	
208349	24/09/2020	ENVIRO INFRA	ASTRUCTURE PTY LTD					7,792.65
	\$APINVCE \$APINVCE \$APINVCE \$APINVCE	<u>Invoice Number</u> 5855 5875 5854 5853	<u>Payment Details</u> WELD REPAIRS TO RUBBISH TRUCK HOPPERS AN VARIOUS SITES - UNPLANNED MAINTENANCE - WELD REPAIRS TO RUBBISH TRUCK HOPPERS AN WELD REPAIRS TO RUBBISH TRUCK HOPPERS AN	<u>Amount</u> 1,216.55 3,700.93 1,716.63 1,158.54	<u>Discount</u>	<u>Retention</u>	<u>PPS</u>	
208350	24/09/2020	MURIEL BOW	E					250.00
	\$APINVCE	<u>Invoice Number</u> 240820	<u>Payment Details</u> ABORIGINAL ELDERS ADVISORY MEETING 21/9	<u>Amount</u> 250.00	<u>Discount</u>	<u>Retention</u>	<u>PPS</u>	
208351	24/09/2020	AIMSUN PTY I	LIMITED					3,960.00
	\$APINVCE	<u>Invoice Number</u> 562W020192	Payment Details AIMSUN - SOFTWARE UPDATE SUBSCRIPTION	<u>Amount</u> 3,960.00	<u>Discount</u>	<u>Retention</u>	<u>PPS</u>	
208352	24/09/2020	BATTERIES PL	LUS					20,055.20
	\$APINVCE \$APINVCE \$APINVCE	<u>Invoice Number</u> 640782 641511 638892	<u>Payment Details</u> PURCHASE OF RITAR AND PANASONIC BATTERIE NEW BATTERIES FOR LARGE ISUZU RUBBISH TR 2 X NEW BATTERIES FOR HINO LIGHT CONSTRU	<u>Amount</u> 19,096.00 596.20 363.00	<u>Discount</u>	<u>Retention</u>	<u>PPS</u>	
208353	24/09/2020	LENARA NOM	INEES PTY LTD T/AS PERTH NEWS DELIVERY					93.10
	\$APINVCE	<u>Invoice Number</u> 29972	<u>Payment Details</u> NEWSPAPERS - LEVEL 4, COUNCIL HOUSE	<u>Amount</u> 93.10	<u>Discount</u>	<u>Retention</u>	<u>PPS</u>	
208354	24/09/2020	NJH CONSULT	ING PTY LTD T/AS DIVERGENT					10,919.66
	\$APINVCE \$APINVCE	<u>Invoice Number</u> INV-1019 INV-1020	<u>Payment Details</u> AIR POLLUTION SENSOR REPLACEMENT PARTS F WATER POLLUTION SENSOR REPLACEMENT	<u>Amount</u> 5,364.02 5,555.64	<u>Discount</u>	<u>Retention</u>	<u>PPS</u>	
Report Name [V	Warrant 2 rnt1		2	BROWN	Print Date	2/10/20	Раяе	Number 112



From Perio Cheque/EFT		iod 3	From Date 1/09/2020 To Date 30/09/2020					TY of Perth
Number	Payment Date	Payee					i	Payment Amount
208355	24/09/2020	DRY CLEANIN	G EXPRESS PTY LTD T/AS DRYCLEAN &					7.70
	\$APINVCE	<u>Invoice Number</u> 1920	Payment Details RANGER AND SURVEILLANCE DRY CLEANING 20-	<u>Amount</u> 7.70	<u>Discount</u>	<u>Retention</u>	<u>PPS</u>	
208356	24/09/2020	LOUISE RICHA	RDSON T/AS LOUISE RICHARDSON AND					7,136.25
	\$APINVCE	<u>Invoice Number</u> INV-0146	<u>Payment Details</u> RIVERFRONT FRAMEWORK STAKEHOLDER	<u>Amount</u> 7,136.25	<u>Discount</u>	<u>Retention</u>	<u>PPS</u>	
208357	24/09/2020	CHEVRON AUS	STRALIA DOWNSTREAM FUELS PTY LTD					14,536.68
	\$APINVCE	<u>Invoice Number</u> ASIP1536121	Payment Details SUPPLY & DELIVERY OF BULK FUEL TO CITY O	<u>Amount</u> 14,536.68	<u>Discount</u>	<u>Retention</u>	<u>PPS</u>	
208358	24/09/2020	DULUXGROUP	(AUSTRALIA)PTY LTD T/AS DULUX					179.66
	\$APINVCE \$APINVCE \$APINVCE	<u>Invoice Number</u> WC04-0313203 WC04-0313076 313326	<u>Payment Details</u> PAINT AND HARDWARE SUPPLIES FOR USE IN G PAINT AND HARDWARE SUPPLIES FOR USE IN G PAINT AND HARDWARE SUPPLIES FOR USE IN G	<u>Amount</u> 95.26 42.20 42.20	<u>Discount</u>	<u>Retention</u>	<u>PPS</u>	
208359	24/09/2020	DIRECT MEMO	RY ACCESS PTY LTD					8,566.80
	\$APINVCE	<u>Invoice Number</u> 01504626	<u>Payment Details</u> TEAM VIEWER RENEWAL 2020- 2021	<u>Amount</u> 8,566.80	<u>Discount</u>	<u>Retention</u>	<u>PPS</u>	
208360	24/09/2020	THE EVENT MI	ILL PTY LTD T/ASKARTEL BAR					1,353.00
	\$APINVCE \$APINVCE	<u>Invoice Number</u> 13212 13211	<u>Payment Details</u> PICNIC TABLE PICK-UP/DELIVERY - SPRING PICNIC TABLE REMOVAL AND DELIVERY (TOWN	<u>Amount</u> 935.00 418.00	<u>Discount</u>	<u>Retention</u>	<u>PPS</u>	
208361	24/09/2020	GPC ASIA PAC	IFIC PTY LTD T/AS NAPA					228.69
	\$APINVCE \$APINVCE	<u>Invoice Number</u> 1870039833 1870039985	<u>Payment Details</u> ASSORTED GLOBES FOR FLEET EG: HEADLIGHTS ASSORTED GLOBES FOR FLEET EG: HEADLIGHTS	<u>Amount</u> 186.23 42.46	<u>Discount</u>	<u>Retention</u>	<u>PPS</u>	
208362	24/09/2020	AQUAMONIX F	PTY LTD					273.90
	\$APINVCE	<u>Invoice Number</u> 66140	Payment Details KINGS PARK ROAD IRRIGATION CONTROLLER RE	<u>Amount</u> 273.90	<u>Discount</u>	<u>Retention</u>	<u>PPS</u>	



MUNICIPAL FUND

From Period Cheque/EFT		iod 3	From Date 1/09/2020 To Date 30/09/2020				Cı	гү of Perth
Number	Payment Date	Payee						Payment Amount
208363	24/09/2020	THE GRIFFITH	FAMILY TRUST T/AS SUPERSTOCK SERVICES					50.40
	\$APINVCE	<u>Invoice Number</u> 40425395	<u>Payment Details</u> FRUIT JUICE AND DAIRY PRODUCTS FOR THE C	<u>Amount</u> 50.40	<u>Discount</u>	<u>Retention</u>	<u>PPS</u>	
208364	24/09/2020	SELECT FRESH	I PTY LTD					519.62
	\$APINVCE \$APINVCE \$APINVCE \$APINVCE	<u>Invoice Number</u> 281073 280704 280749 280898	<u>Payment Details</u> FRUIT AND VEGETABLES FRUIT AND VEG FOR CHILD CARE FRUIT AND VEGETABLES FRUIT AND VEGETABLES	<u>Amount</u> 87.80 151.87 138.05 141.90	<u>Discount</u>	<u>Retention</u>	<u>PPS</u>	
208365	24/09/2020	ACCROSS PTY	LTD T/AS ACTON APPLECROSS					8,700.00
	\$APINVCE	<u>Invoice Number</u> 170720	Payment Details ADVERTISING AND AUCTION SERVICES OF SALE	<u>Amount</u> 8,700.00	<u>Discount</u>	<u>Retention</u>	<u>PPS</u>	
208366	24/09/2020	ACCESS ICON	PTY LTD T/AS CASCADA GROUP					1,247.40
	\$APINVCE	<u>Invoice Number</u> 10349	Payment Details 2 X COVER WAVE GRATE 1200X1200X150MM 41	<u>Amount</u> 1,247.40	<u>Discount</u>	<u>Retention</u>	<u>PPS</u>	
208367	24/09/2020	GPC ASIA PAC	IFIC PTY LTD T/AS COVS					755.50
	\$APINVCE	<u>Invoice Number</u> 1640238196	Payment Details BATTERIES, GREASE COUPLINGS AND SERVICE	<u>Amount</u> 755.50	<u>Discount</u>	<u>Retention</u>	<u>PPS</u>	
208368	24/09/2020	DENSFORD CIV	VIL PTY LTD					1,536,062.68
	\$APINVCE	<u>Invoice Number</u> 13531	Payment Details WELLINGTON SQUARE ENHANCEMENT PROJECT -	<u>Amount</u> 1,536,062.68	<u>Discount</u>	<u>Retention</u>	<u>PPS</u>	
208369	24/09/2020	MILLS OAKLE	Y					4,950.00
	\$APINVCE	<u>Invoice Number</u> 406753	<u>Payment Details</u> CONFIDENTIAL – PROTECTIONS AND GROUNDS R	<u>Amount</u> 4,950.00	<u>Discount</u>	<u>Retention</u>	<u>PPS</u>	
208370	24/09/2020	TABEC PTY LT	TD.					12,417.63
	\$APINVCE	<u>Invoice Number</u> 00007184	Payment Details 14151 SUPREME COURT GARDENS INUNDATION R	<u>Amount</u> 12,417.63	<u>Discount</u>	<u>Retention</u>	<u>PPS</u>	

Me =

Payment Date							
	Payee					<i>P</i>	Payment Amoun
24/09/2020	PENNANT HO	USE PTY LTD T/AS PENNANT HOUSE					300.0
NVCE	<u>Invoice Number</u> INV-0870	Payment Details FLAG REPAIRS	<u>Amount</u> 300.00	<u>Discount</u>	<u>Retention</u>	<u>PPS</u>	
24/09/2020	PERTH MATE	RIALS BLOWING PTY LTD					1,815.00
NVCE	<u>Invoice Number</u> 455	<u>Payment Details</u> BLOW IN 30M3 PINE BARK MULCH TO HAROLD B	<u>Amount</u> 1,815.00	<u>Discount</u>	<u>Retention</u>	<u>PPS</u>	
24/09/2020	IMPACT TECH	INOLOGIES PTY LTD					102,300.0
NVCE	<u>Invoice Number</u> 00001141	<u>Payment Details</u> CONTAINER DEPOSIT SCHEME - REVERSE VENDI	<u>Amount</u> 102,300.00	<u>Discount</u>	<u>Retention</u>	<u>PPS</u>	
24/09/2020	SWAN GROUP	P WA PTY LTD T/AS SWAN GROUP WA					26,830.03
NVCE	<u>Invoice Number</u> 201983	Payment Details CONTAINER DEPOSIT SCHEME - ABERDEEN ST -	<u>Amount</u> 26,830.03	<u>Discount</u>	<u>Retention</u>	<u>PPS</u>	
24/09/2020	OSBORNE AU	TOS PTY LTD T/AS OSBORNE PARK					391.48
NVCE	<u>Invoice Number</u> 6039O	Payment Details NEW REPLACEMENT WHEEL NUTS FOR RANGERS	<u>Amount</u> 391.48	<u>Discount</u>	<u>Retention</u>	<u>PPS</u>	
24/09/2020	ACIL ALLEN	CONSULTING PTY LTD T/AS ACIL ALLEN					23,960.00
NVCE	<u>Invoice Number</u> INV-0950	<u>Payment Details</u> PROJECT FEE (REVIEW CITY OF PERTH PARKI	<u>Amount</u> 23,960.00	<u>Discount</u>	<u>Retention</u>	<u>PPS</u>	
24/09/2020	TYRES 4U PTY	Y LIMITED					7,419.70
NVCE NVCE NVCE NVCE NVCE NVCE NVCE NVCE	Invoice Number XX736780 XX736968 XX750816 XX751907 XX751908 XX750400 XX736781 XX739139 XX751909	Payment Details NEW TYRES FOR LARGE RUBBISH TRUCKS AND R NEW TYRES FOR LARGE RUBBISH TRUCKS AND R	<u>Amount</u> 76.23 285.05 1,399.20 443.30 1,536.92 751.85 578.49 654.72 1,694.00	<u>Discount</u>	<u>Retention</u>	<u>PPS</u>	
	4/09/2020 VVCE 4/09/2020 VVCE 4/09/2020 VVCE 4/09/2020 VVCE 4/09/2020 VVCE 4/09/2020 VVCE 4/09/2020 VVCE VVCE VVCE VVCE VVCE VVCE VVCE VVCE VVCE VVCE VVCE VVCE VVCE VVCE VVCE VVCE	NVCE INV-0870 4/09/2020 PERTH MATEL NVCE 455 4/09/2020 IMPACT TECH NVCE Invoice Number NVCE Invoice Number NVCE Invoice Number NVCE Invoice Number NVCE 201983 4/09/2020 SWAN GROUH NVCE 201983 4/09/2020 OSBORNE AU NVCE 60390 4/09/2020 ACIL ALLEN O NVCE Invoice Number NVCE INV-0950 4/09/2020 TYRES 4U PTY NVCE XX736780 NVCE XX736968 NVCE XX751907 NVCE XX751908 NVCE XX751908 NVCE XX751908 NVCE XX736781 NVCE XX739139	NVCE INV-0870 FLAG REPAIRS 4/09/2020 PERTH MATERIALS BLOWING PTY LTD Invoice Number Payment Details 4/09/2020 IMPACT TECHNOLOGIES PTY LTD Invoice Number Payment Details 4/09/2020 IMPACT TECHNOLOGIES PTY LTD Invoice Number Payment Details 4/09/2020 SWAN GROUP WA PTY LTD CONTAINER DEPOSIT SCHEME - REVERSE VENDI 4/09/2020 SWAN GROUP WA PTY LTD T/AS SWAN GROUP WA 4/09/2020 SWAN GROUP WA PTY LTD T/AS SWAN GROUP WA 4/09/2020 SWAN GROUP WA PTY LTD T/AS SWAN GROUP WA 4/09/2020 SWAN GROUP WA PTY LTD T/AS SOBORNE PREVENCE 4/09/2020 OSBORNE AUTOS PTY LTD T/AS OSBORNE PARK NVCE 60390 NEW REPLACEMENT WHEEL NUTS FOR RANGERS 4/09/2020 ACIL ALLEN CONSULTING PTY LTD T/AS ACIL ALLEN NVCE INV-0950 PROJECT FEE (REVIEW CITY OF PERTH PARKI 4/09/2020 TYRES 4U PTY LIMITED NVCE XX736780 NEW TYRES FOR LARGE RUBBISH TRUCKS AND R NVCE XX736780 NEW TYRES FOR LARGE RUBBISH TRUCKS AND R NVCE XX750816 NEW TYRES FOR LARGE RUBBISH TRUCKS AND R <td>INV-0870 FLAG REPAIRS 300.00 4409/2020 PERTH MATERIALS BLOWING PTY LTD Amount Invoice Number Payment Details Amount 455 BLOW IN 30M3 PINE BARK MULCH TO HAROLD B 1.815.00 4409/2020 IMPACT TECHNOLOGIES PTY LTD Amount VVCE Invoice Number Payment Details Amount 00001141 CONTAINER DEPOSIT SCHEME - REVERSE VENDI 102,300.00 4409/2020 SWAN GROUP WA PTY LTD T/AS SWAN GROUP WA 4409/2020 SWAN GROUP WA PTY LTD T/AS SWAN GROUP WA Amount 4409/2020 OSBORNE AUTOS PTY LTD T/AS OSBORNE PARK Amount VVCE 201983 CONTAINER DEPOSIT SCHEME - ABERDEEN ST - 26,830.03 4409/2020 OSBORNE AUTOS PTY LTD T/AS OSBORNE PARK Amount VVCE 60390 NEW REPLACEMENT WHEEL NUTS FOR RANGERS 391.48 4409/2020 ACIL ALLEN CONSULTING PTY LTD T/AS ACIL ALLEN Amount VVCE XX736780 NEW TYRES FOR LARGE RUBBISH TRUCKS AND R 76.23 VVCE XX736780 NEW TYRES FOR LARGE RUBBISH TRUCKS AND R 1,399.20 VVCE XX736780 NEW TYRES FOR LARGE RU</td> <td>NVCE INV-0870 FLAG REPAIRS 300.00 4409/2020 PERTH MATERIALS BLOWING PTY LTD Invaice Number Regment Details Amount Discount 4409/2020 IMPACT TECHNOLOGIES PTY LTD Invaice Number Regment Details Amount Discount 4409/2020 IMPACT TECHNOLOGIES PTY LTD Invaice Number Regment Details Amount Discount 4409/2020 SWAN GROUP WA PTY LTD T/AS SWAN GROUP WA Invaice Number CONTAINER DEPOSIT SCHEME - REVERSE VENDI Invaice Number Discount 4409/2020 SWAN GROUP WA PTY LTD T/AS SWAN GROUP WA Invaice Number CONTAINER DEPOSIT SCHEME - ABERDEEN ST - 26,830.03 Discount 4409/2020 OSBORNE AUTOS PTY LTD T/AS OSBORNE PARK Amount Discount VVCE 60390 NEW REPLACEMENT WHEEL NUTS FOR RANGERS 391.48 Discount VVCE INV0650 PROJECT FEE (REVIEW CITY OF PERTH PARKI 23,960.00 Discount VVCE XX736780 NEW TYRES FOR LARGE RUBBISH TRUCKS AND R 76.23 Discount VVCE XX736968 NEW TYRES FOR LARGE RUBBISH TRUCKS AND R 1,359.20 VVCE VVCE XX736968 <t< td=""><td>INV-0870 FLAG REPAIRS 300.00 409/2020 PERTH MATERIALS BLOWING PTY LTD Average Manager Manager</td><td>INV-0870 FLAG REPAIRS 300.00 Image of the second sec</td></t<></td>	INV-0870 FLAG REPAIRS 300.00 4409/2020 PERTH MATERIALS BLOWING PTY LTD Amount Invoice Number Payment Details Amount 455 BLOW IN 30M3 PINE BARK MULCH TO HAROLD B 1.815.00 4409/2020 IMPACT TECHNOLOGIES PTY LTD Amount VVCE Invoice Number Payment Details Amount 00001141 CONTAINER DEPOSIT SCHEME - REVERSE VENDI 102,300.00 4409/2020 SWAN GROUP WA PTY LTD T/AS SWAN GROUP WA 4409/2020 SWAN GROUP WA PTY LTD T/AS SWAN GROUP WA Amount 4409/2020 OSBORNE AUTOS PTY LTD T/AS OSBORNE PARK Amount VVCE 201983 CONTAINER DEPOSIT SCHEME - ABERDEEN ST - 26,830.03 4409/2020 OSBORNE AUTOS PTY LTD T/AS OSBORNE PARK Amount VVCE 60390 NEW REPLACEMENT WHEEL NUTS FOR RANGERS 391.48 4409/2020 ACIL ALLEN CONSULTING PTY LTD T/AS ACIL ALLEN Amount VVCE XX736780 NEW TYRES FOR LARGE RUBBISH TRUCKS AND R 76.23 VVCE XX736780 NEW TYRES FOR LARGE RUBBISH TRUCKS AND R 1,399.20 VVCE XX736780 NEW TYRES FOR LARGE RU	NVCE INV-0870 FLAG REPAIRS 300.00 4409/2020 PERTH MATERIALS BLOWING PTY LTD Invaice Number Regment Details Amount Discount 4409/2020 IMPACT TECHNOLOGIES PTY LTD Invaice Number Regment Details Amount Discount 4409/2020 IMPACT TECHNOLOGIES PTY LTD Invaice Number Regment Details Amount Discount 4409/2020 SWAN GROUP WA PTY LTD T/AS SWAN GROUP WA Invaice Number CONTAINER DEPOSIT SCHEME - REVERSE VENDI Invaice Number Discount 4409/2020 SWAN GROUP WA PTY LTD T/AS SWAN GROUP WA Invaice Number CONTAINER DEPOSIT SCHEME - ABERDEEN ST - 26,830.03 Discount 4409/2020 OSBORNE AUTOS PTY LTD T/AS OSBORNE PARK Amount Discount VVCE 60390 NEW REPLACEMENT WHEEL NUTS FOR RANGERS 391.48 Discount VVCE INV0650 PROJECT FEE (REVIEW CITY OF PERTH PARKI 23,960.00 Discount VVCE XX736780 NEW TYRES FOR LARGE RUBBISH TRUCKS AND R 76.23 Discount VVCE XX736968 NEW TYRES FOR LARGE RUBBISH TRUCKS AND R 1,359.20 VVCE VVCE XX736968 <t< td=""><td>INV-0870 FLAG REPAIRS 300.00 409/2020 PERTH MATERIALS BLOWING PTY LTD Average Manager Manager</td><td>INV-0870 FLAG REPAIRS 300.00 Image of the second sec</td></t<>	INV-0870 FLAG REPAIRS 300.00 409/2020 PERTH MATERIALS BLOWING PTY LTD Average Manager	INV-0870 FLAG REPAIRS 300.00 Image of the second sec



MUNICIPAL FUND

From Period Cheque/EFT		iod 3	From Date 1/09/2020 To Date 30/09/2020				u Cı	TY of Perth		
Number	Payment Date	Payee						Payment Amount		
208378	24/09/2020	HEALTH SUPPO	DRT SERVICES					105.60		
	\$APINVCE	<u>Invoice Number</u> 533509	Payment Details STORES STOCK PPE GEAR HAS BEEN SUPPLIED	<u>Amount</u> 105.60	<u>Discount</u>	<u>Retention</u>	<u>PPS</u>			
208379	24/09/2020	THE TRUSTEE I	FOR THE TEMPESTT FAMILY TRUST T/AS					26,400.00		
	\$APINVCE	<u>Invoice Number</u> 00004017	<u>Payment Details</u> ABERDEEN STREET GARAGE MURAL - CHOSEN VI	<u>Amount</u> 26,400.00	<u>Discount</u>	<u>Retention</u>	<u>PPS</u>			
208380	24/09/2020	BLUE COLLAR	PEOPLE					20,709.06		
	\$APINVCE \$APINVCE \$APINVCE	<u>Invoice Number</u> 00148905 00148904 00148903	<u>Payment Details</u> HIRE OF BLUE COLLAR CARPENTER FOR 4 WEEK WAC LABOUR COSTS DAY 31/8/20 TO 6/9/20 LABOUR HIRE NIGHTSHIFT WE 8/9/20	<u>Amount</u> 2,059.42 10,338.68 8,310.96	<u>Discount</u>	<u>Retention</u>	<u>PPS</u>			
208381	24/09/2020	BOFFINS BOOK	OFFINS BOOKSHOP PTY LTD							
	\$APINVCE	<u>Invoice Number</u> INV0137552	<u>Payment Details</u> LIBRARY STOCK - ASSORTED JUNIOR BOOKS	<u>Amount</u> 135.87	<u>Discount</u>	<u>Retention</u>	<u>PPS</u>			
208382	24/09/2020	BUNNINGS BUI	LDING SUPPLIES P/L					28.03		
	\$APINVCE \$APINVCE	<u>Invoice Number</u> 2404/01369993 2404/01370030	<u>Payment Details</u> VARIOUS SUPPLIES FOR DUCK RAMP VARIOUS SUPPLIES FOR DUCK RAMP	<u>Amount</u> 16.72 11.31	<u>Discount</u>	<u>Retention</u>	<u>PPS</u>			
208383	24/09/2020	BUSINESS NEW	'S PTY LTD					14,850.00		
	\$APINVCE	<u>Invoice Number</u> 3531	Payment Details GROUPED SUBSCRIPTION LICENCE RENEWAL.	<u>Amount</u> 14,850.00	<u>Discount</u>	<u>Retention</u>	<u>PPS</u>			
208384	24/09/2020	CABCHARGE A	USTRALIA PTY LTD					236.57		
	\$APINVCE \$APINVCE \$APINVCE	<u>Invoice Number</u> 25073513P2009 25064641P2009 25074305P2009	<u>Payment Details</u> CAB CHARGE FOR BEN TAYLOR TRAVEL CHARGES CITYWATCH 20/21 TAXI FARES FOR STAFF WORKING AT EVENTS	<u>Amount</u> 9.92 0.90 225.75	<u>Discount</u>	<u>Retention</u>	<u>PPS</u>			
208385	24/09/2020	CEDA						8,520.00		
_	\$APINVCE	<u>Invoice Number</u> 20-82950	<u>Payment Details</u> STATE CORPORATE MEMBERSHIP WA SUBSCRIPTI	<u>Amount</u> 8,520.00	<u>Discount</u>	<u>Retention</u>	<u>PPS</u>			

VET

From Period	3 To Per	iod 3	From Date 1/09/2020 To Date 30/09/2020					y of Perth
Cheque/EFT Number	Payment Date	Payee					F	ayment Amount
208386	24/09/2020	CHEMFORM						1,092.7
	\$APINVCE	<u>Invoice Number</u> 333243	Payment Details ODOUR & STAIN REMOVER REQUIRED TO CLEAN	<u>Amount</u> 1,092.74	<u>Discount</u>	<u>Retention</u>	<u>PPS</u>	
208387	24/09/2020	CITY OF STIR	LING					3,873.9
	\$APCREDT \$APINVCE	<u>Invoice Number</u> 1367 4870	<u>Payment Details</u> CITY OF STIRLIN WASTE DISPOSAL - TIPPING FEES 20/21	<u>Amount</u> (191.70) 4,065.60	<u>Discount</u>	<u>Retention</u>	<u>PPS</u>	
208388	24/09/2020	CLASSIC TRE	E SERVICES					6,386.3
	\$APINVCE \$APINVCE	<u>Invoice Number</u> INV-32331 INV-32306	<u>Payment Details</u> STREET TREE PRUNING, REMOVAL AND ARBORIC STREET TREE PRUNING, REMOVAL AND ARBORIC	<u>Amount</u> 5,842.40 543.95	<u>Discount</u>	<u>Retention</u>	<u>PPS</u>	
208389	24/09/2020	DARDANUP H	BUTCHERING UNIT TRUST T/AS DARDANUP					807.3
\$	\$APINVCE \$APINVCE \$APINVCE	<u>Invoice Number</u> BL539984 BL539661 BL540040	<u>Payment Details</u> MEAT DELIVERY FOR CHILD CARE DARDANUP MEATS DARDANUP MEATS	<u>Amount</u> 237.38 384.99 184.97	<u>Discount</u>	<u>Retention</u>	<u>PPS</u>	
208390	24/09/2020	DEPUTY COM	IMISSIONER OF TAXATION					598,053.0
	\$HRPAYJNL \$HRPAYJNL \$HRPAYJNL \$HRPAYJNL \$HRPAYJNL \$HRPAYJNL \$HRPAYJNL \$HRPAYJNL \$HRPAYJNL	Invoice Number EF 11/09/2020 EF 11/09/2020 F 11/09/2020 F 11/09/2020 F 11/09/2020 F 11/09/2020 F 11/09/2020 F 11/09/2020 F 11/09/2020 F 11/09/2020	Payment Details HELP WITHHOLDING TAX (PAYG) EXTRA TAX WITHHOLDING TAX (PAYG) HELP SFSS HELP WITHHOLDING TAX (PAYG) ETP TAX (CODE O) EXTRA TAX	$\begin{array}{r} \underline{Amount} \\ 1,156.00 \\ 105,848.00 \\ 600.00 \\ 465,631.00 \\ 20.00 \\ 482.00 \\ 12,840.00 \\ 8,748.00 \\ 881.00 \\ 1,847.00 \end{array}$	<u>Discount</u>	<u>Retention</u>	<u>PPS</u>	
208391	24/09/2020	DILENA MET	AL SALES					349.0
:	\$APINVCE	<u>Invoice Number</u> 147513	Payment Details STEEL SHEETS REQUIRED FOR FABRICATION TO	<u>Amount</u> 349.00	<u>Discount</u>	<u>Retention</u>	<u>PPS</u>	
D N (11				01121	Derived Director	2/10/20	n	N



From Perio Cheque/EFI		iod 3	From Date 1/09/2020 To Date 30/09/2020					CITY of PERTH
Number	Payment Date	Payee						Payment Amount
208392	24/09/2020	EBSCO AUSTI	RALIA					476.30
	\$APINVCE	<u>Invoice Number</u> 0274822	Payment Details MAGAZINE SUBSCRIPTION RENEWALS FOR THREE	<u>Amount</u> 476.30	<u>Discount</u>	<u>Retention</u>	<u>PPS</u>	
208393	24/09/2020	ELLENBY TRE	EE FARM					10,048.81
	\$APINVCE	<u>Invoice Number</u> 26263	Payment Details WELLINGTON SQUARE ENHANCEMENT - TREES PR	<u>Amount</u> 10,048.81	<u>Discount</u>	<u>Retention</u>	<u>PPS</u>	
208394	24/09/2020	FARINOSI & S	ONS PTY LTD					366.98
	\$APINVCE \$APINVCE \$APINVCE \$APINVCE	<u>Invoice Number</u> 10974096 10974947 10974787 10975109	Payment Details VARIOUS SITES - UNPLANNED MAINTENANCE - VARIOUS SITES - UNPLANNED MAINTENANCE - VARIOUS SITES - UNPLANNED MAINTENANCE - SUPPLY OF 1 X BOX OF THUNDERBOLT PRO HEX	<u>Amount</u> 103.90 56.55 78.95 127.58	<u>Discount</u>	<u>Retention</u>	<u>PPS</u>	
208395	24/09/2020	HAMES SHAR	LEY (WA) PTY LTD					2,845.13
	\$APINVCE	<u>Invoice Number</u> WA014287	Payment Details CHARACTER STUDY CONTRACT VARIATION	<u>Amount</u> 2,845.13	<u>Discount</u>	<u>Retention</u>	<u>PPS</u>	
208396	24/09/2020	HAYS PERSON	NNEL SERVICES (AUST) PTY LTD					1,862.08
	\$APINVCE \$APINVCE	<u>Invoice Number</u> 9522767 9522766	<u>Payment Details</u> SUPPLY OF MAINTENANCE WORKER JASON SUPPLY OF MAINTENANCE WORKER TONY	<u>Amount</u> 372.42 1,489.66	<u>Discount</u>	<u>Retention</u>	<u>PPS</u>	
208397	24/09/2020	HEWLETT PAG	CKARD AUSTRALIA PTY LTD T/AS HEWLETT					9,712.12
	\$APINVCE	<u>Invoice Number</u> 6077075	Payment Details HPE DATAPARK EXTENDED WARRANTY ON HP	<u>Amount</u> 9,712.12	<u>Discount</u>	<u>Retention</u>	<u>PPS</u>	
208398	24/09/2020	CHANDLER M	IACLEOD LTD					368.28
	\$APINVCE	<u>Invoice Number</u> 93359453	Payment Details COP CATERING STAFF HIRE.	<u>Amount</u> 368.28	<u>Discount</u>	<u>Retention</u>	<u>PPS</u>	
208399	24/09/2020	HYDROQUIP I	PUMPS					374.00
	\$APINVCE	Invoice Number INV-41702	Payment Details SOUTHERN CROSS FOUNTAIN - WET WELL INSPE	<u>Amount</u> 374.00	<u>Discount</u>	<u>Retention</u>	<u>PPS</u>	



From Period Cheque/EFT	13 To Per	iod 3	From Date 1/09/2020	To Date	30/09/2020					ITY of Perth
Number	Payment Date	Payee								Payment Amount
208400	24/09/2020	ID SUPPLIES	PTY LTD							3,211.45
	\$APINVCE	<u>Invoice Number</u> 011372	<u>Payment Details</u> PARKING CARDS			<u>Amount</u> 3,211.45	<u>Discount</u>	<u>Retention</u>	<u>PPS</u>	
208401	24/09/2020	KELYN TRAI	NING SERVICES							3,200.00
	\$APINVCE	<u>Invoice Number</u> 00029283	<u>Payment Details</u> BASIC TRAFFIC MANAG	GEMENT TRAIN	NING FOR AL	<u>Amount</u> 3,200.00	<u>Discount</u>	<u>Retention</u>	<u>PPS</u>	
208402	24/09/2020	KONE ELEVA	ATORS PTY LTD							2,773.83
	\$APINVCE \$APINVCE	<u>Invoice Number</u> 191928239 191928162	<u>Payment Details</u> CAR PARK AUTO DOOR CAR PARK AUTO DOOR			<u>Amount</u> 278.50 2,495.33	<u>Discount</u>	<u>Retention</u>	<u>PPS</u>	
208403	24/09/2020	KWIK KOPY I	PRINTING							144.24
	\$APINVCE	<u>Invoice Number</u> 102643	<u>Payment Details</u> DELIVERY TO HISTORY	CENTRE, CITY	OF PERT	<u>Amount</u> 144.24	<u>Discount</u>	<u>Retention</u>	<u>PPS</u>	
208404	24/09/2020	LIGHT APPLI	CATIONS							44,854.70
	\$APINVCE	<u>Invoice Number</u> 82502	<u>Payment Details</u> THIS PROJECT FORMS F	PART OF AN ON	IGOING IN	<u>Amount</u> 44,854.70	<u>Discount</u>	<u>Retention</u>	<u>PPS</u>	
208405	24/09/2020	BUCHER MUN	NICIPAL PTY LTD							1,291.43
	\$APINVCE	<u>Invoice Number</u> 979114	<u>Payment Details</u> BIN SUPPORT PADS AN	D BIN SWITCHI	ES FOR LA	<u>Amount</u> 1,291.43	<u>Discount</u>	<u>Retention</u>	<u>PPS</u>	
208406	24/09/2020	MAJOR MOTO	ORS PTY LTD							993.10
	\$APINVCE \$APINVCE \$APINVCE \$APCREDT	<u>Invoice Number</u> 947849 948718 948354 948354	<u>Payment Details</u> REPLACEMENT DOOR H REPLACEMENT RESCUI REPLACEMENT DOOR T INVOICE 948354	E SWITCH FOR	URBIN COMP	<u>Amount</u> 359.01 216.82 437.84 (20.57)	<u>Discount</u>	<u>Retention</u>	<u>PPS</u>	

From Period 3 Cheque/EFT	3 To Peri	od 3	From Date 1/09/2020 To Date 30/09/2020					TY of Perth
Number	Payment Date	Payee						Payment Amount
208407	24/09/2020	MARKETFORC	E LTD					7,301.94
\$ \$ \$	GAPINVCE GAPINVCE GAPINVCE GAPINVCE GAPINVCE	<u>Invoice Number</u> 34235 34717 34722 34252 34253	Payment Details NEWSPAPER ADVERTISING OF SCHEME STATUTORY ADVERTISING - TENDERS 2020/21 STATUTORY ADVERTISING - TENDERS 2020/21 SEEK 30 AD PACK STATUTORY ADVERTISING - TENDERS 2020/21	<u>Amount</u> 782.06 335.42 451.77 5,379.00 353.69	<u>Discount</u>	<u>Retention</u>	<u>PPS</u>	
208408	24/09/2020	METRO FILTER	25					438.00
\$	APINVCE	<u>Invoice Number</u> 00163153	<u>Payment Details</u> CHILD CARE - CANOPY AND FILTER CLEAN	<u>Amount</u> 438.00	<u>Discount</u>	<u>Retention</u>	<u>PPS</u>	
208409	24/09/2020	MINDARIE REC	GIONAL COUNCIL					75,914.76
	SAPINVCE SAPINVCE	<u>Invoice Number</u> SINV042456 SINV-042509	<u>Payment Details</u> PROVISION OF LANDFILL TIPPING - 20/21 PROVISION OF LANDFILL TIPPING - 20/21	<u>Amount</u> 53,691.69 22,223.07	<u>Discount</u>	<u>Retention</u>	<u>PPS</u>	
208410	24/09/2020	M P ROGERS &	ASSOCIATES PTY LTD					372.02
\$	APINVCE	<u>Invoice Number</u> 21040	<u>Payment Details</u> DOUBLE TREE HILTON RIVERWALL PEER REVIEW	<u>Amount</u> 372.02	<u>Discount</u>	<u>Retention</u>	<u>PPS</u>	
208411	24/09/2020	PARALLAX PR	ODUCTIONS PTY LTD					1,371.76
\$	APINVCE	<u>Invoice Number</u> INV-0554	<u>Payment Details</u> HANG TRACK FOR CITI PLACE COMMUNITY CENT	<u>Amount</u> 1,371.76	<u>Discount</u>	<u>Retention</u>	<u>PPS</u>	
208412	24/09/2020	PERROTT PAIN	TING					12,966.64
	APINVCE APINVCE	<u>Invoice Number</u> SINV16753 SINV16745	<u>Payment Details</u> UNPLANNED GRAFFITI REMOVAL & PAINTING SE UNPLANNED GRAFFITI REMOVAL & PAINTING SE	<u>Amount</u> 404.64 12,562.00	<u>Discount</u>	<u>Retention</u>	<u>PPS</u>	
208413	24/09/2020	A RICHARDS P	TY LTD T/AS RICHGRO GARDEN PRODUCTS					899.80
	APINVCE APINVCE	<u>Invoice Number</u> 814374 808156	Payment Details SUPPLY 10M3 LANDSCAPE MIX SOIL SUPPLY 72 BAGS SHEEP MANURE	<u>Amount</u> 583.00 316.80	<u>Discount</u>	<u>Retention</u>	<u>PPS</u>	



From Perio Cheque/EFT		iod 3	From Date 1/09/2020	To Date 30/09/2020					Y of Perth
Number	Payment Date	Payee						Ра	yment Amount
208414	24/09/2020	THE ROYAL I	LIFE SAVING SOCIETY WA INC						904.48
	\$APINVCE	<u>Invoice Number</u> 120639	<u>Payment Details</u> VARIOUS SITES -WATER FE	EATURE PLANNED MAI	<u>Amount</u> 904.48	<u>Discount</u>	<u>Retention</u>	<u>PPS</u>	
208415	24/09/2020	FUJI XEROX I	BUSINESSFORCE PTY LTD						1,539.66
	\$APINVCE \$APINVCE	<u>Invoice Number</u> 661089735 662089735	<u>Payment Details</u> INFRINGEMENT REMINDER INFRINGEMENT REMINDER		<u>Amount</u> 483.69 1,055.97	<u>Discount</u>	<u>Retention</u>	<u>PPS</u>	
208416	24/09/2020	DEPARTMEN	T PREMIER & CABINET - STATE	LAW					374.52
	\$APINVCE	<u>Invoice Number</u> 163482	<u>Payment Details</u> GAZETTAL OF LPS26 AMEN	IDMENT NO. 3 PUBLIC	<u>Amount</u> 374.52	<u>Discount</u>	<u>Retention</u>	<u>PPS</u>	
208417	24/09/2020	CSP GROUP P	TY LTD T/AS STIHL SHOP OSBO	RNE PARK					129.95
	\$APINVCE	<u>Invoice Number</u> 60978#8	<u>Payment Details</u> PARKS TO MAINTAIN MINO	OR ASSET - CHAIN AN	<u>Amount</u> 129.95	<u>Discount</u>	<u>Retention</u>	<u>PPS</u>	
208418	24/09/2020	TOOLMART A	AUSTRALIA PTY LTD						915.90
	\$APINVCE \$APINVCE	<u>Invoice Number</u> OP-157504 OP-156191	<u>Payment Details</u> NEW BENCH GRINDER FOR NEW TOOL BOX FOR DEPOT		<u>Amount</u> 336.90 579.00	<u>Discount</u>	<u>Retention</u>	<u>PPS</u>	
208419	24/09/2020	TOTAL EDEN	PTY LTD						1,028.32
	\$APINVCE \$APINVCE	<u>Invoice Number</u> 410846154 410847324	<u>Payment Details</u> RETICULATION PARTS FOR STORES STOCK	R VICTORIA GARDENS.	<u>Amount</u> 893.02 135.30	<u>Discount</u>	<u>Retention</u>	<u>PPS</u>	
208420	24/09/2020	T QUIP							435.75
	\$APINVCE \$APINVCE	<u>Invoice Number</u> 95073#12 94964#7	<u>Payment Details</u> NEW DECK BELTS FOR LAR MOWER BLADES AND DOCI		<u>Amount</u> 132.35 303.40	<u>Discount</u>	<u>Retention</u>	<u>PPS</u>	
208421	24/09/2020	TOWN OF VIO	CTORIA PARK						15,288.23
	\$APINVCE	<u>Invoice Number</u> 240920	<u>Payment Details</u> PARKING FEE COLLECTION	N 10/9/20-16/9/20	<u>Amount</u> 15,288.23	<u>Discount</u>	<u>Retention</u>	<u>PPS</u>	



From Perio Cheque/EFI Number		iod 3 Payee	From Date 1/09/2020 To Date 30/09/2020					гү of Pertн Payment Amount
208422	24/09/2020	TURF CARE WA	Α ΡΤΥ Ι ΤΟ				-	5,170.00
200122	\$APINVCE	Invoice Number INV-0957	Payment Details STEAM FOOTPATH WEED TREATMENT	<u>Amount</u> 5,170.00	<u>Discount</u>	<u>Retention</u>	<u>PPS</u>	5,170.00
208423	24/09/2020	VALVOLINE (A	USTRALIA) PTY LTD					1,288.44
	\$APINVCE \$APINVCE	<u>Invoice Number</u> 3732762 3734397	<u>Payment Details</u> ENGINE OIL FOR PAVEMENT CLEANERS - WARRA ENGINE AND HYDRAULIC OIL FOR THE FLEET V	<u>Amount</u> 616.45 671.99	<u>Discount</u>	<u>Retention</u>	<u>PPS</u>	
208424	24/09/2020	UNITED EQUIP	MENT PTY LTD T/AS UNITED FORKLIFT AND					2,576.71
	\$APINVCE \$APINVCE \$APINVCE \$APINVCE \$APINVCE \$APINVCE	<u>Invoice Number</u> SVC0774971 SVC0774410 SVC0771429 SVC0771430 SVC0771432 SVC0771432	Payment Details HALF YEARLY SERVICE OF 3 X FORKLIFTS / 2 HALF YEARLY SERVICE OF 3 X FORKLIFTS / 2	<u>Amount</u> 330.00 494.96 495.00 539.00 295.35 422.40	<u>Discount</u>	<u>Retention</u>	<u>PPS</u>	
208425	24/09/2020	WA HINO SALE	ES & SERVICES					347.82
	\$APINVCE	<u>Invoice Number</u> 265637	<u>Payment Details</u> NEW AIR FILTERS FOR SMALLER HINO FE RUBB	<u>Amount</u> 347.82	<u>Discount</u>	<u>Retention</u>	<u>PPS</u>	
208426	24/09/2020	WARP PTY LTD)					2,313.19
	\$APINVCE \$APINVCE	<u>Invoice Number</u> 8307111 8307112	<u>Payment Details</u> PROVIDE TRAFFIC MANAGEMENT PROVIDE TRAFFIC MANAGEMENT	<u>Amount</u> 1,205.83 1,107.36	<u>Discount</u>	<u>Retention</u>	<u>PPS</u>	
208427	24/09/2020	W.C. CONVENI	ENCE MANAGEMENT PTY LTD					9,490.69
	\$APINVCE \$APINVCE	<u>Invoice Number</u> 00011290 00011289	<u>Payment Details</u> VARIOUS SITES - APT CLEANING & MAINTENAN WELLINGTON SQUARE APT - CLEANING & MAINT	<u>Amount</u> 7,098.30 2,392.39	<u>Discount</u>	<u>Retention</u>	<u>PPS</u>	
208428	24/09/2020	WESTERN POW	/ER					35,476.00
	\$APINVCE	<u>Invoice Number</u> CORPB0507987	Payment Details CITY FARM PLACE LIGHTING UPGRADE WORK -	<u>Amount</u> 35,476.00	<u>Discount</u>	<u>Retention</u>	<u>PPS</u>	



From Perio Cheque/EFT		iod 3	From Date 1/09/2020 To Date 30/09/2020				C	CITY of PERTH
Number	Payment Date	Payee						Payment Amount
208429	24/09/2020	WESTERN RE	SOURCE RECOVERY PTY LTD					352.00
	\$APINVCE	<u>Invoice Number</u> 70956	<u>Payment Details</u> GREASE TRAP - PLANNED MAINTENANCE - VARI	<u>Amount</u> 352.00	<u>Discount</u>	<u>Retention</u>	<u>PPS</u>	
208430	24/09/2020	ZIPFORM PTY	LTD					28,413.90
	\$APINVCE	<u>Invoice Number</u> 198492	<u>Payment Details</u> ZIPFORM - PRINTING AND POSTAGE OF RATE N	<u>Amount</u> 28,413.90	<u>Discount</u>	<u>Retention</u>	<u>PPS</u>	
208431	24/09/2020	AUSTRALIAN	CHINESE TIMES					500.00
	\$APINVCE	<u>Invoice Number</u> 070920	<u>Payment Details</u> BOND REFUND - PERTH TOWN HALL	<u>Amount</u> 500.00	<u>Discount</u>	<u>Retention</u>	<u>PPS</u>	
208432	24/09/2020	DANIEL J MC	GUINNESS					119.00
	\$APINVCE	<u>Invoice Number</u> 150920	Payment Details WORK SAFETY BOOTS REIMBURSEMENT	<u>Amount</u> 119.00	<u>Discount</u>	<u>Retention</u>	<u>PPS</u>	
208433	24/09/2020	COLIN MOK						974.00
	\$APINVCE	<u>Invoice Number</u> 180920	<u>Payment Details</u> BSURV REG FEE RENEWAL REIMBURSEMENT	<u>Amount</u> 974.00	<u>Discount</u>	<u>Retention</u>	<u>PPS</u>	
208434	24/09/2020	DR JAMES FO	RBES					228.30
	\$APINVCE	<u>Invoice Number</u> 2020/419	Payment Details REFUND APPLICATION FEE OCCP 2020/419	<u>Amount</u> 228.30	<u>Discount</u>	<u>Retention</u>	<u>PPS</u>	
208435	24/09/2020	DURATEC LIN	/IITED					186.00
	\$APINVCE	<u>Invoice Number</u> OB20201143	Payment Details ROAD CLOSURE FEE REFUND OB-2020/1143	<u>Amount</u> 186.00	<u>Discount</u>	<u>Retention</u>	<u>PPS</u>	
208436	24/09/2020	SUSANNA RO	UX					8.10
	\$APINVCE	<u>Invoice Number</u> 01121355	Payment Details PARKING CARD REFUND 01121355	<u>Amount</u> 8.10	<u>Discount</u>	<u>Retention</u>	<u>PPS</u>	
208437	24/09/2020	KNIGHT FRAN	NK AUSTRALIA PTY LTD					101.90
	\$APINVCE	<u>Invoice Number</u> P20423	Payment Details ARCHIVE APPLICATION REFUND-202 PIER ST	<u>Amount</u> 101.90	<u>Discount</u>	<u>Retention</u>	<u>PPS</u>	



From Period		od 3	From Date 1/09/2020 To Date 30/09/2020				Сіт	y of Perth
Theque/EFT Tumber	Payment Date	Payee					P	ayment Amou
208438	24/09/2020	SCHOOL SPOR	T WA INC					3,470.4
	\$APINVCE	<u>Invoice Number</u> 140920	Payment Details PARKING CARD REFUND X5	<u>Amount</u> 3,470.46	<u>Discount</u>	<u>Retention</u>	<u>PPS</u>	
208439	24/09/2020	S C SERVICES						1,000.0
	\$APINVCE	<u>Invoice Number</u> HG-2020/24	<u>Payment Details</u> WORKBOND REFUND - REGAL PLACE CAR PARK	<u>Amount</u> 1,000.00	<u>Discount</u>	<u>Retention</u>	<u>PPS</u>	
208440	24/09/2020	ESTEEM DANC	E COMPANY					1,000.0
	\$APINVCE	<u>Invoice Number</u> 31305	<u>Payment Details</u> BOND REFUND - PERTH TOWN HALL 31305	<u>Amount</u> 1,000.00	<u>Discount</u>	<u>Retention</u>	<u>PPS</u>	
208441	24/09/2020	P BROWN FAM	ILY TRUST					500.0
	\$APINVCE	<u>Invoice Number</u> OB20201101	Payment Details BOND REFUND - 16 VANGUARD TCE OB-2020/11	<u>Amount</u> 500.00	<u>Discount</u>	<u>Retention</u>	<u>PPS</u>	
208442	24/09/2020	NO & SL BUNN	IAGE					79.9
	\$APINVCE	<u>Invoice Number</u> 070820	Payment Details HEALTHY LIFESTYLE PAYMENT	<u>Amount</u> 79.95	<u>Discount</u>	<u>Retention</u>	<u>PPS</u>	
208443	24/09/2020	RUAH						5,180.8
	\$APINVCE	<u>Invoice Number</u> A1033729	Payment Details RATES REFUND - RUAH CENTRE A1033729	<u>Amount</u> 5,180.85	<u>Discount</u>	<u>Retention</u>	<u>PPS</u>	
208444	29/09/2020	CTI5 PTY LTD						5,000.0
	\$APINVCE	<u>Invoice Number</u> 29092020	Payment Details DEPOSIT CONTAINER DEPOSIT SCHEME	<u>Amount</u> 5,000.00	<u>Discount</u>	<u>Retention</u>	<u>PPS</u>	
208445	30/09/2020	BROOK & MAR	ASH PTY LTD					990.0
	\$APINVCE	<u>Invoice Number</u> 30009274	<u>Payment Details</u> SURVEY PLAN INTERNAL WALLS - PIER STREET	<u>Amount</u> 990.00	<u>Discount</u>	<u>Retention</u>	<u>PPS</u>	
208446	30/09/2020	CTI5 PTY LTD						2,725.4
	\$APINVCE	<u>Invoice Number</u> 01068965	<u>Payment Details</u> TICKET MACHINE (APM) AUDIT FEES 2020-21	<u>Amount</u> 2,781.11	<u>Discount</u> 55.62 55.62	<u>Retention</u>	<u>PPS</u>	



From Period	3 To Peri	iod 3	From Date 1/09/2020 To Date 30/09/2020				Сіту	of Perth
Cheque/EFT Number	Payment Date	Payee					Pa	yment Amount
208447	30/09/2020	AUSTREND IN	TERNATIONAL PTY LTD.					976.80
	\$APINVCE	<u>Invoice Number</u> 65553017	Payment Details STORES STOCK	<u>Amount</u> 976.80	<u>Discount</u>	<u>Retention</u>	<u>PPS</u>	
208448	30/09/2020	BIDFOOD WA	PTY LTD					889.88
	\$APINVCE \$APINVCE	<u>Invoice Number</u> 150342506.PER 150332424.PER	<u>Payment Details</u> CATERING SUPPLIES FOR CITIPLACE COMMUNIT CATERING SUPPLIES FOR CITIPLACE COMMUNIT	<u>Amount</u> 831.26 58.62	<u>Discount</u>	<u>Retention</u>	<u>PPS</u>	
208449	30/09/2020	NESPRESSO						461.00
	\$APINVCE	<u>Invoice Number</u> 35228050	<u>Payment Details</u> COFFEE SUPPLIES - LEVEL 8	<u>Amount</u> 461.00	<u>Discount</u>	<u>Retention</u>	<u>PPS</u>	
208450	30/09/2020	ROSMECH SAL	ES AND SERVICE PTY LTD					1,042.46
	\$APINVCE	<u>Invoice Number</u> 105977	<u>Payment Details</u> REPLACEMENT SUCTION SNORKEL HOSE, SEAL S	<u>Amount</u> 1,042.46	<u>Discount</u>	<u>Retention</u>	<u>PPS</u>	
208451	30/09/2020	WESTBOOKS						757.32
	\$APINVCE	<u>Invoice Number</u> 316460	Payment Details ASSORTED CHILDREN'S LIBRARY STOCK	<u>Amount</u> 757.32	<u>Discount</u>	<u>Retention</u>	<u>PPS</u>	
208452	30/09/2020	PARAMOUNT I	BUSINESS SUPPLIES					476.30
	\$APINVCE	<u>Invoice Number</u> 00011054	<u>Payment Details</u> LAMINATING POUCHES FOR PARKING PERMITS	<u>Amount</u> 476.30	<u>Discount</u>	<u>Retention</u>	<u>PPS</u>	
208453	30/09/2020	GLOBAL AUTO	DCOAT PTY LTD					1,237.23
	\$APINVCE \$APINVCE	Invoice Number SINV391938 SINV391946	Payment Details SUPPLY OF 1 X BOX ATS VELCRO DISC 6H 80G SUPPLY OF 1 X DUST EXTR.55LT +1 INT HOS	<u>Amount</u> 82.23 1,155.00	<u>Discount</u>	<u>Retention</u>	<u>PPS</u>	



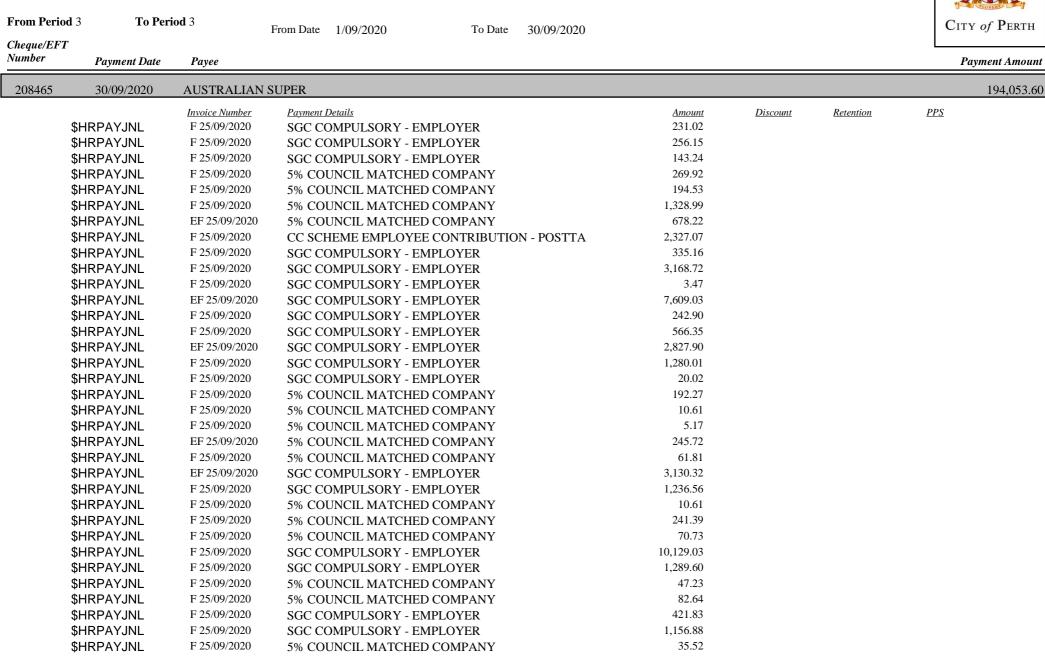
From Perio	d 3 To Peri	iod 3	From Date 1/09/2020 To Date 30/09/2020				C	ITY of PERTH
Cheque/EFT Number	Payment Date	Payee						Payment Amount
208454	30/09/2020	MAJESTIC PLU	JMBING					3,739.36
	\$APINVCE \$APINVCE \$APINVCE \$APINVCE \$APINVCE \$APINVCE \$APINVCE \$APINVCE	<u>Invoice Number</u> 238116 238061 237970 238026 238048 238164 238164 238140 238087	Payment Details VARIOUS SITES - UNPLANNED PLUMBING MAINT VARIOUS SITES - UNPLANNED PLUMBING MAINT	<u>Amount</u> 565.57 230.34 1,462.55 87.40 515.35 87.40 453.20 151.75	<u>Discount</u>	<u>Retention</u>	<u>PPS</u>	
	\$APINVCE \$APINVCE	238165 237947	VARIOUS SITES - UNPLANNED PLUMBING MAINT VARIOUS SITES - UNPLANNED PLUMBING MAINT VARIOUS SITES - UNPLANNED PLUMBING MAINT	98.40 87.40				
208455	30/09/2020	ATOM SUPPLY	7					1,981.06
	\$APINVCE \$APINVCE \$APINVCE \$APINVCE	<u>Invoice Number</u> P2109658 P2109402 P2109735 P2109330	Payment Details CONTAINER DEPOSIT SCHEME STORES STOCK ORDER AMENDED CHANGING STORES STOCK ORDER AMENDED CHANGING STORES STOCK ORDER AMENDED CHANGING	<u>Amount</u> 40.24 1,636.80 237.80 66.22	<u>Discount</u>	<u>Retention</u>	<u>PPS</u>	
208456	30/09/2020	AUTO EXTRA						450.00
	\$APINVCE	<u>Invoice Number</u> I247028	<u>Payment Details</u> SPECIAL BRACKET TO LOCK IN SHOVELS FOR A	<u>Amount</u> 450.00	<u>Discount</u>	<u>Retention</u>	<u>PPS</u>	
208457	30/09/2020	ACCESS BRICK	KPAVING CO					17,949.64
	\$APINVCE \$APINVCE	<u>Invoice Number</u> 00110923 00110924	Payment Details BLANKET ORDER FOR ACCESS BRICK PAVING AS BLANKET ORDER FOR ACCESS BRICK PAVING AS	<u>Amount</u> 5,640.69 12,308.95	<u>Discount</u>	<u>Retention</u>	<u>PPS</u>	
208458	30/09/2020	SUNNY INDUS	TRIAL BRUSHWARE					1,749.10
	\$APINVCE	<u>Invoice Number</u> 00022321	Payment Details BRUSHES FOR ALL LARGE ROAD SWEEPERS AND	<u>Amount</u> 1,749.10	<u>Discount</u>	<u>Retention</u>	<u>PPS</u>	



From Period	3 To Per	iod 3	From Date 1/09/2020 To Date 30/09/2020					TY of Perth
Cheque/EFT Number	Payment Date	Payee						Payment Amount
208459	30/09/2020	EOS ELECTR	ICAL					21,936.70
	\$APINVCE \$APINVCE \$APINVCE \$APINVCE \$APINVCE	<u>Invoice Number</u> 00013470 00013498 00013506 00013504 00013465	Payment Details ELECTRICAL MAINTENANCE OF STREET LIGHTS ELECTRICAL MAINTENANCE OF STREET LIGHTS EXISTING CHRISTMAS DECORATIONS INSPECTIO CHRISTMAS DECORATIONS RENEWAL -STRIP OFF GENERIC STREET BANNER INSTALLATION	<u>Amount</u> 1,553.93 869.00 16,647.13 478.50 2,388.14	<u>Discount</u>	<u>Retention</u>	<u>PPS</u>	
208460	30/09/2020	DRAINFLOW	SERVICES PTY LTD					10,161.92
:	\$APINVCE \$APINVCE \$APINVCE	<u>Invoice Number</u> 00005877 00006052 00005876	<u>Payment Details</u> PIT COVER REPLACEMENTS VARIOUS LOCATIONS FORREST PLACE LOADING DOCK - GULLY PIT A PIT COVER REPLACEMENTS VARIOUS LOCATIONS	<u>Amount</u> 4,372.92 1,591.00 4.372.92	<u>Discount</u> 31.82	<u>Retention</u>	<u>PPS</u>	
·	ΦΑΡΙΝVCE	00003870	PH COVER REPLACEMENTS VARIOUS LOCATIONS	4,572.92	31.82			
208461	30/09/2020	JAMES BENN	ETT PTY LTD					1,719.00
	\$APINVCE \$APINVCE \$APINVCE \$APINVCE \$APINVCE \$APINVCE \$APINVCE \$APINVCE \$APINVCE	Invoice Number 4729343 4729338 4729608 4729336 4729340 4729337 PSO409230 PSO409222 4729342	Payment Details LIBRARY STOCK PURCHASES OF ASSORTED BOOK LIBRARY STOCK PURCHASES OF ASSORTED BOOK ASSORTED E-BOOKS - PER AXS LIBRARY STOCK PURCHASES OF ASSORTED BOOK LIBRARY STOCK PURCHASES OF ASSORTED BOOK	Amount 498.00 51.30 222.92 45.36 342.40 221.18 29.95 24.35 283.54	<u>Discount</u>	<u>Retention</u>	<u>PPS</u>	

From Perio	od 3 To Per	iod 3	From Date 1/09/2020	To Date	30/09/2020				С	TY of PERTH
Cheque/EFT Number	T Payment Date	Payee								Payment Amount
208462	30/09/2020	GILMOUR & J	JOOSTE ELECTRICAL							6,025.37
		Invoice Number	Payment Details			Amount	Discount	<u>Retention</u>	PPS	
	\$APINVCE	INV-10451	ELECTRICAL MAINTENA	NCE FOR STR	EET LIGHTI	550.00				
	\$APINVCE	INV-9514	ELECTRICAL MAINTENA	NCE FOR STR	EET LIGHTI	1,643.98				
	\$APINVCE	INV-10352	ELECTRICAL MAINTENA	NCE FOR STR	EET LIGHTI	270.09				
	\$APINVCE	INV-10302	ELECTRICAL MAINTENA	NCE FOR STR	EET LIGHTI	225.50				
	\$APINVCE	INV-10426	VARIOUS SITES - UNPLAI	NNED ELECTI	RICAL MAI	330.00				
	\$APINVCE	INV-10354	ELECTRICAL MAINTENA	NCE FOR STR	EET LIGHTI	235.81				
	\$APINVCE	INV-10239	ELECTRICAL MAINTENA	NCE FOR STR	EET LIGHTI	1,760.99				
	\$APINVCE	INV-10427	VARIOUS SITES - UNPLA	NNED ELECTI	RICAL MAI	1,009.00				
208463	30/09/2020	LIGHTSPEED	COMMUNICATIONS AUSTRA	LIA PTY LTD	T/AS					46,651.66
		Invoice Number	Payment Details			Amount	Discount	Retention	PPS	
	\$APINVCE	86918	FIBRE OPTIC CABLING TO	O THE ABERD	EEN ST C	24,601.18				
	\$APINVCE	86950	Q24000 MOORE ST CCTV	INFRASTRUC	TURE	21,812.79				
	\$APINVCE	86953	URGENT CALLOUT COP I	DEPOT DUE T	O UPS FUME	237.69				
208464	30/09/2020	CNW PTY LT	D T/AS CNW ELECTRICAL WH	OLESALE &						3,705.02
	\$APINVCE	<u>Invoice Number</u> 118369101	<u>Payment Details</u> COVID-19 - STOCK PPE SH	HOULD WE EN	NTER PHA	<u>Amount</u> 3,705.02	<u>Discount</u>	<u>Retention</u>	<u>PPS</u>	

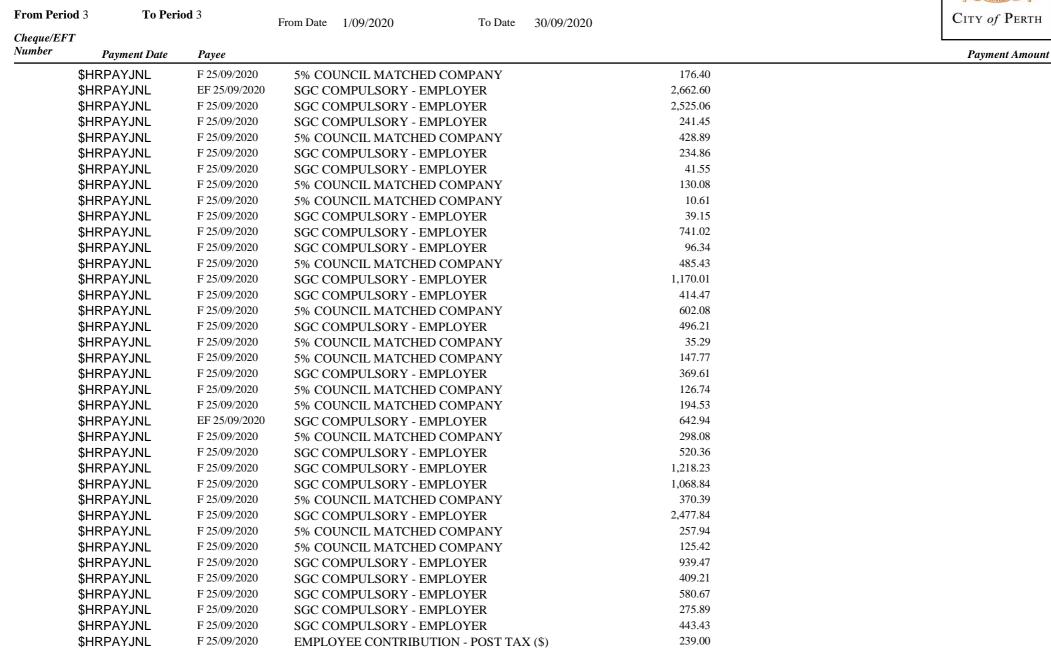








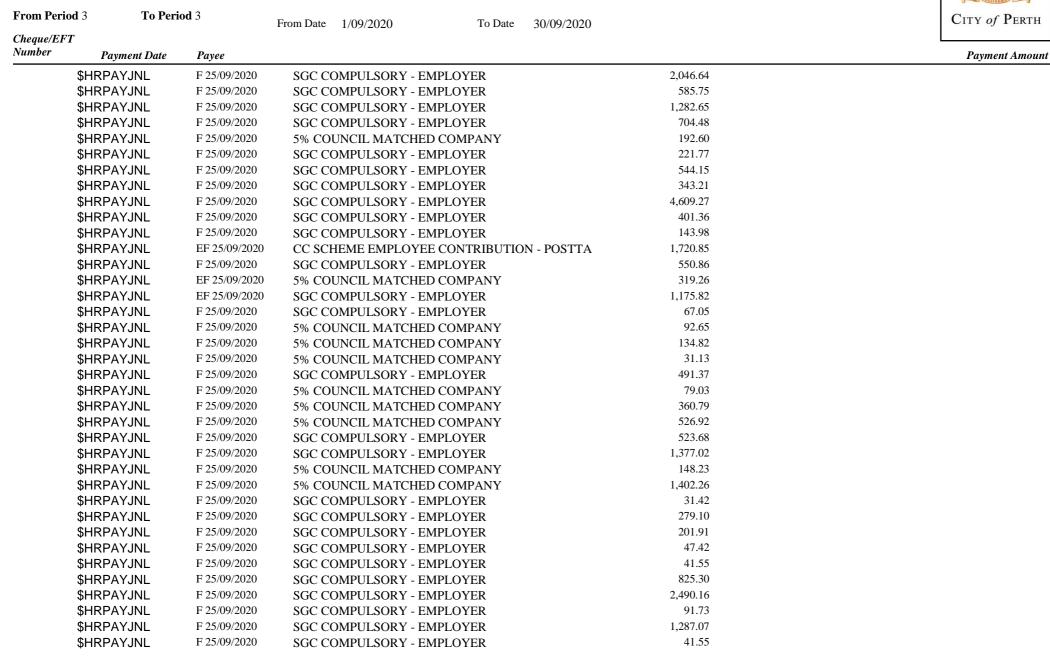




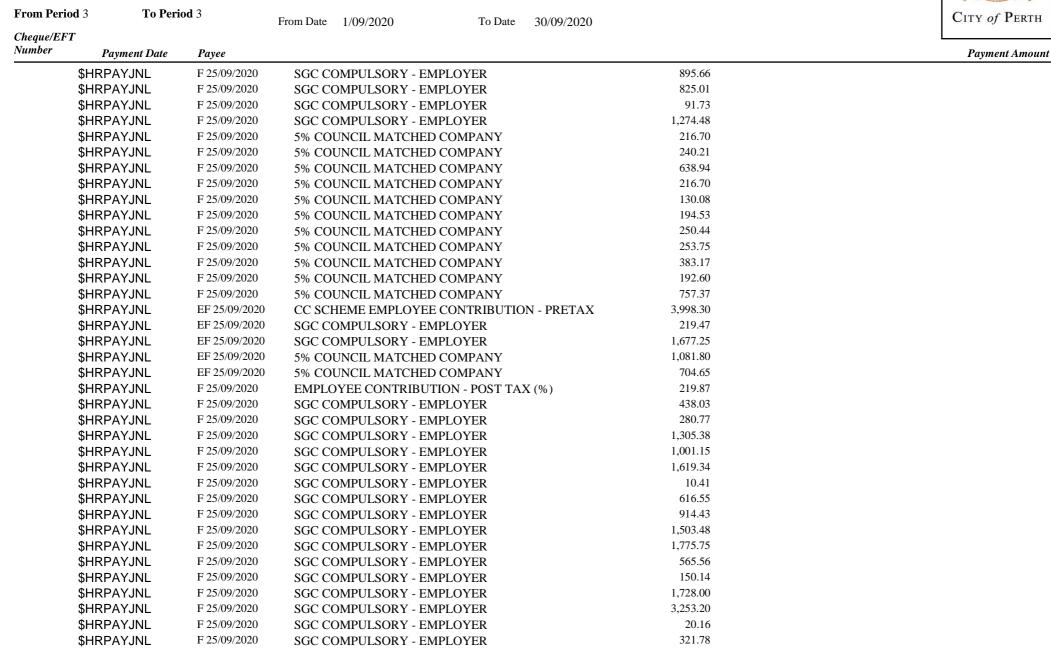














MUNICIPAL FUND

								1	PLOREAL
From Peri	od 3 To Per	iod 3	From Date 1/09/2020	To Date 30/09/2020				Сіту	of Perth
Cheque/EF									
Number	Payment Date	Payee						Pay	yment Amount
	\$HRPAYJNL	F 25/09/2020	5% COUNCIL MATCHED	COMPANY	75.39				
	\$HRPAYJNL	F 25/09/2020	5% COUNCIL MATCHED	COMPANY	3,531.88				
	\$HRPAYJNL	F 25/09/2020	5% COUNCIL MATCHED	COMPANY	10.61				
	\$HRPAYJNL	F 25/09/2020	5% COUNCIL MATCHED	COMPANY	144.83				
	\$HRPAYJNL	F 25/09/2020	5% COUNCIL MATCHED	COMPANY	147.77				
	\$HRPAYJNL	F 25/09/2020	5% COUNCIL MATCHED	COMPANY	66.94				
	\$HRPAYJNL	F 25/09/2020	5% COUNCIL MATCHED		216.70				
	\$HRPAYJNL	EF 25/09/2020	SGC COMPULSORY - EM	PLOYER	1,549.69				
	\$HRPAYJNL	EF 25/09/2020	SGC COMPULSORY - EM	PLOYER	2,637.36				
	\$HRPAYJNL	EF 25/09/2020	SGC COMPULSORY - EM	PLOYER	1,631.72				
	\$HRPAYJNL	EF 25/09/2020	5% COUNCIL MATCHED	COMPANY	299.94				
	\$HRPAYJNL	EF 25/09/2020	5% COUNCIL MATCHED	COMPANY	557.92				
	\$HRPAYJNL	EF 25/09/2020	5% COUNCIL MATCHED	COMPANY	470.99				
	\$HRPAYJNL	F 25/09/2020	5% COUNCIL MATCHED	COMPANY	20.60				
208466	30/09/2020	MCLEODS BA	RRISTERS AND SOLICITORS						2,777.77
		Invoice Number	Payment Details		<u>Amount</u>	Discount	<u>Retention</u>	<u>PPS</u>	
	\$APINVCE	115012	PERTH CONCERT HALL I	LEASE - FIONA GRGICH	1,216.75				
	\$APINVCE	115173	NEW FOOD ACT PROSEC	UTION – ARIRANG	1,561.02				
208467	30/09/2020	BLACKWOOD	OS ATKINS						100.79
		Invoice Number	Payment Details		Amount	Discount	Retention	PPS	
	\$APINVCE	PE6978XO	CONTAINER DEPOSIT SC	HEME	40.88				
	\$APINVCE	PE2738XO	STORES STOCK		59.91				
208468	30/09/2020	AUSTRALIAN	HVAC SERVICES						462.00
		Invoice Number	Payment Details		Amount	Discount	<u>Retention</u>	<u>PPS</u>	
	\$APINVCE	57822	HVAC REACTIVE MAINT	ENANCE/ QUOTED WORKS	462.00				
208469	30/09/2020	JB HI-FI GROU	JP PTY LTD T/AS JB HI-FI COI	MMERCIAL					83.00
		Invoice Number	Payment Details		<u>Amount</u>	<u>Discount</u>	<u>Retention</u>	<u>PPS</u>	
	\$APINVCE	BD0248187	4X SAMSUNG DATA CAE	BLE COMBO = \$79.80 1X	83.00				
208470	30/09/2020	WA VENUES &	& EVENTS PTY LTD						3,437.95
		<u>Invoice Number</u>	Payment Details		<u>Amount</u>	<u>Discount</u>	<u>Retention</u>	<u>PPS</u>	
	\$APINVCE	502366	POWER CHARGES - PERT	TH CONCERT HALL CAR P	3,437.95				

Me =

From Perio	od 3 To Per	riod 3	From Date 1/09/2020 To Date 30/09/2020				Сіт	Y of Perth
Cheque/EFI Number	T Payment Date	Payee					<i>P</i>	ayment Amount
208471	30/09/2020	DORMAKABA	AUSTRALIA PTY LTD					1,063.70
	\$APINVCE \$APINVCE \$APINVCE	<u>Invoice Number</u> 35WA790647 35WA790639 35WA790644	Payment Details UNPLANNED AUTODOOR MAINTENANCE FOR UNPLANNED AUTODOOR MAINTENANCE FOR UNPLANNED AUTODOOR MAINTENANCE FOR	<u>Amount</u> 295.90 515.90 251.90	<u>Discount</u>	<u>Retention</u>	<u>PPS</u>	
208472	30/09/2020	IBC DIGITAL						651.24
	\$APINVCE	<u>Invoice Number</u> 14602	Payment Details CPP WEBSITE AND MOBILE APP SUPPORT	<u>Amount</u> 651.24	<u>Discount</u>	<u>Retention</u>	<u>PPS</u>	
208473	30/09/2020	BROWNES FO	ODS OPERATIONS PTY LTD					48.64
	\$APINVCE	<u>Invoice Number</u> 15582835	Payment Details DEPOT WEEKLY MILK DELIVERY 1 JULY 2020 -	<u>Amount</u> 48.64	<u>Discount</u>	<u>Retention</u>	<u>PPS</u>	
208474	30/09/2020	ICONIC PROPI	ERTY SERVICES					277.78
	\$APINVCE	<u>Invoice Number</u> PSI011215	Payment Details CLEANING RELIEF CITIPLACE COMMUNITY CENT	<u>Amount</u> 277.78	<u>Discount</u>	<u>Retention</u>	<u>PPS</u>	
208475	30/09/2020	A E HOSKINS	& SONS					6,852.19
	\$APINVCE \$APINVCE \$APINVCE \$APINVCE \$APINVCE \$APINVCE \$APINVCE	<u>Invoice Number</u> 440204 440739 440718 440208 440207 440895 440206	Payment Details VARIOUS SITES - UNPLANNED MAINTENANCE - VARIOUS SITES - UNPLANNED MAINTENANCE -	<u>Amount</u> 111.72 1,744.83 3,164.42 130.80 92.63 1,261.06 346.73	<u>Discount</u>	<u>Retention</u>	<u>PPS</u>	
208476	30/09/2020	CSE CROSSCO	OM PTY LTD					4,262.50
	\$APINVCE \$APINVCE \$APINVCE \$APINVCE \$APINVCE \$APINVCE	<u>Invoice Number</u> 430094 430091 430098 430096 430092 430093 430095	Payment Details ANNUAL RADIO HIRE CHARGE FOR BOTH EH AND SURVEILLANCE TWO WAY AIR TIME 20-21 RANGER TWO WAY AIR TIME 20-21 CROSSCOM - 3 X RADIO RENTALS - ICITY KIO PROVISION OF TWO-WAY RADIOS - WAC DAY AN CSE CROSSCOM TWO WAY RADIO FEES - CPP OP RANGER TWO WAY AIR TIME 20-21	<u>Amount</u> 110.00 962.50 220.00 82.50 1,787.50 577.50 522.50	<u>Discount</u>	<u>Retention</u>	<u>PPS</u>	
Report Name I	[Warrant 2.rpt]		SBR	OWN	Print Date	2/10/20	Page	Number 136



From Perio Cheque/EFI		iod 3	From Date 1/09/2020 To Date	30/09/2020				С	ITY of PERTH
Number	Payment Date	Payee							Payment Amount
208477	30/09/2020	AUSTRALIAN S	SERVICES UNION						466.20
	\$HRPAYJNL \$HRPAYJNL \$HRPAYJNL	<u>Invoice Number</u> F 25/09/2020 EF 25/09/2020 F 25/09/2020	<u>Payment Details</u> AUSTRALIAN SERVICES UNION AUSTRALIAN SERVICES UNION AUSTRALIAN SERVICES UNION		<u>Amount</u> 25.90 25.90 414.40	<u>Discount</u>	<u>Retention</u>	<u>PPS</u>	
208478	30/09/2020	COLLEAGUES	NAGELS PTY LTD						6,864.00
	\$APINVCE	<u>Invoice Number</u> R45065	<u>Payment Details</u> SUPPLY OF REINO TICKETS		<u>Amount</u> 6,864.00	<u>Discount</u>	<u>Retention</u>	<u>PPS</u>	
208479	30/09/2020	AUSTRALIA PO	DST						549.50
	\$APINVCE	<u>Invoice Number</u> 1009873808	Payment Details OVER THE COUNTER TRANSACTION	FEES - RATE	<u>Amount</u> 549.50	<u>Discount</u>	<u>Retention</u>	<u>PPS</u>	
208480	30/09/2020	PAULL & WAR	NER ACCIDENT REPAIR CENTRE PERTH	РТҮ					1,037.36
	\$APINVCE	<u>Invoice Number</u> 26552	<u>Payment Details</u> BUMPER REPAIRS TO A VEHICLE - RE	EPAIRS UN	<u>Amount</u> 1,037.36	<u>Discount</u>	<u>Retention</u>	<u>PPS</u>	
208481	30/09/2020	WESTERN MET	ROPOLITAN REGIONAL COUNCIL						79.64
	\$APINVCE	<u>Invoice Number</u> M-2009304	<u>Payment Details</u> GREEN WASTE TIPPING FEES 20/21		<u>Amount</u> 79.64	<u>Discount</u>	<u>Retention</u>	<u>PPS</u>	
208482	30/09/2020	VIP SECURITY	INDUSTRIES PTY LTD T/AS THREAT						66.00
	\$APINVCE	<u>Invoice Number</u> V00202798	<u>Payment Details</u> MONITORING OF ALARM SYSTEM FO	R THE LIBRA	<u>Amount</u> 66.00	<u>Discount</u>	<u>Retention</u>	<u>PPS</u>	
208483	30/09/2020	WRC MECHAN	ICAL WA						2,171.95
	\$APINVCE	<u>Invoice Number</u> 3988	Payment Details NEW COMPRESSOR FOR FOREST CHA	SE	<u>Amount</u> 2,171.95	<u>Discount</u>	<u>Retention</u>	<u>PPS</u>	
208484	30/09/2020	CV CHECK LTE)						179.60
	\$APINVCE \$APINVCE \$APINVCE \$APINVCE	<u>Invoice Number</u> 2009180401622 2009180401446 2009180401441 2009180401349	Payment Details POLICE CHECK FOR RECRUITMENT POLICE CHECK FOR RECRUITMENT POLICE CHECK FOR RECRUITMENT POLICE CHECK FOR RECRUITMENT		<u>Amount</u> 44.90 44.90 44.90 44.90	<u>Discount</u>	<u>Retention</u>	<u>PPS</u>	



Payment	Details by Iı	nvoice	MUNICIPAL FUND				¥	T
From Period 3	3 To Peri	iod 3	From Date 1/09/2020 To Date 30/09/2020				Сіт	r of Perth
Cheque/EFT Number	Payment Date	Payee					Pa	yment Amount
208485	30/09/2020	FLEETCARE PT	TY LTD					16,756.69
\$/	APINVCE	<u>Invoice Number</u> 643735	<u>Payment Details</u> FUEL AUG 2020 FLEETCARE	<u>Amount</u> 16,756.69	<u>Discount</u>	<u>Retention</u>	<u>PPS</u>	
208486	30/09/2020	THE TRUSTEE	FOR THE SWIFT FLOW UNIT TRUST					8,424.90
\$/	APINVCE	<u>Invoice Number</u> 10277	<u>Payment Details</u> REGAL PLACE CAR PARK - ROOFING & GUTTER	<u>Amount</u> 8,424.90	<u>Discount</u>	<u>Retention</u>	<u>PPS</u>	
208487	30/09/2020	DEPARTMENT	OF PLANNING, LANDS AND HERITAGE					10,486.00
\$/	APINVCE	<u>Invoice Number</u> 230920	<u>Payment Details</u> TRANSFER OF DAPS 141 ST GEORGE'S TCE	<u>Amount</u> 10,486.00	<u>Discount</u>	<u>Retention</u>	<u>PPS</u>	
208488	30/09/2020	WINC AUSTRA	LIA PTY PTD					3,724.41
\$, \$, \$, \$, \$, \$, \$, \$, \$, \$, \$, \$, \$, \$	APINVCE APINVCE APINVCE APINVCE APINVCE APINVCE APINVCE APINVCE APINVCE APINVCE APINVCE APINVCE APINVCE APINVCE APINVCE	Invoice Number 9033793029 9033787118 9033830480 9033777680 9033777681 9033777681 9033789065 9033706477 9033832522 9033806623 9033832519 9033780204 9033831588 9033789851 9033789851	Payment Details DEPOT CATERING, CLEANING & STATIONERY SU ICT SERVICES UNIT - BLANKET ORDER FOR ST DEPOT CATERING, CLEANING & STATIONERY SU CONTAINER DEPOSIT SCHEME OFFICE SUPPLIES STORES STOCK CONTAINER DEPOSIT SCHEME OFFICE SUPPLIES STATIONERY SUPPLIES, NON GST FOOD SUPPLI STATIONERY SUPPLIES FOR LEVEL 1 2021 DIARIES - L4 - ISA UNIT AND GM OFFI AMENDMENT CREATED ON 11-AUG-2020 AMOUNT STATIONERY AND KITCHEN SUPPLIES - LEVEL STATIONERY ORDER FOR GOVERNANCE UNIT 20/21 STATIONERY AND OFFICE SUPPLIES - G STATIONERY SUPPLIES, NON GST FOOD SUPPLI CEO ALLIANCE STATIONERY 2020-21	$\begin{array}{r} \underline{Amount}\\ 212.92\\ 281.26\\ 48.73\\ 249.00\\ 763.40\\ 249.00\\ 123.64\\ 6.89\\ 471.22\\ 309.10\\ 471.55\\ 16.63\\ 156.16\\ 66.34\\ 298.57\end{array}$	<u>Discount</u>	<u>Retention</u>	<u>PPS</u>	
208489	30/09/2020	MICROSOFT PT	TY LTD					154,748.00
\$/	APINVCE	<u>Invoice Number</u> 9899173946	Payment Details MICROSOFT PREMIER SUPPORT RENEWAL 12/09/	<u>Amount</u> 154,748.00	<u>Discount</u>	<u>Retention</u>	<u>PPS</u>	
208490	30/09/2020	JLL PUBLIC SE	CTOR VALUATIONS PTY LTD					32,340.00
\$/	APINVCE	<u>Invoice Number</u> AU003-0173980	Payment Details DESKTOP VALUES FOR 2020 REVALUATION OF T	<u>Amount</u> 32,340.00	<u>Discount</u>	<u>Retention</u>	<u>PPS</u>	
Report Name [Wa	urrant 2.rpt]		SBR	ROWN	Print Date	2/10/20	Page 1	Number 138

Paymen	nt Details by In	nvoice	MUNICIPAL FUND				Ŵ	ŦX
From Period	d 3 To Per	iod 3	From Date 1/09/2020 To Date 30/09/2020				Сіту	of Perth
Cheque/EFT Number	Payment Date	Payee					Pa	yment Amount
208491	30/09/2020	GEOGRAFIA P	TY LTD					22,000.00
	\$APINVCE	<u>Invoice Number</u> INV-0854	Payment Details RENEWAL OF SPENDMAPP SUBSCRIPTION FOR 12	<u>Amount</u> 22,000.00	<u>Discount</u>	<u>Retention</u>	<u>PPS</u>	
208492	30/09/2020	WINDOW WIP	ERS					363.00
	\$APINVCE	<u>Invoice Number</u> WW24014	<u>Payment Details</u> VARIOUS SITES -WINDOW CLEANING - 2020/21	<u>Amount</u> 363.00	<u>Discount</u>	<u>Retention</u>	<u>PPS</u>	
208493	30/09/2020	URBANSTONE						25,697.69
	\$APINVCE \$APINVCE \$APINVCE	<u>Invoice Number</u> 15631727 15629626 15630755	<u>Payment Details</u> INFRASTRUCTURE & ASSETS MATERIAL REQUIRE INFRASTRUCTURE & ASSETS MATERIAL REQUIRE INFRASTRUCTURE & ASSETS MATERIAL REQUIRE	<u>Amount</u> 8,669.69 8,514.00 8,514.00	<u>Discount</u>	<u>Retention</u>	<u>PPS</u>	
208494	30/09/2020	ESSENTIAL FI	RE SERVICES PTY LTD					2,981.00
	\$APINVCE	<u>Invoice Number</u> 67121SM	<u>Payment Details</u> STATE LIBRARY DESIGN & INSTALL BLOCK PLA	<u>Amount</u> 2,981.00	<u>Discount</u>	<u>Retention</u>	<u>PPS</u>	
208495	30/09/2020	HOBAN RECR	UITMENT					10,407.93
	\$APINVCE \$APINVCE	<u>Invoice Number</u> H47863 H47864	<u>Payment Details</u> HOBAN - LABOUR HIRE 20/21 TRADE ASSISTANT FOR DEPOT WORKSHOP JESSI	<u>Amount</u> 8,322.62 2,085.31	<u>Discount</u>	<u>Retention</u>	<u>PPS</u>	
208496	30/09/2020	ENVIRO INFRA	ASTRUCTURE PTY LTD					1,160.52
	\$APINVCE	<u>Invoice Number</u> 5897	<u>Payment Details</u> TO FABRICATE 33 X NEW BRACKETS FOR THE G	<u>Amount</u> 1,160.52	<u>Discount</u>	<u>Retention</u>	<u>PPS</u>	
208497	30/09/2020	SENSEI PRODU	JCTIVITY PTY LTD T/AS SENSEI PROJECT					41,360.00
	\$APINVCE	<u>Invoice Number</u> 3610	<u>Payment Details</u> SENSEI ANNUAL SUBSCRIPTION 1/9/20 TO 30/	<u>Amount</u> 41,360.00	<u>Discount</u>	<u>Retention</u>	<u>PPS</u>	
208498	30/09/2020	LENARA NOM	INEES PTY LTD T/AS PERTH NEWS DELIVERY					265.60
	\$APINVCE \$APINVCE \$APINVCE \$APINVCE	<u>Invoice Number</u> 30137 30076 30124 30091	<u>Payment Details</u> LENARA NOMINEES P/L - PERTH NEWS DELIVER NEWSPAPERS - LEVEL 4, COUNCIL HOUSE NEWSPAPERS - LEVEL 2 THE WEST SUBSCRIPTION - CEO OFFICE	<u>Amount</u> 45.50 93.10 67.90 59.10	<u>Discount</u>	<u>Retention</u>	<u>PPS</u>	
Report Name []	Warrant 2.rpt]		(R)	ROWN	Print Date	2/10/20	Page N	lumber 139

From Period Cheque/EFT Number			From Date 1/09/2020	To Date 30/09	9/2020				~ 5000 AU	Y of PERTH
	Payment Date	Payee							P	ayment Amount
208499	30/09/2020	EASY ACCESS	SCAFFOLDING PTY LTD T/AS	THE HOSE						1,126.00
	\$APINVCE	<u>Invoice Number</u> THM-755	<u>Payment Details</u> H/P WATER HOSES TO CLE	AN PERTH CITY S	TRE	<u>Amount</u> 1,126.00	<u>Discount</u>	<u>Retention</u>	<u>PPS</u>	
208500	30/09/2020	CHEVRON AUS	STRALIA DOWNSTREAM FUEL	S PTY LTD						11,546.73
	\$APINVCE \$APINVCE	<u>Invoice Number</u> ASIP1541763 ASIP1541764	<u>Payment Details</u> DEPOT FUEL STOCK SUPPLY & DELIVERY OF B	ULK FUEL TO CIT	ΥO	<u>Amount</u> 4,930.56 6,616.17	<u>Discount</u>	<u>Retention</u>	<u>PPS</u>	
208501	30/09/2020	TSTEE GREEN	F/TRUST & TSTEE HOOD F/TR	UST T/A OFFICE						145.08
	\$APINVCE	<u>Invoice Number</u> 138253	<u>Payment Details</u> MILK SUPPLIES LEVEL 6 K	ITCHEN		<u>Amount</u> 145.08	<u>Discount</u>	<u>Retention</u>	<u>PPS</u>	
208502	30/09/2020	DULUXGROUP	(AUSTRALIA)PTY LTD T/AS D	ULUX						953.19
999	\$APCREDT \$APCREDT \$APINVCE \$APINVCE \$APINVCE \$APINVCE	<u>Invoice Number</u> 04-0301571 04-0301571 WC04-0131533 WC04-0313697 WC04-0314007 WC04-0312043	<u>Payment Details</u> INVOICE WC04-0300584 INVOICE WC04-0300584 STORES STOCK STORES STOCK PAINT AND HARDWARE SU PAINT AND HARDWARE SU			<u>Amount</u> 230.60 (230.60) 366.64 198.72 304.02 83.81	<u>Discount</u>	<u>Retention</u>	<u>PPS</u>	
208503	30/09/2020	DIRECT MEMO	ORY ACCESS PTY LTD							946.00
	\$APINVCE	<u>Invoice Number</u> 01504602	<u>Payment Details</u> ATDEC TELEHOOK FOR MO	ONITORING SCREE	ENS	<u>Amount</u> 946.00	<u>Discount</u>	<u>Retention</u>	<u>PPS</u>	
208504	30/09/2020	CMAK TECHNO	OLOGIES PTY LTD T.AS CMA	KTECH						10,548.65
	\$APINVCE	<u>Invoice Number</u> INV-0399	Payment Details PUBLIC ADDRESS SYSTEM	[<u>Amount</u> 10,548.65	<u>Discount</u>	<u>Retention</u>	<u>PPS</u>	
208505	30/09/2020	J.H. FLUID TRA	ANSFER SOLUTIONS PTY LTD	T/AS PIRTEK						890.30
	\$APINVCE \$APINVCE	<u>Invoice Number</u> ML-T00035999 ML-T00036000	<u>Payment Details</u> HYDRAULIC HOSES FOR N HYDRAULIC HOSES FOR N			<u>Amount</u> 330.45 559.85	<u>Discount</u>	<u>Retention</u>	<u>PPS</u>	



MUNICIPAL FUND

From Period Cheque/EFT		iod 3	From Date 1/09/2020 To Date 30/09/2020				e Cr	TY of Perth
Number	Payment Date	Payee						Payment Amount
208506	30/09/2020	DATACOM SY	STEMS (AU) PTY LTD					1,746.53
	\$APINVCE	<u>Invoice Number</u> INV986837	<u>Payment Details</u> FLEXERA MANAGED SERVICE - SOFTWARE REGIS	<u>Amount</u> 1,746.53	<u>Discount</u>	<u>Retention</u>	<u>PPS</u>	
208507	30/09/2020	THE GRIFFITH	I FAMILY TRUST T/AS SUPERSTOCK SERVICES					50.40
	\$APINVCE	<u>Invoice Number</u> 40426426	<u>Payment Details</u> FRUIT JUICE AND DAIRY PRODUCTS FOR THE C	<u>Amount</u> 50.40	<u>Discount</u>	<u>Retention</u>	<u>PPS</u>	
208508	30/09/2020	MARDIE LOUI	ISE ROSICH T/AS MARDIE & CO					35,035.00
	\$APINVCE \$APINVCE	<u>Invoice Number</u> 1150 1148	<u>Payment Details</u> COLOUR INSTALLATIONS MALLS AND FC COLOUR INSTALLATIONS MALLS AND FC	<u>Amount</u> 17,035.00 18,000.00	<u>Discount</u>	<u>Retention</u>	<u>PPS</u>	
208509	30/09/2020	BIG ISSUE IN A	AUSTRALIA LIMITED T/AS THE BIG ISSUE					3,361.95
	\$APINVCE \$APINVCE	<u>Invoice Number</u> 00022300 00022315	<u>Payment Details</u> SALE OF BIG ISSUE MAGAZINE SALE OF BIG ISSUE MAGAZINE	<u>Amount</u> 1,791.45 1,570.50	<u>Discount</u>	<u>Retention</u>	<u>PPS</u>	
208510	30/09/2020	SELECT FRESI	H PTY LTD					280.46
	\$APINVCE \$APINVCE \$APINVCE	<u>Invoice Number</u> 280347 281394 281121	<u>Payment Details</u> FRUIT AND VEGETABLES FRUIT AND VEGETABLES FRUIT AND VEG FOR CHILD CARE	<u>Amount</u> 48.00 46.65 185.81	<u>Discount</u>	<u>Retention</u>	<u>PPS</u>	
208511	30/09/2020	ACCESS ICON	PTY LTD T/AS CASCADA GROUP					1,195.70
	\$APINVCE \$APINVCE	<u>Invoice Number</u> 10464 10429	<u>Payment Details</u> SUPPLY OF TRAFFIC MANAGEMENT FOR LORD ST SUPPLY OF 1 X COVER WAVE GRATE 1200X1200	<u>Amount</u> 660.00 535.70	<u>Discount</u>	<u>Retention</u>	<u>PPS</u>	
208512	30/09/2020	THE TRUSTEE	FOR THE QUITO PTY LTD T/AS BENARA					440.00
	\$APINVCE	<u>Invoice Number</u> 235990	<u>Payment Details</u> TREE PROCUREMENT - HAY ST AND IRWIN ST	<u>Amount</u> 440.00	<u>Discount</u>	<u>Retention</u>	<u>PPS</u>	
208513	30/09/2020	BIO SURFACE	S PTY LTD					4,582.07
:	\$APINVCE	<u>Invoice Number</u> INV-0716	Payment Details COVID-19 PHASE 2 EMERGENCY STOCK	<u>Amount</u> 4,582.07	<u>Discount</u>	<u>Retention</u>	<u>PPS</u>	

VIIV

From Perio Cheque/EFT		iod 3 F	From Date 1/09/2020 To Date 30/09/2020				Сіту	of Perth
Number	Payment Date	Payee					Pa	yment Amount
208514	30/09/2020	SAI GLOBAL AU	JSTRALIA PTY LTD					16,878.14
	\$APINVCE	<u>Invoice Number</u> SAIG1IS-106652	Payment Details SAI GLOBAL SUBSCRIPTION RENEWAL 2020/21	<u>Amount</u> 16,878.14	<u>Discount</u>	<u>Retention</u>	<u>PPS</u>	
208515	30/09/2020	ANGELO ROSSA	RIO VERSACE T/AS PERTH TERRAZZO &					10,619.40
	\$APINVCE	<u>Invoice Number</u> 31	Payment Details CREATION OF NEW COMMEMORATIVE PLAQUES	<u>Amount</u> 10,619.40	<u>Discount</u>	<u>Retention</u>	<u>PPS</u>	
208516	30/09/2020	OLIVIA JANE BI	EUKES T/AS RUSTIC, WHITE & WOOD					2,427.00
	\$APINVCE	<u>Invoice Number</u> 0046	Payment Details VOLUNTEER ANNUAL APPRECIATION GIFTS - 20	<u>Amount</u> 2,427.00	<u>Discount</u>	<u>Retention</u>	<u>PPS</u>	
208517	30/09/2020	THE TRUSTEE F	OR CORNERSTONE LEGAL TRUST T/AS					2,164.75
	\$APINVCE	<u>Invoice Number</u> 17513	Payment Details ALTOS KEBAB HOUSE - FOOD ACT PROSECUTION	<u>Amount</u> 2,164.75	<u>Discount</u>	<u>Retention</u>	<u>PPS</u>	
208518	30/09/2020	ESCAPE THIS PT	TY LTD					5,500.00
	\$APINVCE	<u>Invoice Number</u> INV-0554	Payment Details COORDINATOR - ALLIANCE MANAGER - GENERAL	<u>Amount</u> 5,500.00	<u>Discount</u>	<u>Retention</u>	<u>PPS</u>	
208519	30/09/2020	CHARLES ROSS	JOHNSON					19,920.00
	\$APINVCE	<u>Invoice Number</u> P200013	Payment Details PLANNING AND ECONOMIC DEVELOPMENT	<u>Amount</u> 19,920.00	<u>Discount</u>	<u>Retention</u>	<u>PPS</u>	
208520	30/09/2020	ESTRIN SAUL L	AWYERS PTY LTD T/AS ESTRIN SAUL					7,800.00
	\$APINVCE	<u>Invoice Number</u> 7788	Payment Details MIGRATION CONSULTATION FEES FOR THE VISA	<u>Amount</u> 7,800.00	<u>Discount</u>	<u>Retention</u>	<u>PPS</u>	
208521	30/09/2020	BLUE COLLAR I	PEOPLE					19,720.64
	\$APINVCE \$APINVCE \$APINVCE	<u>Invoice Number</u> 00148952 00148950 00148951	Payment Details HIRE OF BLUE COLLAR CARPENTER FOR 4 WEEK LABOUR HIRE NIGHTSHIFT WE 16/9/20 WAC LABOUR COSTS DAY 7/9/20 TO 13/9/20	<u>Amount</u> 2,105.60 7,695.15 9,919.89	<u>Discount</u>	<u>Retention</u>	<u>PPS</u>	
208522	30/09/2020	BOFFINS BOOK	SHOP PTY LTD					254.64
	\$APINVCE	Invoice Number INV0138035	<u>Payment Details</u> LIBRARY STOCK - ASSORTED JUNIOR BOOKS	<u>Amount</u> 254.64	<u>Discount</u>	<u>Retention</u>	<u>PPS</u>	
Report Name	[Warrant 2.rpt]		St.	BROWN	Print Date	2/10/20	Page N	umber 142



From Perio Cheque/EF2		iod 3	From Date 1/09/2020 To Date 30/09/2020				С	ITY of PERTH
Number	Payment Date	Payee						Payment Amount
208523	30/09/2020	BUNNINGS BUI	ILDING SUPPLIES P/L					121.94
	\$APINVCE \$APINVCE \$APINVCE	<u>Invoice Number</u> 2404/01280410 2404/01374797 2404/01280416	Payment Details THREADED ROD TO MAKE ADJUSTABLE LEGS FOR SUPPLY OF 1 X DIGGERS 1L PARAFFIN OIL THREADED ROD TO MAKE ADJUSTABLE LEGS FOR	<u>Amount</u> 88.44 29.18 4.32	<u>Discount</u>	<u>Retention</u>	<u>PPS</u>	
208524	30/09/2020	CABCHARGE A	USTRALIA PTY LTD					493.36
	\$APINVCE \$APINVCE	<u>Invoice Number</u> 25079624P2009 25079536P2008	Payment Details CABCHARGE FOR ABORIGINAL ENGAGEMENT & CABCHARGEACC. 25079536 CITIZENSHIP - SAF	<u>Amount</u> 395.13 98.23	<u>Discount</u>	<u>Retention</u>	<u>PPS</u>	
208525	30/09/2020	CENTRAL CITY	MEDICAL CENTRE					151.30
	\$APINVCE	<u>Invoice Number</u> 0851912	Payment Details HEP A & B VACCINATIONS FOR PARKING OFFIC	<u>Amount</u> 151.30	<u>Discount</u>	<u>Retention</u>	<u>PPS</u>	
208526	30/09/2020	CFMEU MINING	G & ENERGY DIVISION					288.00
	\$HRPAYJNL \$HRPAYJNL	<u>Invoice Number</u> EF 25/09/2020 F 25/09/2020	<u>Payment Details</u> CFMEU CFMEU	<u>Amount</u> 256.00 32.00	<u>Discount</u>	<u>Retention</u>	<u>PPS</u>	
208527	30/09/2020	CHILD SUPPOR	TAGENCY					1,957.24
	\$HRPAYJNL \$HRPAYJNL	<u>Invoice Number</u> F 25/09/2020 EF 25/09/2020	<u>Payment Details</u> ATO CHILD SUPPORT AGENCY ATO CHILD SUPPORT AGENCY	<u>Amount</u> 693.05 1,264.19	<u>Discount</u>	<u>Retention</u>	<u>PPS</u>	
208528	30/09/2020	CITY OF PERTH	I STAFF SOCIAL CLUB					854.00
	\$HRPAYJNL \$HRPAYJNL \$HRPAYJNL	<u>Invoice Number</u> EF 25/09/2020 F 25/09/2020 F 25/09/2020	Payment Details SOCIAL CLUB SOCIAL CLUB SOCIAL CLUB	<u>Amount</u> 21.00 826.00 7.00	<u>Discount</u>	<u>Retention</u>	<u>PPS</u>	
208529	30/09/2020	CLASSIC TREE	SERVICES					3,746.57
	\$APINVCE	<u>Invoice Number</u> INV-32432	<u>Payment Details</u> STREET TREE PRUNING, REMOVAL AND ARBORIC	<u>Amount</u> 3,746.57	<u>Discount</u>	<u>Retention</u>	<u>PPS</u>	



From Perio Cheque/EF Number		iod 3 Payee	From Date 1/09/2020 To Date 30/09/2020					TY of Perth
208530	30/09/2020		BUTCHERING UNIT TRUST T/AS DARDANUP					1,561.83
200330	\$APINVCE \$APINVCE \$APINVCE	<u>Invoice Number</u> BL540628 BL540314 BL540041	Payment Details DARDANUP MEATS DARDANUP MEATS DARDANUP MEATS DARDANUP MEATS	<u>Amount</u> 516.20 310.04 735.59	<u>Discount</u>	<u>Retention</u>	<u>PPS</u>	1,501.05
208531	30/09/2020	ELLENBY TRI	EE FARM					4,055.05
	\$APINVCE	<u>Invoice Number</u> 26325	Payment Details WELLINGTON SQUARE ENHANCEMENT - TREES PR	<u>Amount</u> 4,055.05	<u>Discount</u>	<u>Retention</u>	<u>PPS</u>	
208532	30/09/2020	ELLIOTTS IRF	RIGATION PTY LTD					2,545.40
	\$APINVCE	<u>Invoice Number</u> B19294	Payment Details OZONE RESERVE GROUNDWATER FILTRATION	<u>Amount</u> 2,545.40	<u>Discount</u>	<u>Retention</u>	<u>PPS</u>	
208533	30/09/2020	FARINOSI & S	SONS PTY LTD					266.28
	\$APINVCE \$APINVCE \$APINVCE \$APINVCE	<u>Invoice Number</u> 10976628 10976339 10976477 10976653	Payment Details SUPPLY OF 1 X SCREW EXTRACTOR SET 4 X VA SUPPLY OF 2 X THEX 12-11 X 65 T17 SCREW SUPPLY1 X BOX OF MUNGO BOLTS GAL VARIOUS SITES - UNPLANNED MAINTENANCE -	<u>Amount</u> 185.67 26.90 11.76 41.95	<u>Discount</u>	<u>Retention</u>	<u>PPS</u>	
208534	30/09/2020	ELEMENT14 F	PTY LTD					46.26
	\$APINVCE	<u>Invoice Number</u> 6347262	Payment Details SUPPLY OF ELECTRONIC COMPONENTS & PARTS	<u>Amount</u> 46.26	<u>Discount</u>	<u>Retention</u>	<u>PPS</u>	
208535	30/09/2020	GEORGIOU G	ROUP PTY LTD					743,896.73
	\$APINVCE	<u>Invoice Number</u> 21CS0216	<u>Payment Details</u> EAST END REVITALISATION - CIVIL, ELECTRI	<u>Amount</u> 743,896.73	<u>Discount</u>	<u>Retention</u>	<u>PPS</u>	
208536	30/09/2020	HAYS PERSO	NNEL SERVICES (AUST) PTY LTD					1,895.83
	\$APINVCE	<u>Invoice Number</u> 9537945	Payment Details SUPPLY OF MAINTENANCE WORKER TONY	<u>Amount</u> 1,895.83	<u>Discount</u>	<u>Retention</u>	<u>PPS</u>	
208537	30/09/2020	HEALTH INSU	JRANCE FUND OF WA					201.65
	\$HRPAYJNL	<u>Invoice Number</u> F 25/09/2020	<u>Payment Details</u> HEALTH INSURANCE FUND	<u>Amount</u> 201.65	<u>Discount</u>	<u>Retention</u>	<u>PPS</u>	



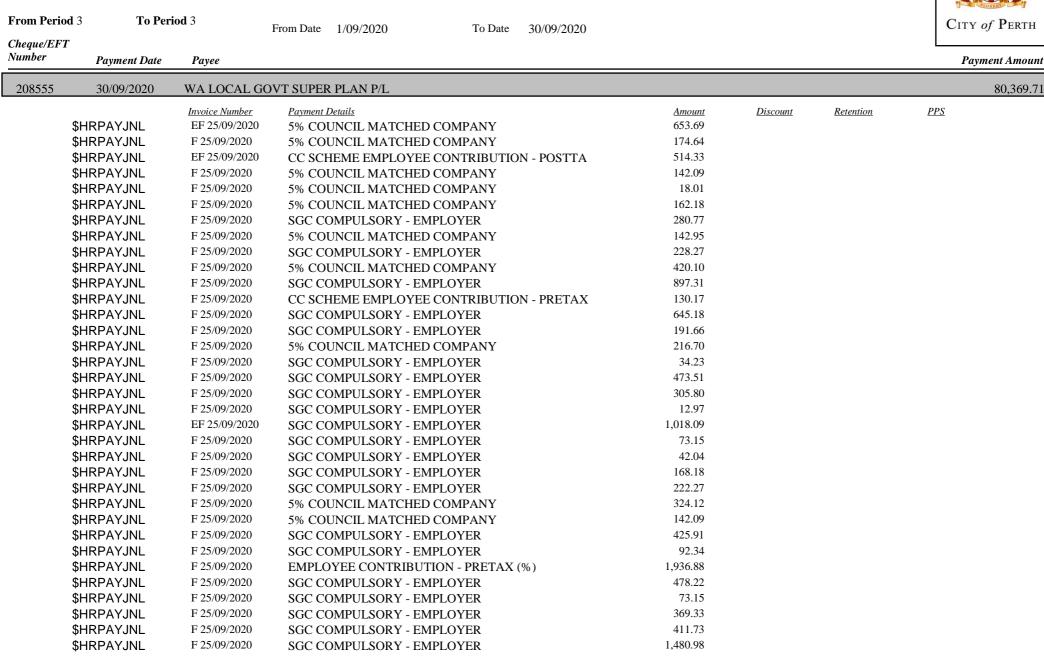
From Perio Cheque/EFT		iod 3	From Date 1/09/2020 To Date 30/09/2020				(CITY of Perth
Number	Payment Date	Payee						Payment Amount
208538	30/09/2020	HOSPITAL BE	NEFIT FUND OF WA					368.30
	\$HRPAYJNL \$HRPAYJNL	<u>Invoice Number</u> EF 25/09/2020 F 25/09/2020	<u>Payment Details</u> HOSPITAL BENEFIT FUND HOSPITAL BENEFIT FUND	<u>Amount</u> 255.70 112.60	<u>Discount</u>	<u>Retention</u>	<u>PPS</u>	
208539	30/09/2020	JONES LANG	LASALLE (WA)PTY LTD					57,366.42
	\$APINVCE	<u>Invoice Number</u> 5144886	<u>Payment Details</u> ENEX 100 RENT LOADING DOCK 14 -2020/2021	<u>Amount</u> 57,366.42	<u>Discount</u>	<u>Retention</u>	<u>PPS</u>	
208540	30/09/2020	KELYN TRAIN	NING SERVICES					3,200.00
	\$APINVCE	<u>Invoice Number</u> 00029321	Payment Details BASIC TRAFFIC MANAGEMENT TRAINING FOR AL	<u>Amount</u> 3,200.00	<u>Discount</u>	<u>Retention</u>	<u>PPS</u>	
208541	30/09/2020	LIGHT APPLIC	CATIONS					394.46
	\$APINVCE	<u>Invoice Number</u> 82573	Payment Details MCLEAN LANE 13M CABLES AND 4 PLUGS	<u>Amount</u> 394.46	<u>Discount</u>	<u>Retention</u>	<u>PPS</u>	
208542	30/09/2020	MARKETFOR	CE LTD					1,166.67
	\$APINVCE \$APINVCE \$APINVCE	<u>Invoice Number</u> 34721 34720 34719	<u>Payment Details</u> STATUTORY ADVERTISING - TENDERS 2020/21 STATUTORY ADVERTISING - TENDERS 2020/21 STATUTORY ADVERTISING - TENDERS 2020/21	<u>Amount</u> 342.69 342.69 481.29	<u>Discount</u>	<u>Retention</u>	<u>PPS</u>	
208543	30/09/2020	LGRCEU						1,271.02
	\$HRPAYJNL \$HRPAYJNL	<u>Invoice Number</u> EF 25/09/2020 F 25/09/2020	Payment Details LGRCEU LGRCEU	<u>Amount</u> 1,086.52 184.50	<u>Discount</u>	<u>Retention</u>	<u>PPS</u>	
208544	30/09/2020	PERROTT PAI	NTING					5,136.52
	\$APINVCE	<u>Invoice Number</u> SINV16763	Payment Details REFURBISHMENT OF QUEENS GARDEN GATES AS	<u>Amount</u> 5,136.52	<u>Discount</u>	<u>Retention</u>	<u>PPS</u>	
208545	30/09/2020	THE PLASTIC	DISPLAY PEOPLE					84.70
	\$APINVCE	<u>Invoice Number</u> 54602	Payment Details ACRYLIC PANEL FOR DEPOT W/SHOP WORK STAT	<u>Amount</u> 84.70	<u>Discount</u>	<u>Retention</u>	<u>PPS</u>	

From Perio Cheque/EFT		iod 3	From Date 1/09/2020 To Date 30/09/2020				_	TY of Perth
Number	Payment Date	Payee					1	Payment Amount
208546	30/09/2020	FUJI XEROX B		1,781.52				
	\$APINVCE \$APINVCE	<u>Invoice Number</u> 662089775 661089775	<u>Payment Details</u> INFRINGEMENT REMINDER AND FINAL DEMAND INFRINGEMENT REMINDER AND FINAL DEMAND	<u>Amount</u> 1,246.86 534.66	<u>Discount</u>	<u>Retention</u>	<u>PPS</u>	
208547	30/09/2020	SANAX						296.56
	\$APINVCE	<u>Invoice Number</u> INV164650	Payment Details STORES STOCK	<u>Amount</u> 296.56	<u>Discount</u>	<u>Retention</u>	<u>PPS</u>	
208548	30/09/2020	SCARBORO T	SCARBORO TOYOTA					
	\$APINVCE	<u>Invoice Number</u> JC24135268	<u>Payment Details</u> NEW FRONT BRAKE PADS + ROTORS FOR PARKS	<u>Amount</u> 813.14	<u>Discount</u>	<u>Retention</u>	<u>PPS</u>	
208549	30/09/2020	STATEWIDE C		595.17				
	\$APINVCE	<u>Invoice Number</u> SI401393	Payment Details CLEANING CHEMICAL AND STORES SUPPLY FOR	<u>Amount</u> 595.17	<u>Discount</u>	<u>Retention</u>	<u>PPS</u>	
208550	30/09/2020	TELSTRA						37,019.69
	\$APINVCE \$APINVCE \$APINVCE \$APINVCE \$APINVCE \$APINVCE \$APINVCE	<u>Invoice Number</u> 4681945053 4681945129 4681945111 2537275000 2769413700 1057776700 4681944502	Payment Details DATA CHARGES 16/7/20-15/8/20 DATA CHARGES 16/7/20-15/8/20 DATA CHARGES 16/7/20-15/8/20 DATA CHARGES 16/7/20-15/8/20 DATA CHARGES 16/7/20-15/8/20 DATA CHARGES 16/7/20-15/8/20	<u>Amount</u> 14,681.62 1,073.25 2,674.00 2,390.82 6,827.02 3,617.90 5,755.08	<u>Discount</u>	<u>Retention</u>	<u>PPS</u>	
208551	30/09/2020	TOTAL EDEN PTY LTD						1,863.98
	\$APINVCE	<u>Invoice Number</u> 410854497	Payment Details STORES STOCK	<u>Amount</u> 1,863.98	<u>Discount</u>	<u>Retention</u>	<u>PPS</u>	
208552	30/09/2020	T QUIP						482.00
	\$APINVCE	<u>Invoice Number</u> 95201#7	Payment Details MOWER BLADES AND BRAKE PAD DISCS FOR PAR	<u>Amount</u> 482.00	<u>Discount</u>	<u>Retention</u>	<u>PPS</u>	

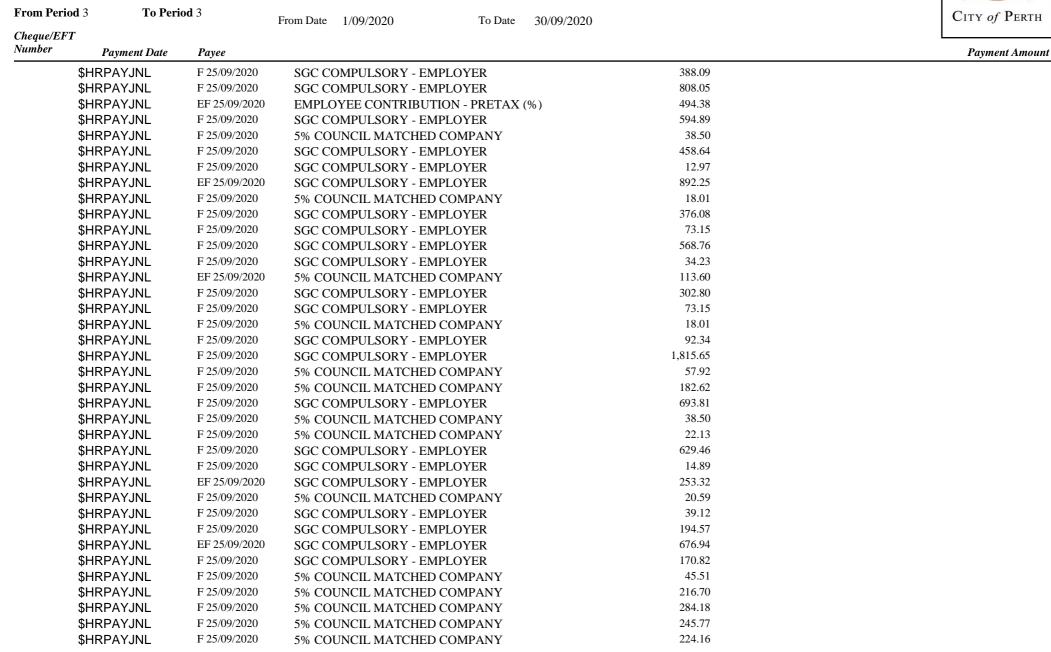


From Perio	d 3 To Peri	iod 3	From Date 1/09/2020	To Date 30/09/2020					of Perth
Cheque/EFT Number	Payment Date	Payee						Pa	yment Amount
208553	30/09/2020	TOWN OF VICTORIA PARK							14,927.08
	\$APINVCE	<u>Invoice Number</u> 30092020	<u>Payment Details</u> PRKNG FEE CLTN 17/9-2	3/9/20+1.75%INT	<u>Amount</u> 14,927.08	<u>Discount</u>	<u>Retention</u>	<u>PPS</u>	
208554	30/09/2020	ULTIMO CATE	ERING & EVENTS PTY LTD					650.10	
	\$APINVCE \$APINVCE \$APINVCE \$APINVCE	<u>Invoice Number</u> 00409934 00409933 00409893 00409892	Payment Details COP CATERING SUPPLIE COP CATERING SUPPLIE COP CATERING SUPPLIE COP CATERING SUPPLIE	ES ES	<u>Amount</u> 251.90 101.20 92.40 204.60	<u>Discount</u>	<u>Retention</u>	<u>PPS</u>	

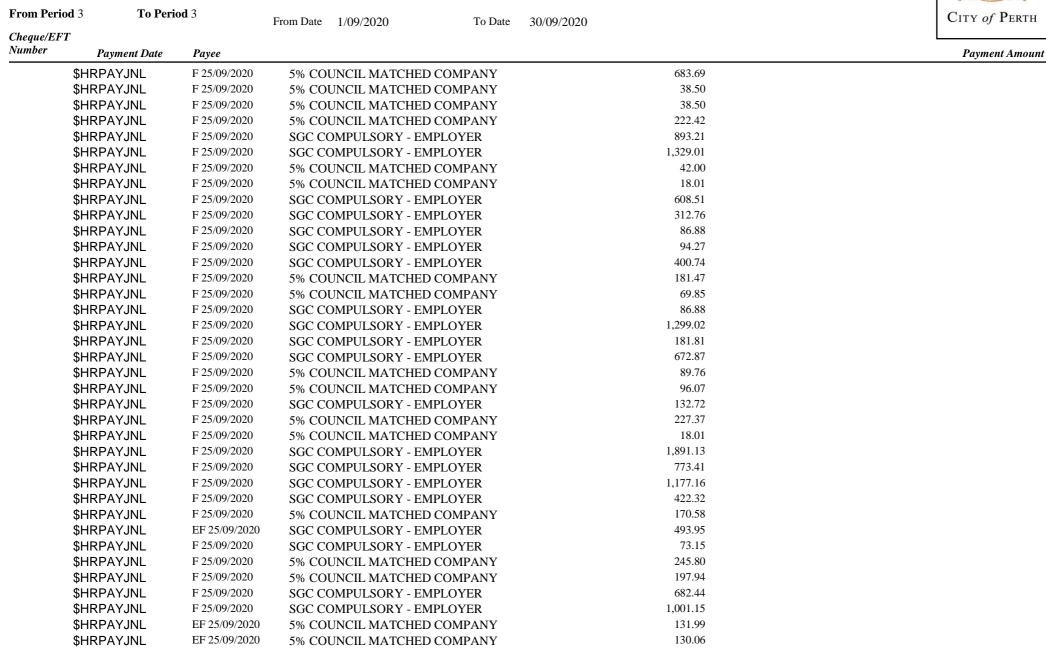




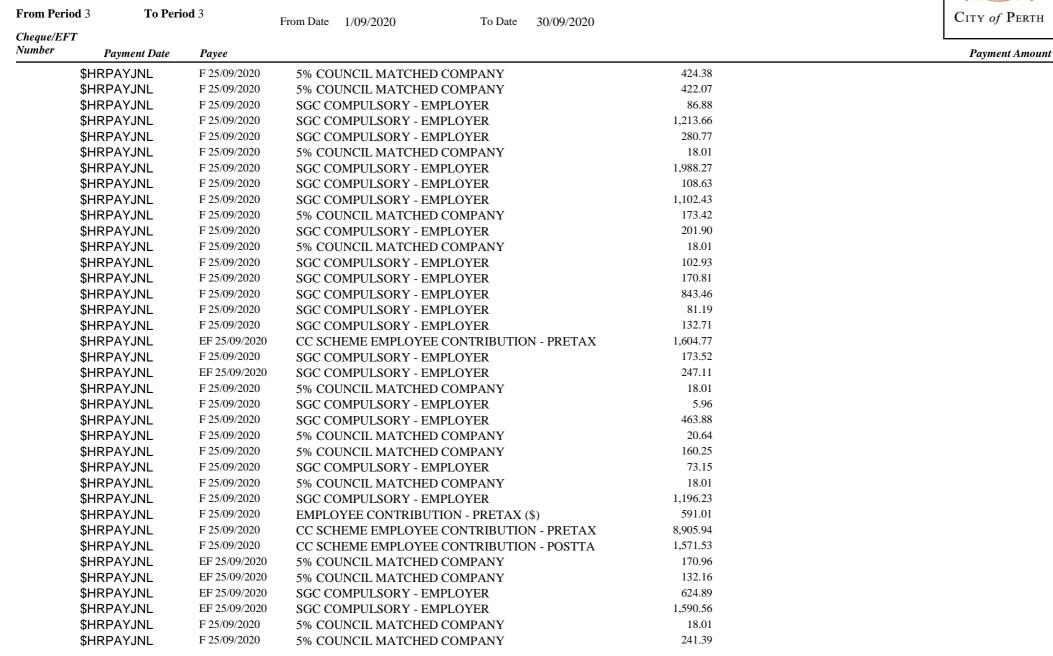




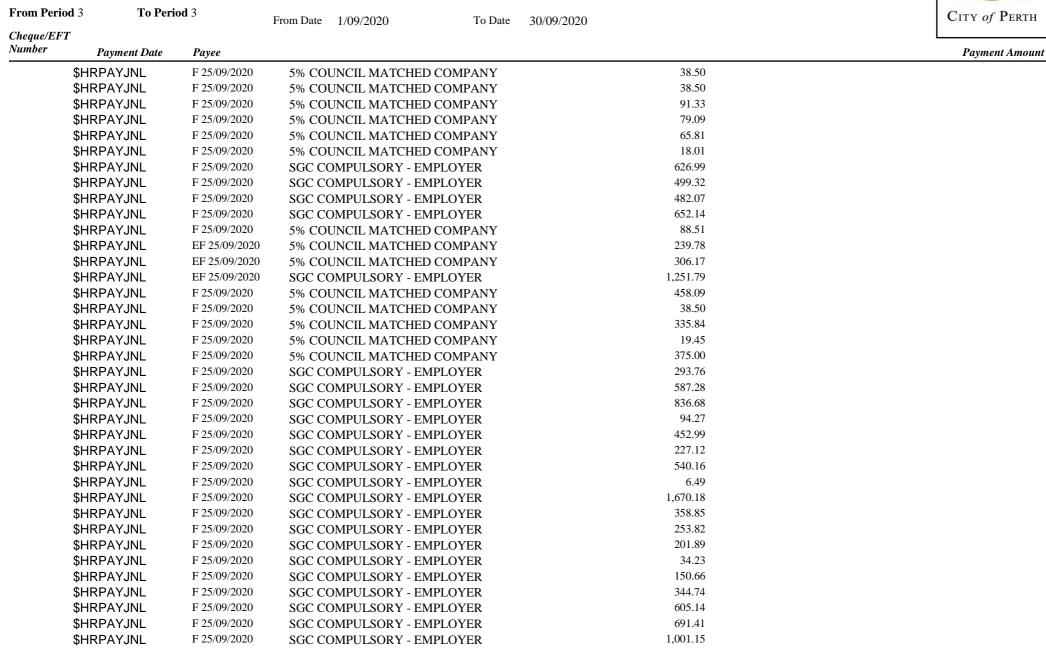








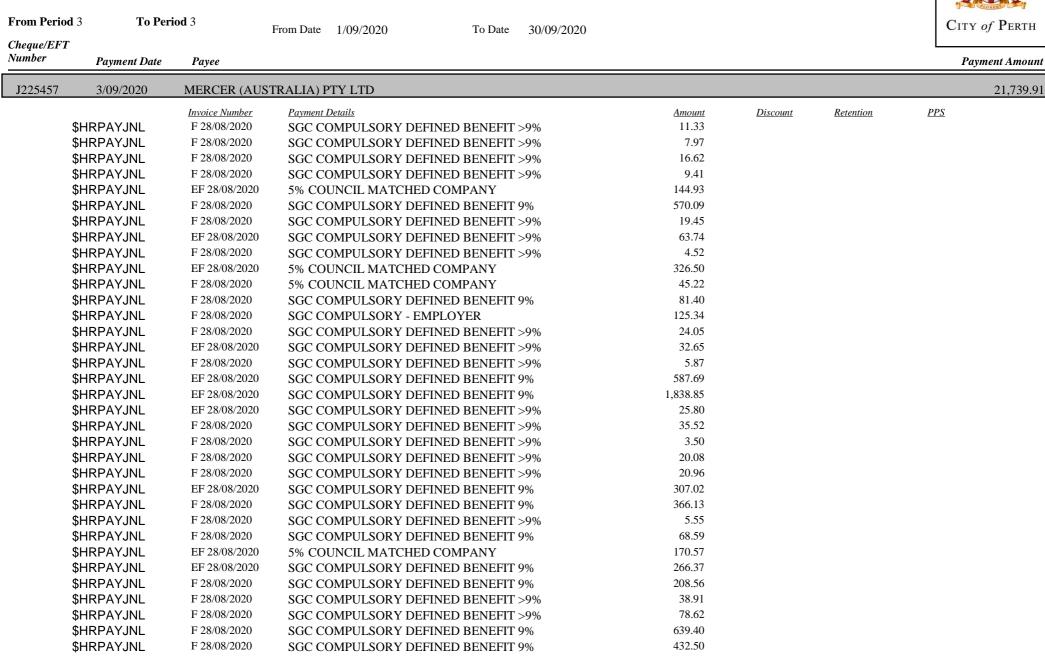




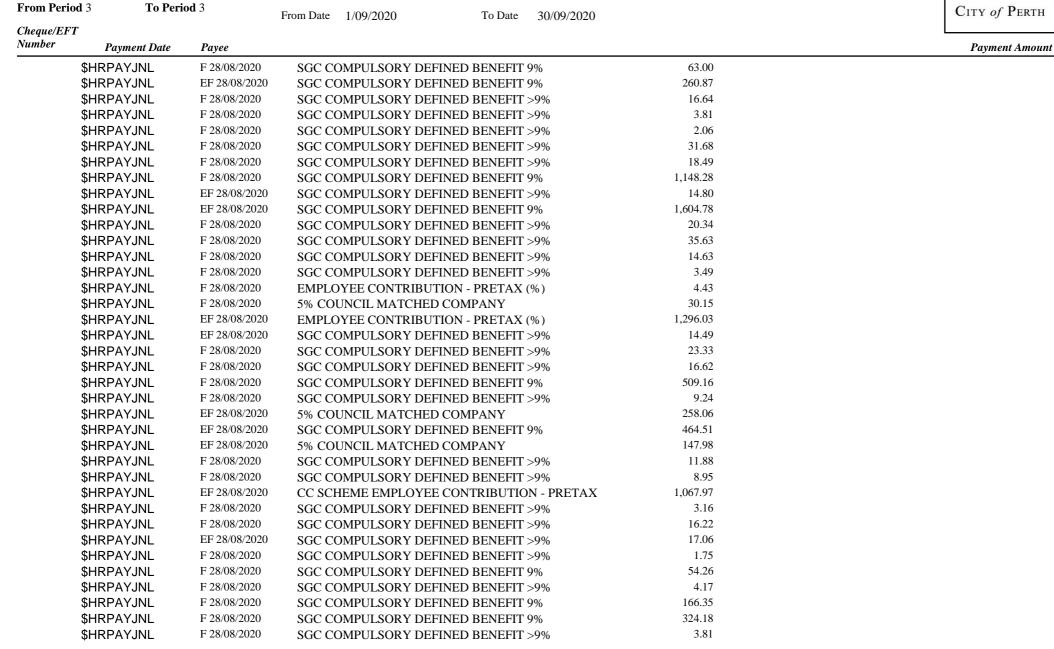


MUNICIPAL FUND

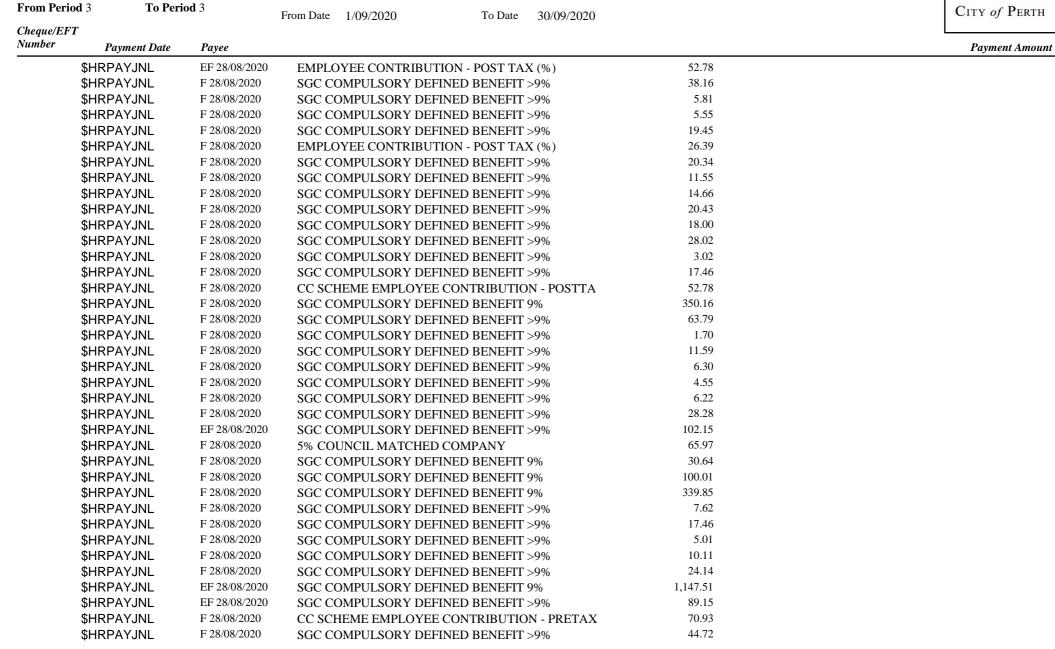
From Perio	d 3 To Per	iod 3	From Date 1/09/2020 To Date 30/09/2020				Cr	TY of Perth
Cheque/EFT Number	r Payment Date	Payee						Payment Amount
	\$HRPAYJNL \$HRPAYJNL	F 25/09/2020 F 25/09/2020	SGC COMPULSORY - EMPLOYER SGC COMPULSORY - EMPLOYER	1,085.26 728.22				
208556	30/09/2020	WESTERN AUST	IRALIAN TREASURY					818,439.90
	\$APINVCE \$APINVCE \$APINVCE	<u>Invoice Number</u> 166LOAN30092 164LOAN24920 165LOAN30092	<u>Payment Details</u> LOAN 166 CAPITAL & INTEREST 30/9/20 LOAN 164 CAPITAL & INTEREST LOAN 165 CAPITAL & INTEREST 30/9/20	<u>Amount</u> 32,774.82 541,200.85 244,464.23	<u>Discount</u>	<u>Retention</u>	<u>PPS</u>	
208557	30/09/2020	WESTERN RESC	DURCE RECOVERY PTY LTD					405.90
	\$APINVCE \$APINVCE \$APINVCE	<u>Invoice Number</u> 68878 71679 70277	<u>Payment Details</u> GREASE TRAP - PLANNED MAINTENANCE - VARI GREASE TRAP - PLANNED MAINTENANCE - VARI GREASE TRAP - PLANNED MAINTENANCE - VARI	<u>Amount</u> 124.30 140.80 140.80	<u>Discount</u>	<u>Retention</u>	<u>PPS</u>	
208558	30/09/2020	DOWNER EDI W	/ORKS					72,978.31
	\$APINVCE	<u>Invoice Number</u> 6009463	<u>Payment Details</u> ROAD RENEWAL PROJECTS - DOWNER EDI WORKS	<u>Amount</u> 72,978.31	<u>Discount</u>	<u>Retention</u>	<u>PPS</u>	
208559	30/09/2020	ANDREW HAM	MOND					74.21
	\$APINVCE	<u>Invoice Number</u> 240920	Payment Details UBER TRANSFER REIMBURSEMENT 17/9/20	<u>Amount</u> 74.21	<u>Discount</u>	<u>Retention</u>	<u>PPS</u>	





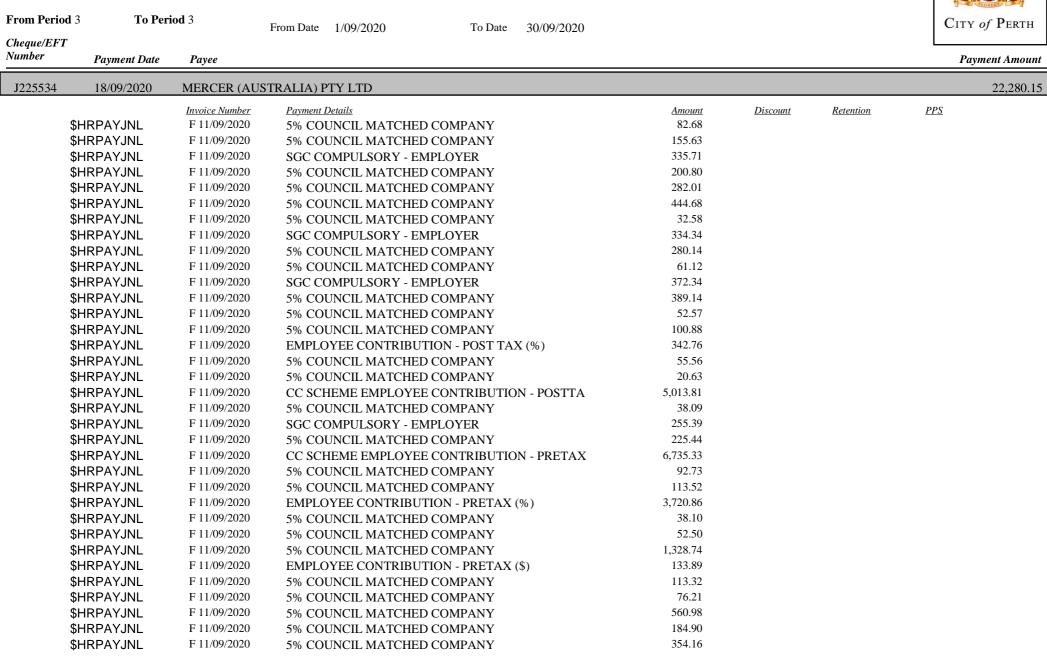








Payme From Peri	nt Details by In		From Date 1/09/2020 To Date 30/09/2020				Сіту оf	Perth
Cheque/EF Number	T Payment Date	Payee					Payme	nt Amount
	\$HRPAYJNL	F 28/08/2020	SGC COMPULSORY DEFINED BENEFIT >9%	57.76				
	\$HRPAYJNL	F 28/08/2020	SGC COMPULSORY DEFINED BENEFIT >9%	132.18				
	\$HRPAYJNL	F 28/08/2020	SGC COMPULSORY DEFINED BENEFIT >9%	0.74				
	\$HRPAYJNL	F 28/08/2020	SGC COMPULSORY DEFINED BENEFIT >9%	5.25				
	\$HRPAYJNL	F 28/08/2020	SGC COMPULSORY DEFINED BENEFIT >9%	18.88				
	\$HRPAYJNL	F 28/08/2020	SGC COMPULSORY DEFINED BENEFIT >9%	3.49				
	\$HRPAYJNL	EF 28/08/2020	CC SCHEME EMPLOYEE CONTRIBUTION - POSTTA	1,971.17				
	\$HRPAYJNL	EF 28/08/2020	5% COUNCIL MATCHED COMPANY	1,021.58				
	\$HRPAYJNL	EF 28/08/2020	5% COUNCIL MATCHED COMPANY	637.51				
	\$HRPAYJNL	EF 28/08/2020	5% COUNCIL MATCHED COMPANY	891.55				
J225461	1/09/2020	JCT CONSUL	TANCY LIMITED					(630.00)
	\$JOURNAL	<u>Invoice Number</u> J225607	<u>Payment Details</u> JCT CONSULTANCY INV M3408	<u>Amount</u> (630.00)	<u>Discount</u>	<u>Retention</u>	<u>PPS</u>	

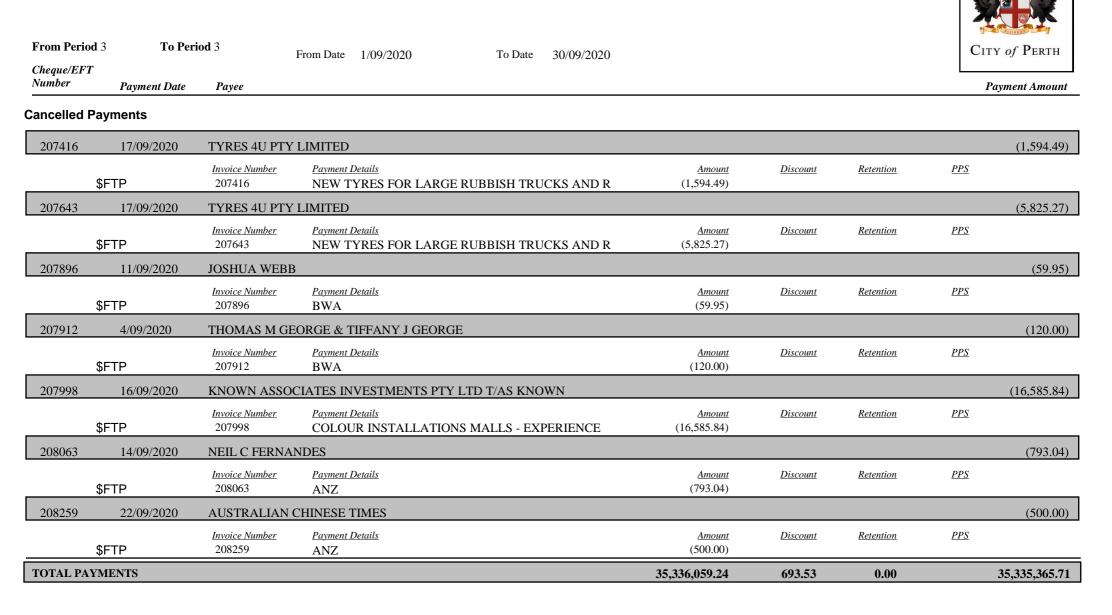




MUNICIPAL FUND

From Period 3 Cheque/EFT	To Peri	iod 3	From Date	1/09/2020	To Date	30/09/2020				9-	Y of Perth	
Number	Payment Date	Payee								P	ayment Amount	_
J225607	22/09/2020	JCT CONSUL	LTANCY LIMI	TED							630.00	
\$J(OURNAL	<u>Invoice Number</u> J225461	<u>Payment D</u> JCT CON	<u>etails</u> NSULTANCY INV N	// 3408		<u>Amount</u> 630.00	<u>Discount</u>	<u>Retention</u>	<u>PPS</u>		

VII





From Date 1/09/2020

To Date 30/09/2020

Summary:

Payments - Municipal Fund CBA Credit Card Aug 2020 – See report COP Payroll September 2020 CBA & ANZ Bank Charges Sept 2020 Report Name [Warrant 2.rpt]

To Period 3

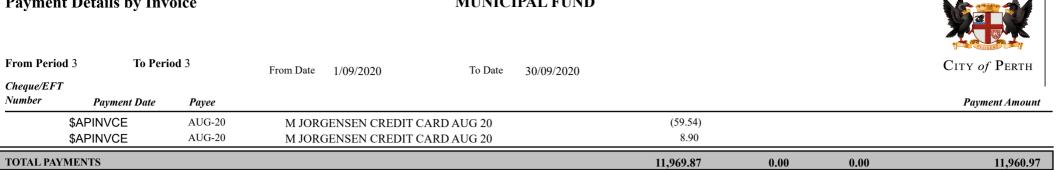
From Period 3

MUNICIPAL FUND



From Date 1/09/2020 To Date 30/09/2020 Cheaue/EFT Number **Pavment Date** Payee **Pavment** Amount **Payments** 11.960.97 J225677 30/09/2020 COMMONWEALTH BANK CORPORATE CHARGE CARD Invoice Number Payment Details Amount Discount Retention PPS \$APINVCE AUG-20 1.795.42 B FITZPATRICK CREDIT CARD AUG 20 \$APINVCE AUG-20 260.00 J MOLLOY CREDIT CARD AUG 20 \$APINVCE AUG-20 K CHADFIELD CREDIT CARD AUG 20 15.10 \$APINVCE AUG-20 22.00 PANASTAS CREDIT CARD AUG 20 AUG-20 \$APINVCE R EATON CREDIT CARD AUG 20 58.76 AUG-20 49.00 \$APINVCE S SINGH CREDIT CARD AUG 20 \$APINVCE AUG-20 313.98 J MOLLOY CREDIT CARD AUG 20 \$APINVCE AUG-20 23.09 L MAYBERRY CREDIT CARD AUG 20 \$APINVCE AUG-20 M JORGENSEN CREDIT CARD AUG 20 10.00 \$APINVCE AUG-20 S GLYNN CREDIT CARD AUG 20 313.49 \$APINVCE AUG-20 S SINGH CREDIT CARD AUG 20 4.04 \$APINVCE AUG-20 1,327.34 S TSEN CREDIT CARD AUG 20 \$APINVCE AUG-20 55.00 A BANKS-MCALLISTER CREDIT CARD AUG \$APINVCE AUG-20 33.23 **B FITZPATRICK CREDIT CARD AUG 20** \$APINVCE AUG-20 141.70 **B LITCHFIELD CREDIT CARD AUG 20** \$APINVCE AUG-20 C LIM-ABRAHAMS CREDIT CARD AUG 20 589.91 \$APINVCF AUG-20 8.65 K SOSSI CREDIT CARD AUG 20 \$APINVCE AUG-20 78.40 K WRIGGLESWORTH CREDIT CARD AUG 20 \$APINVCE AUG-20 67.31 L PETERS CREDIT CARD AUG 20 \$APINVCE AUG-20 49.90 N LANGOULANT CREDIT CARD AUG 20 \$APINVCE AUG-20 892.32 R EATON CREDIT CARD AUG 20 \$APINVCE AUG-20 375.20 S ARNOLD CREDIT CARD AUG 20 \$APINVCE AUG-20 S GLYNN CREDIT CARD AUG 20 1.216.89 \$APINVCE AUG-20 579.80 S MCDOUGALL CREDIT CARD AUG 20 AUG-20 14.14 \$APINVCE S SINGH CREDIT CARD AUG 20 \$APINVCE AUG-20 1,157.44 S TSEN CREDIT CARD AUG 20 \$APINVCE AUG-20 600.78 N LANGOULANT CREDIT CARD AUG 20 \$APINVCE AUG-20 66.00 PANASTAS CREDIT CARD AUG 20 \$APINVCE AUG-20 S TSEN CREDIT CARD AUG 20 1,326.28 \$APINVCE AUG-20 K SOSSI CREDIT CARD AUG 20 417.07 AUG-20 134.87 \$APINVCE S ARNOLD CREDIT CARD AUG 20 \$APINVCE AUG-20 14.50 A BANKS-MCALLISTER CREDIT CARD AUG

MUNICIPAL FUND



2



From Date 1/09/2020

To Date 30/09/2020

Summary:

Payments - Municipal Fund

11,960.97

3

Friday, 6 November 2020 10:28:01 AM

City of Perth

Expense Type Report

-

Account Type(s) : Allowed Accounts Data from : '2020-07-24 00:00:00' to '2020-08-21 23:59:59' (STATEMENT DATE) Status: All Statuses

Expense Type	User	Status	GL Code	Merchant	Description	Amount
Agency Fees	Glynn, Siobhan	Posted	1059 100 10 10001 7223	INTNL TRANSACTION FEE	International Tranaction Fee	1.71
			User Tota	ıl		1.71
			Expense	Total		1.71
Application Software						
	Banks- McAllister, Anne	Posted	1058 100 10 10001 7218	MYOB AUSTRALIA	MYOB invoice	55.00
			User Tota	ıl		55.00
	Tsen, Simon	Posted	1022 100 10 10001 7218	ZOOM.US 888-799- 9666	ICT-SP-1022-100-10- 10063-7218-ZOOM MTHLY SOFTWARE FOR CORPORATE	307.89
		Posted	1017 100 10 10032 7218	Melbourne IT	MKT-SP-1017-100-10- 10032-7218MELBOURNE IT RENEWAL- INV14568946-\$187.00	187.00
		Posted	1022 100 10 10063 7218	ATLASSIAN	ATLASSIAN MONTHLY SUBSCRIPTIONS	15.27
		Dosted		INTNL TRANSACTION FEE	ATLASSIAN MONTHLY SUBSCRIPTIONS-	0.38
			User Tota	d		510.54
			Expense	Total		565.54
Busness Coffe/Lunch						
	Lim- Abrahams, Christine	Posted		Petition Kitchen	Agency WIP Meeting	26.31

			User Tota	I		26.31
Cotoring Costs			Expense 1	Total		26.31
Catering Costs	Arnold, Sandra	🖶 🚺 Posted	1116 100 10 10001 7227	GRILLD PTY LTD	catering	300.30
			User Tota	ı		300.30
	Banks- McAllister, Anne	Posted	1045 100 10 10001 7227	SHADOW WINE BAR	Tax Invoice	14.50
			User Tota	1 .		14.50
	Glynn, Siobhan	Posted	1059 100 10 10001 7227	CBD IGA PLUS LIQUORQPS	8 Cartons of Milk	19.60
		Posted	1059 100 10 10001	NESPRESSO	110 x Arpeggion & 110 Livanto Coffee Pods	160.60
		Posted		CBD IGA PLUS LIQUORQPS	7 x Cartons of Milk	17.15
		Posted		CBD IGA PLUS LIQUORQPS	8 x Cartons of Milk	19.60
			User Tota	al		216.95
Contractors			Expense	Total		531.75
	Tsen, Simon	Posted	1063 100 50 10269 7268	MAILCHIMP *MONTHLY	ACH-SP-1063-100-50 -10269-7268- HERITAGEPERTH- MAILCHIMP- AUG20-\$56.45.pdf	56.45
			User Tota	al		56.45
Digital			Expense	Total		56.45
	Sossi, Kate	🛐 🚺 Posted	1017 100 10 10001 7273	FACEBK *XGB22WJ3F2	Facebook advertising	288.57

		Posted	10 10001 7273 1017 100 10 10001 7273	LINKTREE* LINKTREE INTNL TRANSACTION FEE 040Pin* Schedugram Ske	Instagram linking tool Transaction fee Instagram Scheduling tool.	8.44 0.21 120.00
		Posted	1017 100 10 10001 7273	LINKTREE* LINKTREE	Instagram tool	8.29
		Posted		INTNL TRANSACTION FEE	Bank fee	0.21
			User Tota	I		425.72
Hosted Services			Expense ⁻	Fotal		425.72
	Peters, Lloyd	Posted	1020 100 10 10001 7271	Jibility	Jibility Strategy App Auto- renewed	1892.70
		Posted	1020 100 10 10001 7271	Jibility	Refunded of the annual subscription for Jibility	-1825.39
			User Tota	I		67.31
	Tsen, Simon	Posted	1016 100 10 10001 7271	MYFONTS	CCU-SP-1016-100-10- 10001-7271-MYFONT- SR#116729-\$479.96.pdf	479.96
		Posted	10 10001 7271	*MONTHLY	CCU-SP-1016-100-10- 10001-7271-MAILCHIMP- AUG20-\$A84.63.pdf	84.63
			10 10225 7271	SITECORE-TDS/RAZL	SITECORE ANNUAL MAINTENANCE AUG20- AUG21	138.15
		Posted	1023 100 10 10225 7271	INTNL TRANSACTION FEE	1xSITECORE ANNUAL MAINTENANCE AUG20- AUG21	3.45
			User Tota	I		706.19
Kitchen Supplies			User Tota Expense 1			706.19 773.50
Kitchen Supplies	Chadfield, Kerry	Posted	Expense 1		Milk for Level 5	

https://secure.inlogik.com/cityofperth/pm/reports/expense_type.asp

			User Tota	I		15.10
			Expense 1	Fotal		15.10
Library Stock	Glynn, Siobhan	Posted	10 10001	ISUBSCRIBE PTY LTD	APC Magazine Subscription for library	79.00
		Posted	7235 1059 212 10 10001 7235	PAYPAL *IN MY BLOOD	In My Blood It Runs DVD	77.00
			User Tota	I		156.00
Lické Defrechmente			Expense	Total		156.00
Light Refreshments	Anastas, Paul	Posted	10 10279	BEANSPROUT CAFE QPS	Catering	22.00
		Posted	7227 1037 100 10 10279 7227	BEANSPROUT CAFE QPS	Catering	22.00
		Posted			Catering	22.00
		Posted		BEANSPROUT CAFE QPS	Catering	22.00
			User Tota	al		88.00
Local Conferences			Expense	Total		88.00
	McDougall, Steven	Posted	10 10001	HUMANITIX EVENT TICKET	Ticket for JZanetti to attend digital SHIFT Town	52.47
		S Posted	7116 1092 100 10 10001 7116	HUMANITIX EVENT TICKET	Teams conference Ticket to attend Moving Beyond the Status Quo event	58.19
		Posted		HUMANITIX TICKETING	Tickets for Rotto Tech Fest	418.00
			User Tota	al		528.66
Minor Assets			Expense	Total		528.66

	Glynn, Siobhan	Posted	10 10001 7224	OFWKS ONLINE BENTLEIGH PLE COMPUTERS PTY LTD	4 x Comsol Micro USB Cables 1 x Startech 5m Flat HDMI to HDMI Cable with Ethernet	45.47 48.82
			User Tota	ı		94.29
	Molloy, Jy	Posted	1101 191 10 10021 7224	CAPITALRETRAVISION	Microwave Level 8	260.00
		Posted	1101 191 10 10021 7224	OFFICEWORKS 0601	Bin for reception suite L11	85.98
			User Tota	d		345.98
Minor IT assets			Expense	Total		440.27
	Langoulant, Natalie	Posted	1022 100 10 10222 7269	PAYPAL *INTERNETECH	Tristan Loney, ICT, 10 x HP EliteBook X360 covers	600.78
		Posted		JB HI FI ST GEORGES	Michelle Reynolds, Office of Chief Executive, cover for iPhone XS	24.95
		Posted	1022 100 10 10222 7269	JB HI FI ST GEORGES	Nathan Ahern, Commercial Parking, cover for iPhone XS	24.95
			User Tota	1		650.68
	Tsen, Simon	Posted	1022 100 10 10101 7269	OFWKS ONLINE BENTLEIGH	ICT-SP-1022-100-10- 10101-7269- 16xSMARTFIT BAG FOR LAPTOP-SR#116955	560.00
		Posted	1022 100 10 10101 7269	OFWKS ONLINE BENTLEIGH	ICT-SP-1022-100-10- 10101-7269- 30xSMARTFIT BAG FOR LAPTOP-\$1,055.95	1055.95
			User Tota	1		1615.95
Morning/Arvo Tea			Expense	Total		2266.63
	Singh, Surindar	Posted	1102 100 10 10001 7227	JOE`S BAKERY WEST PE	Morning Tea with CEO	49.00
			User Tota	I		49.00

			Expense 1	Total		49.00
Multimedia						
	Tsen, Simon	Posted	1116 100 10 10001 7205	CHEAPSSLSECURITY COM	CPP-SP-1116-100-10- 10001-7205-CHEAPSSL CERT 2YRS-\$113.75- JULY20.pdf	160.48
		Posted	1116 100 10 10001 7205	INTNL TRANSACTION FEE	CPP-SP-1116-100-10- 10001-7205-CHEAPSSL CERT 2YRS-\$113.75- JULY20.pdf	4.01
		Posted	1116 100 10 10001 7205	Mailchimp *Monthly	CPP-SP-1116-100-10- 10001-7205- MAILCHIMP-\$49.36- AUG20.pdf	49.36
		Posted	1116 100 10 10001 7205	STK*Shutterstock	CPP-SP-1116-100-10- 10001-7205- SHUTTERSTOCK-\$31.90- JULY20	31.90
			User Tota	1		245.75
			Expense	Total		245.75
Office Supplies						
	Glynn, Siobhan	Posted	1059 100 10 10001 7246	W.A. LIBRARY SUPPLIE	3 x Wotan Cloth Binding Tape & 3 x PVC Hinge Repair Tape	73.60
		Posted	1059 100 10 10001 7246	REFACE INDUSTRIES PTY	1 x VMI Hybrid Consumables for Resurfacing DVD Machine	192.35
			User Tota	al		265.95
	Litchfield, Bonny	Posted	1053 100 10 10001 7246	OFFICEWORKS 0615	Office supplies	45.77
			User Tota	al		45.77
Performers Fees			Expense	Total		311.72
	Glynn, Siobhan	Posted	1059 212 10 10001 7207	PAYPAL *IN MY BLOOD	1 x License for Screening - In My Blood it Runs and postage	380.00
			User Tota	al		380.00
			Expense	Total		380.00

Phone Data Line

Podiatry Fees

Tsen, Simon	Posted	1046 100 10 10001 7208	QGATE CLOUD	CSC-SP-1046-100-10- 10001-7208-QGATE- JULY20-\$375.00.pdf	375.00
	Posted	1021 100 10 10104 7208	APNIC	ICT-SP-1021-100-10- 10104-7208-APNIC RENEWAL2020 -	220.00
	Posted	1046 100 10 10001 7208	BOTENGINE.AI	2021-\$220.00-SR#1170 CSC-SP-1046-100-10- 10001-7208- CHATBOT.COM- BOTENGINE.AI- US\$50.00-AUG20	69.97
	Posted	1046 100 10 10001 7208	INTNL TRANSACTION FEE	CSC-SP-1046-100-10- 10001-7208- CHATBOT.COM- BOTENGINE.AI- US\$50.00-AUG20.	1.75
		User Tota	I		666.72
		Expense	Total		666.72
Litchfield, Bonny	Posted	1053 100 10 10001 7240	OFFICEWORKS 0615	500 index cards	35.93
		User Tota	I		35.93
		Expense	Total		35.93
Arnold, Sandra	Posted	1118 100 10 10001 7914	BLOOMEX PTY LTD	Flowers for the birth of a child - Steph Debarba	74.90
		User Tota	1		74.90
		Expense ⁻	Total		74.90

Promotions/Displays

Presentations/Gifts

ions/Displays						
	Glynn, Siobhan	Posted	1059 100 10 10001 7206	Boffins Bookshop	3 x \$50 Book Vouchers	150.00
			User Total	I		150.00
			Expense 1	otal		150.00

Property

rioperty						
	Molloy, Jy	Posted	10 10150	BUNNINGS 454000	Paint for Council House carpark	219.00
		Posted	7268 1101 191 10 10021 7268	BUNNINGS 454000	Door seals council house roof	9.00
			User Total			228.00
Safety and Uniform			Expense 1	Total		228.00
,	Arnold, Sandra	Posted 🕼	1116 100 10 10001 7118	SP * QUAD LOCK AU	PDA - Device support holder	134.87
			User Tota	I		134.87
Stores and Materials			Expense	Fotal		134.87
Stores and Materials	Litchfield, Bonny	Posted	1053 100 10 10001 7247	TARGET 5151	Tea towels	60.00
			User Tota	I		60.00
Subscriptions			Expense	Total		60.00
	EATON, RACHEL	Posted	1016 100 10 10001 7248	ASANA.COM* TRIAL	Asana project management trial	58.76
		Posted		Epidemic Sound AB	Royalty free music subscription	68.45
		Posted		INTNL TRANSACTION FEE	Royalty free music subscription - international transaction fee	1.71
		Posted		toggl	Test month Toggl subscription	754.30
		Posted	1016 100 10 10001 7248	INTNL TRANSACTION FEE	Test month time tracking subscription	18.86
		Posted		STK*Shutterstock	Royalty free image subscription	49.00

		User Tota	I		951.08
Fitzpatrick, Ben	Posted	1015 100 10 10044	FAIRFAX SUBSCRIPTIONS	refund from incorrect news subscription charge	-59.54
	S Posted	7248 1015 100 10 10044	WANEWSDTI	thewest.com.au annual digital subs x 11	1820.00
	Posted	7248 1015 100 10 10044	WANEWSDTI	The West and Sunday Times newspapers	34.96
	Posted	7248 1015 100 10 10044 7248	WANEWSDTI	West and Sunday Times newspapers	33.23
		User Tota	1		1828.65
Glynn, Siobhan	Posted	1059 100 10 10001	SKEDDA PREMIUM	Skedda Monthly Fee - 29 Jul - 29 Aug 20	68.58
	Posted	7248 1059 212 10 10001 7248	CAMPAIGNMONITOR	Campaign Monitor - 19 Au 20 - 18 Sep 20	196.90
		User Tota	I		265.48
Jorgensen, Murray	Posted	1002 100 10 10001 7248	WANEWSDTI	Refund Newspaper Subscription	-59.54
		User Tota	I		-59.54
Lim- Abrahams, Christine	Posted	1017 100 10 10001 7248	MAILCHIMP *MONTHLY	Monthly email platform subscription	563.60
		User Tota	1		563.60
Mayberry, Louise	10	1064 100 10 10001 7248	ZOOM.US 888-799- 9666	ZOOM subscription July	23.09
		User Tota	I		23.09
McDougall, Steven	Posted	1076 100 10 10001 7248	FAIRFAX SUBSCRIPTIONS	Digital subscription for WAToday	15.14
	Posted	7248 1076 100 10 10001 7248	NEWS LIMITED	Digital subscription for The Australian	36.00
		User Tota	I		51.14

	Tsen, Simon	Posted	10 10001 7248	SP * ZANSARIFONT INTNL TRANSACTION FEE	MKT-SP-1014-100-10- 10001-7248- SUNDAYTIME BRUSH FONT-\$10.00-SR#117455. MKT-SP-1014-100-10- 10001-7248- SUNDAYTIME BRUSH FONT-\$10.00-SR#117455.	9.23 0.23
			User Tota	Ĩ		9.46
Тахі			Expense ⁻	Total		3632.96
	Jorgensen, Murray	Posted	1002 100 10 10001 7913	UBER *TRIP	Uber Trip	8.90
		Posted		UBER *TRIP	Cancellation Charge for UBER	10.00
			User Tota	1		18.90
			Expense	Total		18.90
Testing Parking Fees						
	Singh, Surindar	Posted	1102 100 10 10001 6543	CITY OF PERTH PARKING-	Tap and Go Payment Test	2.02
		Posted	1102 100 10 10001	CITY OF PERTH PARKING-	Payment Card Reader Test	2.02
		Posted	6543 1102 100 10 10001 6543	CPP TEST PAY AND DIS	Payment Test	2.02
		Posted		CPP TEST PAY AND DIS	Payment Test	2.02
		Posted	1102 100 10 10001	CPP TEST PAY AND DIS	Payment Test	2.02
		Posted	6543 1102 100 10 10001 6543	CPP TEST PAY AND DIS	Payment Test	2.02
		Posted		CPP TEST PAY AND DIS	Payment Test	2.02
		Posted	1102 100 10 10001	CPP TEST PAY AND DIS	Payment Test	2.02
		Posted	6543 1102 100 10 10001 6543	CPP TEST PAY AND DIS	Payment Test	2.02

User Total

6543

18.18

			Expense	Total		18.18
Vehicle Registration						
	Wrigglesworth, Karen	Posted	1097 191 10 10001 7221	QUEENSLAND GOVT 2	Vehicle Registration Checks	44.80
		Posted	1097 191 10 10001 7221	QUEENSLAND GOVT 2	Vehicle Registration Checks	11.20
		Posted		QUEENSLAND GOVT 2	Vehicle Registration Checks	22.40
			User Tota	I		78.40
			Expense T	Total		78.40
			Report To	tal		11960.97

Copyright © 2020 Inlogik (http://www.inlogik.com) ProMaster 10.5





CommBiz Transaction History

Report from	01/09/2020
Report to	30/09/2020
Description	%salary%

Opening balance	Not available
Closing balance	Not available
Currency	AUD

Account name: CITY OF PERTH - MUNICIPAL

Account number: 600012320211

Balance	Credit	Debit	Transaction Detail	Date
40,462,375.11		310,339.31	Direct Credit 000561 City of Perth CommB Salary- 25/09/20	29/09/2020
40,777,714.42		1,232,789.48	Direct Credit 000561 City of Perth CommB Salary- 25/09/20	29/09/2020
42,010,503.90		341,130.22	Direct Credit 000561 City of Perth CommB Salary- 25/09/20	29/09/2020
22,544,337.76		22,013.67	Direct Credit 000561 City of Perth CommB Salary- 11/09/20	15/09/2020
22,186,459.08		342,694.83	Direct Credit 000561 City of Perth CommB Salary- 11/09/20	15/09/2020
22,529,153.91		1,251,684.83	Direct Credit 000561 City of Perth CommB Salary- 11/09/20	15/09/2020
10,443,722.85		58,318.23	Direct Credit 000561 City of Perth CommB Salary- 28/08/20	02/09/2020
9,258,997.01		340,351.99	Direct Credit 000561 City of Perth CommB Salary- 28/08/20	01/09/2020
9,598,719.00		1,249,029.12	Direct Credit 000561 City of Perth CommB Salary- 28/08/20	01/09/2020
	0	9	No. of transactions	
\$5,148,351.68			Total debits	
\$0.00			Total credits	

Transaction details contained in this report should not be relied upon for audit or reconciliation purposes. For audit and reconciliation purposes customers are advised to always use account statements issued by the Bank in accordance with the applicable account Terms and Conditions. City Of Perth

AP VOLUME REPORT BY DATE

Ledger From Period 3 to Period 3

From Date 01/09/2020

to Date 30/09/2020

Account	Description	Current Month
27100	COMMISSIONER OF STATE REVENUE	16,684,929.81
91770	THE DEPARTMENT OF FIRE & EMERGENCY	7,528,176.97
09508	DENSFORD CIVIL PTY LTD	1,536,062.68
36770	GEORGIOU GROUP PTY LTD	1,427,937.57
27100	DEPUTY COMMISSIONER OF TAXATION	1,204,831.00
94510	WESTERN AUSTRALIAN TREASURY	818,439.90
05260	AUSTRALIAN SUPER	584,896.13
57840	MINDARIE REGIONAL COUNCIL	473,437.55
92195	WA LOCAL GOVT SUPER PLAN P/L	239,934.01
07268	THE BRAND AGENCY	201,958.59
04609	LIGHTSPEED COMMUNICATIONS AUSTRALIA PTY LTD T/AS LIGHTSPEED	173,927.20
94705	WESTERN POWER	162,494.00
08062	MICROSOFT PTY LTD	154,748.00
04547	GJK FACILITY SERVICES	152,872.67
02260	ALINTA SALES PTY LTD	139,334.97
02566	MENCHETTI CONSOLIDATED PTY LTD T/AS MG GROUP WA	103,064.83
09718	IMPACT TECHNOLOGIES PTY LTD	102,300.00
00295	HOWARD AND SONS PYROTECHNICS DISPLAYS PTY LTD	99,000.00
99991	SUNDRY CREDITOR EFT	96,138.89
06276	THE TRUSTEE FOR THE PROPERTY AUSTRALIA MANAGEMENT TRUST	85,364.14
05355	ELECTRICITY GENERATION AND RETAIL CORPORATION	81,071.22
11210	BLUE COLLAR PEOPLE	79,248.33
88110	TOWN OF VICTORIA PARK	76,402.86
85547	ABSOLUTE STONE	76,377.30
96425	DOWNER EDI WORKS	72,978.31
01755	INTERFLOW PTY LTD	72,859.79
07549	CARAT AUSTRALIA MEDIA SERVICES PTY LTD	70,536.59
03648	GILMOUR & JOOSTE ELECTRICAL	70,453.09
94426	WEST AUSTRALIAN LOCAL GOVERNMENT ASSOC	69,149.67
01990	THYSSENKRUPP ELEVATOR AUSTRALIA PTY LTD	65,686.33
46990	JONES LANG LASALLE (WA)PTY LTD	57,366.42
05982	32 DEGREES SOUTH GROUP PTY LTD	55,000.00
02725	ENVIROPATH PTY LTD T/ AS SPOT'S ALL SURFACE CLEANING	54,413.80
09765	ACIL ALLEN CONSULTING PTY LTD T/AS ACIL ALLEN CONSULTING	51,076.00
04528	WINDCAVE PTY LTD T/AS PAYMENT EXPRESS AUSTRALIA PTY LTD	47,016.70
51530	LIGHT APPLICATIONS	45,249.16
02256	MERCER (AUSTRALIA) PTY LTD	44,020.06

00118	LUX EVENTS PTY LTD	42,009.00
08722	SENSEI PRODUCTIVITY PTY LTD T/AS SENSEI PROJECT SOLUTIONS	41,360.00
05160	MSS SECURITY PTY LTD	40,857.78
03301	ACCESS BRICKPAVING CO	39,613.02
08949	CHEVRON AUSTRALIA DOWNSTREAM FUELS PTY LTD	39,174.74
03532	EOS ELECTRICAL	38,899.05
85030	TELSTRA	38,091.46
92880	WATER CORPORATION	37,076.52
69883	A.L BALDOCK & J BALDOCK T/AS PSYCO SANDS	35,714.86
09315	MARDIE LOUISE ROSICH T/AS MARDIE & CO	35,035.00
01094	OOH!MEDIA STREET FURNITURE PTY LTD (ADSHEL)	34,742.00
08161	JLL PUBLIC SECTOR VALUATIONS PTY LTD	33,330.00
77020	SCHINDLER LIFTS PTY LTD	33,217.25
01805	RUAH COMMUNITY SERVICES	32,899.90
31490	ELLENBY TREE FARM	32,853.49
08333	HOBAN RECRUITMENT	32,328.99
09751	CHARLES ROSS JOHNSON	29,880.00
04826	ARUP	29,642.71
09009	CIRRUS NETWORKS PTY LTD T/AS CIRRUS NETWORKS-FEDERAL	28,461.11
98060	ZIPFORM PTY LTD	28,413.90
08317	BARONESS HOLDINGS PTY LTD T/AS TREE PLANTING AND WATERING	27,761.58
09806	CREATED BY CLINT PTY LTD	27,500.00
09759	SWAN GROUP WA PTY LTD T/AS SWAN GROUP WA	26,830.03
09817	THE TRUSTEE FOR THE TEMPESTT FAMILY TRUST T/AS ARTERY MEDIA	26,400.00
94199	WEST COAST TURF	26,042.61
08285	URBANSTONE	25,697.69
09127	ICT EXPRESS PTY LTD	25,564.00
08017	CLEANSWEEP (WA)PTY LTD	24,419.19
13580	BUILDING & CONSTRUCTION INDUSTRY TRAININ	24,065.89
07134	COLLEAGUES NAGELS PTY LTD	23,177.96
08253	GEOGRAFIA PTY LTD	22,000.00
05167	DEPARTMENT OF MINES INDUSTRY REGULATION AND SAFETY	21,749.76
00337	CTI5 PTY LTD	21,527.16
09748	EQUILIBRIUM INTERACTIVE PTY LTD T/AS EQUILIBRIUM INTERACTIVE	20,679.30
03586	DRAINFLOW SERVICES PTY LTD	20,562.74
08700	BATTERIES PLUS	20,233.40
08196	FOOD TECHNOLOGY SERVICES PTY LTD	19,702.69
08558	SUEZ RECYCLING & RECOVERY PTY LTD	19,460.21
20180	CLASSIC TREE SERVICES	19,293.43
07583	THE TRUSTEE FOR THE SWIFT FLOW UNIT TRUST	19,042.62
65855	PERROTT PAINTING	18,899.58
06869	A E HOSKINS & SONS	18,814.07
92718	WARP PTY LTD	18,621.14
00705	STILES ELECTRICAL SERVICES	17,471.88
09637	SAI GLOBAL AUSTRALIA PTY LTD	17,147.87
07382	FLEETCARE PTY LTD	16,756.69
		•

09324	KNOWN ASSOCIATES INVESTMENTS PTY LTD T/AS KNOWN ASSOCIATES	16,585.84
08548	ASSEMBLY & CO PTY LTD	15,082.65
13990	BUSINESS NEWS PTY LTD	14,850.00
09373	303 MULLENLOWE AUSTRALIA PTY LTD T/AS 303 MULLENLOWE	14,796.56
06783	ICONIC PROPERTY SERVICES	14,303.74
06072	WSP AUSTRALIA PTY LTD	13,749.12
08325	ESSENTIAL FIRE SERVICES PTY LTD	12,994.12
08226	ACE SECURITY AND EVENTS SERVICES	12,831.53
05732	HERBERT SMITH FREEHILLS	12,620.69
09654	TABEC PTY LTD	12,417.63
09647	STANTEC AUSTRALIA PTY LTD	12,333.76
08568	ENVIRO INFRASTRUCTURE PTY LTD	12,095.91
08636	COMMONWEALTH BANK CORPORATE CHARGE CARD	11,960.97
09633	SITECRAFT TRUST NO 1, 2, 3 T/AS SITECRAFT	11,885.50
09052	HUNTER COMMUNICATIONS PTY LTD	11,876.70
08613	VOCUS PTY LTD	11,511.50
06142	C BAILEY & M BAILEY	11,412.50
04415	FE TECHNOLOGIES PTY LTD	11,398.08
03441	MMM (WA) PTY LTD	11,350.69
09756	BIRDHOUSE MEDIA PTY LTD	11,226.60
06778	CULTURE COUNTS(AUSTRALIA)PTY LTD	11,143.00
08852	NJH CONSULTING PTY LTD T/AS DIVERGENT TECHNOLOGIES	10,919.66
09639	ANGELO ROSSARIO VERSACE T/AS PERTH TERRAZZO & CONCRETE SOLUT	10,619.40
06948	CSE CROSSCOM PTY LTD	10,589.26
09214	CMAK TECHNOLOGIES PTY LTD T.AS CMAKTECH	10,548.65
08013	DEPARTMENT OF PLANNING, LANDS AND HERITAGE	10,486.00
08414	JOELZ PTY LTD T/AS BAX SERVICES	9,845.00
00894	BIDFOOD WA PTY LTD	9,751.04
40550	HEWLETT PACKARD AUSTRALIA PTY LTD T/AS HEWLETT PACKARD ENTER	9,712.12
09141	DIRECT MEMORY ACCESS PTY LTD	9,512.80
93096	W.C. CONVENIENCE MANAGEMENT PTY LTD	9,490.69
06393	REDFISH TECHNOLOGIES PTY LTD	9,460.00
06980	CHRISTOPHER RUBEN MAHER T/AS CHRIS MAHER ARCHITECT	9,147.60
54945	MARKETFORCE LTD	9,139.38
03478	DEPARTMENT OF TRANSPORT	9,003.90
09387	ACCROSS PTY LTD T/AS ACTON APPLECROSS	8,700.00
16799	CEDA	8,700.00
76200	FUJI XEROX BUSINESSFORCE PTY LTD	8,679.02
07974	ECLIPSE SOILS PTY LTD	8,520.05
05869	OLEOLOGY	8,376.50
05205	DATALINE VISUAL LINK PTY LTD	8,316.05
08911	LOUISE RICHARDSON T/AS LOUISE RICHARDSON AND ASSOCIATES	8,236.26
09773	ESTRIN SAUL LAWYERS PTY LTD T/AS ESTRIN SAUL LAWYERS AND	7,800.00
18525	PROSEGUR AUSTRALIA PTY LTD T/AS CHUBB SECURITY SERVICES	7,778.28
03614	JAMES BENNETT PTY LTD	7,752.50
05281	MCLEODS BARRISTERS AND SOLICITORS	7,646.57

06352	DEEP GREEN CORPORATION PTY LTD	7,644.45
08896	AUSTRALIAN PARKING AND REVENUE CONTROL PTY LTD	7,603.20
26770		7,389.30
06377	WA VENUES & EVENTS PTY LTD	7,288.39
08057	WINC AUSTRALIA PTY PTD	7,122.92
08976	SIMPLYCITY PTY LTD	6,765.00
88970	TURF CARE WA PTY LTD	6,755.40
05762	AUSTRALIAN HVAC SERVICES	6,679.31
09266	HERITAGE WAY PTY LTD (DOMUS NURSERY)	6,466.93
47900	KELYN TRAINING SERVICES	6,400.00
53220	BUCHER MUNICIPAL PTY LTD	6,268.26
07200	MARK REISINGER T/AS MFR AUTOELECTRICS	6,253.44
03731	ALFRED BOCK T/AS AGB CONSULTING	6,105.00
18110	CHILD SUPPORT AGENCY	5,930.97
94822	STEFNA FAMILY TRUST T/AS WEST TIP WASTE MANAGEMENT	5,919.31
02741	ATOM SUPPLY	5,869.48
09473	INITIATIVE MEDIA AUSTRALIA PTY LTD	5,787.71
02305	MAJESTIC PLUMBING	5,710.76
05969	C TROLIO & I TROLIO T/AS RUCK ROVER GENERAL STORE	5,500.00
08630	CORPORATE GOVERNANCE RISK PTY LTD	5,500.00
09714	ESCAPE THIS PTY LTD	5,500.00
13120	BG & E PTY LTD	5,500.00
09269	RICOH AUSTRALIA PTY LTD	5,334.13
54429	MALCOLM THOMPSON PUMPS PTY LTD	5,303.39
17119	CENTRECARE CORPORATE	5,065.50
09640	MILLS OAKLEY	4,950.00
25423	DARDANUP BUTCHERING UNIT TRUST T/AS DARDANUP BUTCHERING CO	4,796.49
08516	OCTAGON LIFTS PTY LTD	4,709.49
87710	TOTAL EDEN PTY LTD	4,696.17
07356	CASE INVESTMENTS PTY LTD T/AS SOS MARINE	4,675.00
07904	NETSTAR AUSTRALIA PL T/AS PINPOINT COMMUNICATIONS PTY LTD	4,670.60
09763	THE TRUSTEE FOR PAM FAMILY TRUST T/AS PROFESSIONAL ARTS	4,653.00
09621	BIO SURFACES PTY LTD	4,582.07
09610	THE TRUSTEE FOR THE QUITO PTY LTD T/AS BENARA NURSERIES	4,562.69
01314	IRON MOUNTAIN AUSTRALIA GROUP PTY LTD	4,538.48
07173	INTEGRITY SAMPLING (WA)	4,521.00
05035	CNW PTY LTD T/AS CNW ELECTRICAL WHOLESALE & ENERGY SOLUTIONS	4,413.42
07584	ROWSON'S PLUMBING SERVICES PTY LTD	4,376.09
05085	GAVIN CHARLES BURGESS	4,224.00
06241	AUSTRALIA POST(677495)	4,136.97
00530	MCMULLEN NOLAN GROUP PTY LTD	4,131.60
09661	MODUS COMPLIANCE PTY LTD	4,070.00
08699	AIMSUN PTY LIMITED	3,960.00
19445	CITY OF STIRLING	3,873.90
06436	DORMAKABA AUSTRALIA PTY LTD	3,865.98
59845	LGRCEU	3,813.06
000-0		5,015.00

03364		3,771.31
39620	HAYS PERSONNEL SERVICES (AUST) PTY LTD	3,757.91
07383	ELEMENT ADVISORY PTY LTD T/AS THE PLANNING GROUP WA PTY LTD	3,729.00
03942	TRUGRADE PTY LTD	3,663.00
08452	MARK KELLY T/AS WIZARD TRAINING SOLUTIONS	3,630.00
05421	BLACKWOODS ATKINS	3,609.04
04141	WAVESOUND PTY LTD	3,604.70
09154	CTA (WA) PTY LTD	3,603.60
03786	ALANA HALL	3,512.10
09410	ACCESS ICON PTY LTD T/AS CASCADA GROUP	3,387.45
09325	BIG ISSUE IN AUSTRALIA LIMITED T/AS THE BIG ISSUE	3,361.95
75061	THE ROYAL LIFE SAVING SOCIETY WA INC	3,352.90
09258	DATACOM SYSTEMS (AU) PTY LTD	3,347.66
08403	TRAVIS HAYTO PHOTOGRAPHY	3,335.75
43888	ID SUPPLIES PTY LTD	3,211.45
89545	ULTIMO CATERING & EVENTS PTY LTD	3,181.91
09497	WITH ARCHITECTURE STUDIO PTY LTD	3,168.00
64286	PARALLAX PRODUCTIONS PTY LTD	3,116.36
49461	KONE ELEVATORS PTY LTD	3,113.60
09795	GLBTI RIGHTS IN AGEING INC (GRAI)	3,000.00
01141	RETECH RUBBER	2,992.00
05442	LOCAL GOVERNMENT PROFESSIONALS AUSTRALIA WA	2,970.00
07136	AUSTRALIA POST	2,936.81
06923	OSHGROUP PTY LTD	2,921.25
39299	HAMES SHARLEY (WA) PTY LTD	2,845.13
07809	PERTH TEMPORARY FENCING	2,772.00
81030	SPANDEX ASIA PACIFIC P/L	2,761.41
00400	ALL FLAGS SIGNS AND BANNERS	2,654.30
07366	WRC MECHANICAL WA	2,642.20
09587	STARMIXHOLDINGS PTY LTD T/AS IMAGE BOLLARDS	2,640.00
09257	J.H. FLUID TRANSFER SOLUTIONS PTY LTD T/AS PIRTEK MALAGA	2,620.41
91810	UNITED EQUIPMENT PTY LTD T/AS UNITED FORKLIFT AND ACCESS SOL	2,576.71
31497	ELLIOTTS IRRIGATION PTY LTD	2,545.40
19410	CITY OF PERTH STAFF SOCIAL CLUB	2,520.00
10950	BLADON WA P/L	2,508.00
05344	KODAK ALARIS AUSTRALIA PTY LTD	2,464.00
07770	WEST BUILD PRODUCTS PTY LTD	2,437.60
09676	OLIVIA JANE BEUKES T/AS RUSTIC, WHITE & WOOD	2,427.00
08271	WINDOW WIPERS	2,365.00
46657	JOHN TIERNEY	2,305.00
		2,301.00
09695	THE TRUSTEE FOR CORNERSTONE LEGAL TRUST T/AS CORNERSTONE LEG	
13790	BUNNINGS BUILDING SUPPLIES P/L	2,097.88
14611	CALTEX AUSTRALIA PETROLEUM PTY LTD	2,085.14
04330	MFP SYSTEMS PTY LTD	2,084.50
04422	IMAGE SOURCE DIGITAL SOLUTIONS	1,966.30
07368	SCOTSWOOD PTY LTD T/AS E-QUAL(ENHANCING QUALITY)	1,958.00

04251	ISUBSCRIBE PTY LTD	1,932.05
09139	DULUXGROUP(AUSTRALIA)PTY LTD T/AS DULUX AUSTRALIA	1,864.70
38381	STRATAGREEN	1,845.14
09702	PERTH MATERIALS BLOWING PTY LTD	1,815.00
36700	GHD PTY LTD	1,815.00
02242	GLOBAL AUTOCOAT PTY LTD	1,791.33
09057	TSTEE GREEN F/TRUST & TSTEE HOOD F/TRUST T/A OFFICE MILK SUP	1,774.29
04594	JAPANESE TRUCK & BUS SPARES PTY LTD	1,683.80
06037	MOW MASTER TURF EQUIPMENT	1,669.05
82140	STATEWIDE CLEANING SUPPLIES	1,666.27
75121	RSEA PTY LTD	1,662.53
06506	SURVEYTECH TRAFFIC SURVEYS PTY LTD	1,650.00
06917	MICKTRIC EVENTS	1,650.00
87853	T QUIP	1,628.35
01150	EMPIRED LIMITED	1,578.50
09337	SELECT FRESH PTY LTD	1,551.19
07751	ALLMAKES PTY LTD T/AS BRANDWORX AUSTRALIA	1,539.65
09723	CHRISTOPHER WILLIAM GRIFFITHS T/ AS VISUAL MANAGEMENT	1,534.50
01471	NESPRESSO	1,497.70
42210	HOSPITAL BENEFIT FUND OF WA	1,489.70
06560	IBC DIGITAL	1,462.46
09201	WOOD AND GRIEVE ENGINEERS LTD	1,430.85
07080	AUSTRALIAN SERVICES UNION	1,398.60
09500	GPC ASIA PACIFIC PTY LTD T/AS COVS	1,393.18
01490	INTERNATIONAL ART SERVICES	1,386.94
91827	WA HINO SALES & SERVICES	1,379.12
05671	SOIL'N SAND PTY LTD	1,368.75
09163	THE EVENT MILL PTY LTD T/ASKARTEL BAR	1,353.00
09293	THE TRUSTEE FOR KOJONUP UNIT TRUST T/AS BJ SYSTEMS	1,320.00
90225	VALVOLINE (AUSTRALIA) PTY LTD	1,288.44
06461	QUANTUM BUILDING SERVICES	1,277.34
62600	NVMS PTY LTD	1,265.00
14601	CABCHARGE AUSTRALIA PTY LTD	1,203.71
31850	FARINOSI & SONS PTY LTD	1,195.04
01015	RORIE SPARE	1,189.25
07602	EXECUTIVE RISK SOLUTIONS(AUSTRALIA)PTY LTD	1,188.00
01792	DESIGN EDGE	1,166.00
28911	THE TRUSTEE FOR ILLION AUSTRALIA UNIT TRUST T/AS MILTON GRAH	1,137.29
08905	EASY ACCESS SCAFFOLDING PTY LTD T/AS THE HOSE MECHANIC	1,126.00
54400	MAJOR MOTORS PTY LTD	1,120.00
17878	CHEMFORM	1,092.74
		-
07854 07554	URBAQUA LTD TCE SERVICES PTY LTD T/AS TRAINING COURSE EXPERTS	1,089.00
07554		1,080.00
09720		1,080.00
01722	ROSMECH SALES AND SERVICE PTY LTD	1,042.46
11380	BOFFINS BOOKSHOP PTY LTD	1,040.07

07336	PAULL & WARNER ACCIDENT REPAIR CENTRE PERTH PTY LTD	1,037.36
09039		1,023.00
04934	ADVANCE PRESS(2013)PTY LTD	1,001.00
00150	BROOK & MARSH PTY LTD	990.00
06187		981.88
00600	AUSTREND INTERNATIONAL PTY LTD.	976.80
01556	LOCK STOCK AND FARRELL LOCKSMITH PTY LTD	969.00
09684		962.50
82282	CSP GROUP PTY LTD T/AS STIHL SHOP OSBORNE PARK	950.50
05849	WEST COAST SPRING WATER PTY LTD T/AS AUSSIE NATURAL SPRING W	935.00
87590		915.90
72960	A RICHARDS PTY LTD T/AS RICHGRO GARDEN PRODUCTS	899.80
03492	SONIC HEALTHPLUS PTY LTD	870.10
17280	CFMEU MINING & ENERGY DIVISION	864.00
01720	AIR & POWER	853.60
06960	THE TRUSTEE FOR D & H TRUST & J & T F/T T/AS TEKDIS	846.45
09440	THE TRUSTEE FOR THE CHISHOLM FAMILY TRUST T/AS BIRDS EYE MED	836.00
07238	LOCAL COMMUNITY INSURANCE SERVICES	826.33
08176	BAREFOOT MEDIA CO	825.00
01379	ADVANCED AUTOLOGIC	820.00
77015	SCARBORO TOYOTA	813.14
09567	KOMPAN PLAYSCAPE PTY LTD	781.00
05296	MASTEC AUSTRALIA PTY LTD	770.00
08540	PLANT FORCE INVESTMENTS PTY LTD T/AS PLANTRITE	758.45
94709	WESTERN RESOURCE RECOVERY PTY LTD	757.90
01982	WESTBOOKS	757.32
01465	AIBS WA CHAPTER	750.00
04219	KESTON AUSTRALIA PTY LTD	738.65
09288	THE TRUSTEE FOR TWO FEET AND A HEARTBEAT UNIT TRUST	726.00
59891	SMC CORPORATION (AUSTRALIA) PTY LTD	711.04
01057	ILLION AUSTRALIA PTY LTD T/AS TENDERLINK.COM	687.50
64060	THE TRUSTEE FOR THE PETTIT FAMILY TRUST T/AS P&M AUTOMOTIVE	686.40
09189	GPC ASIA PACIFIC PTY LTD T/AS NAPA	673.31
85320	TENNANT AUSTRALIA	662.75
08581	GRENSHED PTY LTD T/AS LIVING TURF	651.20
02029	CLEVERPATCH	635.30
77046	STS HEALTH	634.07
05730	CIVIC LEGAL	623.70
59072	M P ROGERS & ASSOCIATES PTY LTD	620.92
40430	HEALTH INSURANCE FUND OF WA	604.96
09671	PENNANT HOUSE PTY LTD T/AS PENNANT HOUSE	600.00
06454	THE TRUSTEE FOR PT TRUST T/AS PUKUNUI TECHNOLOGY	594.00
04454	MESSAGENET PTY LTD	582.14
04620	LINFOX ARMAGUARD PTY LTD T/AS ARMAGUARD	527.00
99999	SUNDRY CREDITOR	518.20
02472	ECOLO WA	500.50

09746	PEDDLE PERTH PTY LTD T/AS PEDDLE PERTH	500.00
27600		497.00
03691	THE TRUSTEE FOR KANDIAH FAMILY TRUST NO 2 T/AS WATER2WATER	484.00
42218	CHANDLER MACLEOD LTD	476.70
02172	PARAMOUNT BUSINESS SUPPLIES	476.30
29450	EBSCO AUSTRALIA	476.30
08897	ANTHONY BENCH T/AS KLEEN WEST DISTRIBUTORS	474.99
08769	LENARA NOMINEES PTY LTD T/AS PERTH NEWS DELIVERY	472.10
08681	TAK SHUN DICKSON CHEUNG - TAKO PRINT SOLUTIONS	463.20
56750	METRO FILTERS	458.00
11350	BOC GASES AUSTRALIA LTD	457.62
08600	JACOBS DOUWE EGBERTS AU PTY LTD	453.60
03050	AUTO EXTRA	450.00
09779	GARDEN CITY PLANTERS PTY LTD T/AS GARDEN CITY PLASTICS	448.96
08973	EXPO SIGNAGE AND DIGITAL PTY LTD T/AS BOKAY SIGNAGE	443.63
03889	BUSINESS FOUNDATION INC	440.00
16995	CENTRAL CITY MEDICAL CENTRE	438.90
08344	LE TOBOGGAN	414.50
09305	THE GRIFFITH FAMILY TRUST T/AS SUPERSTOCK SERVICES	409.11
03212	O'BRIEN HARROP ACCESS PTY LTD	396.00
09595	CAROL MITCHELL	391.95
09762	OSBORNE AUTOS PTY LTD T/AS OSBORNE PARK RENAULT/SUZUKI AND	391.48
81990	DEPARTMENT PREMIER & CABINET - STATE LAW PUBLISHER	374.52
43391	HYDROQUIP PUMPS	374.00
09437	OFFICEASY PTY LTD T/AS OFFICE BASE	369.00
09767	MEGAN ANDERSON T/AS HANGDOG	368.00
06699	AUSTRALIAN INSTITUTE OF MANAGEMENT	363.00
05026	WHEN ADAM MET EVE	360.00
08299	PERTH CITY FARM INC	357.50
14597	HOLCIM(AUSTRALIA)PTY LTD	351.56
09782	THE TRUSTEE FOR THE YELLOWSTONE UNIT TRUST T/AS	330.00
07797	REBECCA LOUISE KRAWCZUK	325.00
00417	REFACE INDUSTRIES PTY LTD	322.72
06607	BROWNES FOODS OPERATIONS PTY LTD	312.24
09764	DANIELA DOMENIQUE RUSSO	300.00
76340	SANAX	296.56
08390	BARNETTS (WA)PTY LTD	294.25
09286	AQUAMONIX PTY LTD	273.90
09599	CATHERINE JANET BROWN	267.75
08203	MRS THERESA WALLEY	250.00
08411	MARGARET CULBONG	250.00
08429	ALBERT MCNAMARA	250.00
08429	IRENE MCNAMARA	250.00
08618	MURIEL BOWIE	250.00
08631	CENTRAL CITY HEALTH PROFESSIONALS	235.00
15710	CAPITAL APPLIANCES PTY LTD T/AS CITY RETRAVISION	235.00
15710		225.00

		004.50
07376		224.50
09703	DAVID YEUNG T/AS CAR CARE(WA)KEWDALE	210.00
05784	JOHN ROY PERRY T/AS THE MUCKY DUCK BUSH BAND	200.00
08048	CLARE THERESA RYAN	200.00
07889	FLURO TRAINING PTY LTD	198.00
04769	AUSTRALIAN ACADEMY OF TAI CHI (WA)	195.00
06039	JB HI-FI GROUP PTY LTD T/AS JB HI-FI COMMERCIAL	185.00
05219	LATERAL(W.A)PTY LTD	181.50
89689	UES (INT'L) PTY LTD T/AS UES INTERNATIONAL	177.10
08496	WESTERN EDGE LANDSCAPES	176.00
56251	MERCURY	175.88
00410	ABLE WESTCHEM(BORVEK PTY LTD)	166.06
03235	TRUCK CENTRE (WA) PTY LTD	165.40
07338	WESTERN METROPOLITAN REGIONAL COUNCIL	162.80
09177	THE TRUSTEE FOR THE D & J ROSE FAMILY TRUST T/A POOLEGRAVE	161.16
12140	BOYA MARKET GARDEN EQUIPMENT PTY LTD	157.88
09577	ELAN ENERGY MATRIX PTY LTD	156.34
09284	MELANIE DIWATA GRIFFITHS	150.00
06724	BULLANT SECURITY PTY LTD	146.92
49760	KWIK KOPY PRINTING	144.24
03287	CANON PRODUCTION PRINTING AUSTRALIA PTY LTD	142.93
00481	WEST COAST SHADE	132.00
06892	CHAIN APPLICATIONS PTY LTD T/AS THE RIGGING SHED	131.34
08865	DRY CLEANING EXPRESS PTY LTD T/AS DRYCLEAN & LAUNDRY EXPRESS	123.20
06587	BUNGAREE LAUNDRY SERVICES	121.00
01422	ROBERT GRIFFIN	120.00
01779	ART FROM THE HEART PRODUCTIONS PTY LTD	120.00
03619	HILARY NORMA EVERARD	120.00
09310	LINDA CONLEY	120.00
76010	ST JOHN AMBULANCE AUSTRALIA	120.00
78450	SHERIDANS FOR BADGES	112.32
09230	TRUSTEE FOR THE CHELMSFORD TRUST T/AS ST ANNE'S FLORISTS & G	111.00
09807	HEALTH SUPPORT SERVICES	105.60
07483	GAYE MARIE MCMATH	104.55
05734	KOTT GUNNING	103.84
35905	ELGAS SWAP AND GO	88.62
68056	THE PLASTIC DISPLAY PEOPLE	84.70
03208	THE TRUSTEE FOR JKL TRUST T/AS 3 MONKEYS AUDIOVISUAL PTY LTD	71.64
06099	MULTI FIX WA	66.33
07363	VIP SECURITY INDUSTRIES PTY LTD T/AS THREAT PROTECT	66.00
09601	JEAN MACKIE	65.25
85750	WATERLOGIC AUSTRALIA PTY LTD	62.70
04529	CAT WELFARE SOCIETY INC T/AS CAT HAVEN	
04529 08060		50.00 49.50
	SHRED-X PTY LTD	
09090	NEVERFAIL SPRINGWATER LIMITED	46.80
31912	ELEMENT14 PTY LTD	46.26

07608	ROADS CORPORATION T/AS VICROADS	42.90
09594	JOAN HUNTER	41.41
08298	OPM(2012)PTY LTD T/AS OSBORNE PARK MAZDA	19.20
	Grand Totals COP Payroll September 2020 Bank Charges September 2020	35,335,365.71 5,148,351.68 95,532.08 40,579,249.47

Account Name Number/CCY Company Bank				an ann - 100n	
Country on Device	: COP MUNI TRANSAC : 016002-835673318 (AUD) : CITY OF PERTH : ANZ Bank, Australia	SAC 8 (AUD) lia	Opening Balance (Oct 01, 2020) Closing Balance (Oct 01, 2020) Opening Available Balance (Oct 01, 2020) Closing Available Balance (Oct 01, 2020)	Opening Balance (Oct 01, 2020) : Closing Balance (Oct 01, 2020) : vailable Balance (Oct 01, 2020) : vailable Balance (Oct 01, 2020) :	40.80 0.00 40.80
country or region	: Australia	ž			0.0
Post Date Value Date Opening balance for Oct 01, 2020	Tran Type	Bank Reference	Narrative	Debit	Credit 40.80
Oct 01, 2020 Oct 01, 2020	AFT DR		AFT.	86.995.63	
Oct 01, 2020 Sep 30, 2020	FEE	:	SVC FEE ACCOUNT SERVICE FEE SVC FEE FROM A/C NO 8356 73342 EFF DATE 30 SEP 20	2.35	
Oct 01, 2020 Oct 01, 2020	PAYMENT	MERCHANT FEE	PAYMENT MERCHANT FEE TO ANZ BANK	1,237.52	
Oct 01, 2020 Oct 01, 2020	PAYMENT	MERCHANT FEE	PAYMENT MERCHANT FEE TO ANZ BANK	6,495.94	
Oct 01, 2020 Oct 01, 2020	TRANSFER	CABLE LAYERS	TRANSFER CABLE LAYERS FROM Cable Layers Aus		8,717.04
Oct 01, 2020 Oct 01, 2020	PAYMENT	MERCHANT FEE	PAYMENT MERCHANT FEE TO ANZ BANK	14,363.07	
Oct 01, 2020 Oct 01, 2020	TRANSFER	2067807	TRANSFER 2067807 FROM MAIN ROADS WESTE		20,088.21
Oct 01, 2020 Oct 01, 2020	POS CR	POS1890384	ANZ EFTPOS VICTORIA PARK ON STRPOS 1890384		2,326.33
Oct 01, 2020 Oct 01, 2020 Oct 01 2020 Oct 01 2020	POS.CR	POS0371245 PDS0343614	ANZ EFTPOS OLTY OF PERTH PARKINPOS0371245 ANV FETPOS CITY OF PERTH PARKINPOS0334514		20,015.97
Debit/Credit totals for Oct 01, 2020	20		5 Debits and 5 Credits	109.094.51	109.135.31
Closing balance for Oct 01, 2020					0.00
Debit/Credit totals for Oct 01, 2020	50		5 Debits and 5 Credits	- ax, 048-88	I CHARTERIN
				, , , ,	

Page 1 of 2 Australia and New Zealand Banking Group Limited ABN 11 005 357 522

Report generated by SHAHRCIT on Oct 02, 2020 @ 10:53:37

Control Reader Control Vertication Control Vertication Contrelevel Contrelevel Control Vertication Control Verticat	NZNZ (Sep 30, 2020	Sep 30, 2020
UD) Coloring Batrance (sep 30, 2020) :: Coloring Available Batrance (sep 30, 2020) :: A.F.T.FEE A.F.T.SERVICE FEE Dokt Imatrix Numerical Numerical Dokt Imatrix Svice FEE Account SERVICE FEE 35.00 Imatrix Numerical 30.011.30 Imatrix Sciences 20.011.30 Imatrix Sciences 20.011.30	Account Name	:	COP MUNI TRAN	SAC		Opening Balance (Sep 30, 2020) :	0.00
Opening Available Balance (Sep 30, 2020) : Urk Kafrence Dobt Intertine Marrine Dobt Intertine Arr.1, FEE AF.1, SERVICE FEE 7.80 Strend Arr. Strend Arr.1, SERVICE FEE 3.00 Intertine Arr.1, FEE AF.1, SERVICE FEE 3.00 Intertine Arr.1, SERVICE FEE 3.00	Jumber/CCY		016002-83567331	18 (AUD)		Closing Balance (Sep 30, 2020) :	-40.80
Cooling Available Batanos (Sep 30, 2020) : ant Forkenono Dotot Image: Support of the second of the	Company		CITY OF PERTH			Opening Avallable Balance (Sep 30, 2020) :	0.00
ark Followerse Marration Dot ark Followerse Marration Dot ark Followerse SVC FEE ACCOUNT SERVICE FEE Table ark Followerse SVC FEE ACCOUNT SERVICE FEE Table ark Followerse SVC FEE ACCOUNT SERVICE FEE Table ark Followerse Avx EFT POSS NUCH FEE Table brindsate Avx EFT POSS NUCH FEE Table consultation Avx EFT P	ank		ANZ Bank, Austral	lia			-40.80
and Reference Namedyo Manadoo Namedyo	ountry or Region		Australia				
Even of the second service FEE Survey of the service FEE			ın Type	Bank Reference	Narrative	Debit	Credi
1 Australia 2 2 SVC FEE ACCOUNT SERVICE FEE 7.80 3 A.F.I. FEE A.F.I. SERVICE FEE 33.00 F19032841 IRANSFER ET 1002014 FARWON SORIS (1995) 30.00 05180084 Aust ET 1002014 FARWON SORIS (1995) 30.00 05180084 Aust ET 1002014 FARWON SORIS (1995) 30.00 05093814 Aust ET 1002014 (10015) 30.00 05093814 Bablis and 4 Credis 40.00	Opening balance for	. Sep 30, 2020					0.00
Since Service FEE AF.T. FEE AF.T. SERVICE FEE AF.T.T. SERVICE FEE AF.T.T. SERVICE FEE AF.T. SERVICE FEE AF.T.T. SERVICE FEE AF.T.T. SERVICE FEE AF.T. SERVICE FEE AF.T.T. SERVICE FEE AF.T.T. SERVICE FEE AF.T. SERVICE FEE	Sep 30, 2020 Se	p 30, 2020 AF1	EDR	:	AFT	80,060.50	
Contract of the second se			Ш		SVC FEE ACCOUNT SERVICE FEE	7.80	
FIG02841 TrANSFER EFT POS WOT CRIM PARK ON STREPOSITION 0.0603616 AVE EFT POS OT IY OF PERMIN POS 031 245 24 0.0603616 AVE EFT POS OT IY OF PERMIN POS 031 245 24 0.0603616 AVE EFT POS OT IY OF PERMIN POS 031 245 24 0.060363614 AVE EFT POS OT IY OF PERMIN POS 031 245 24 0.060363614 AVE EFT POS OT IY OF PERMIN POS 031 245 24 0.060363614 AVE EFT POS OT IY OF PERMIN POS 034 2514 80 10.060363614 3 Debits and 4 Credits 80 11.000 3 Debits and 4 Credits 80			Ш	:	A.F.T. FEE A.F.T. SERVICE FEE	33.00	
OSIBBOOK AVE EFTPOS VICTORIA PARKON STRPOS IS80364 AVE OSIGNTERS AVE EFTPOS OIT VOF PERTIF PARKON OSIGNTERS 80 OSIGNTERS AVE EFTPOS OIT VOF PERTIF PARKON OSIGNTERS 80 OSIGNTERS AVE 80 80 OSIGNTERS 3 Debits and 4 Credits 80 80 3 Debits and 4 Credits Ave 80 80	2020	, 2020	ANSFER	EFT6032947	TRANSFER EFT6032947 FROM ColliersVoda	fone	2,225.7
3 Debits and 4 Credits 80,101.30 80, 100.30 80, 100.30	Sep 30, 2020 Se	19 30, 2020 PO	S CR	POS0371245	ANZ EFTPOS OF Y OF PERTH PARKINPOSO	071245	24,912.8
3 Debtis and 4 Cradis Page 1 of 2 Page 1 of 2 Australia and New Zealand Banking Group Limited ABN 11 005 3	Debit/Credit totals for	r Sep 30. 2020		E DOLODO -	3 Debits and 4 Credits	80.101.30	80.060.50
3 Debtis and 4 Credits	Closing balance for 5	Sep 30, 2020					-40.80
	Debit/Credit totals for	ır Sep 30, 2020	с. С	5 . 	3 Debits and 4 Credits	80,101.30	80,060.50
	eport generated by 5	SHAHRCIT on Oct	01, 2020 @ 10:51	3.20		Pa Australia and New Zealand Banking Group Limited #	age 1 of 2 ABN 11 005 357 522





Report from	01/09/2020	0
Report to	30/09/2020	CI
Description	%DE Reject Return Fee%	C

Opening balance	Not available
Closing balance	Not available
Currency	AUD
· · · · · · · · · · · · · · · · · · ·	

Account number: 600012320211

Date	Transaction Detail	Debit	Credit	Balance
30/09/2020	(T) DE Reject Return Fee	22.50		26,905,074.99
18/09/2020	(T) DE Reject Return Fee	2.50		41,975,328.15
11/09/2020	(T) DE Reject Return Fee	5.00		21,281,634.42
04/09/2020	(T) DE Reject Return Fee	5.00		17,885,151.97
	No. of transactions	4	0	
	Total debits			\$35.00
	Total credits			\$0.00

Transaction details contained in this report should not be relied upon for audit or reconciliation purposes. For audit and reconciliation purposes customers are advised to always use account statements issued by the Bank in accordance with the applicable account Terms and Conditions.





Report from	23/09/2020
Report to	02/10/2020
Description	%merchant fee%

Opening balance	Not available
Closing balance	Not available
Currency	AUD

Account name: CITY OF PERTH - MUNICIPAL

Account number: 600012320211

Date	Transaction Detail	Debit	Credit	Balance
02/10/2020	CBA MERCHANT FEE 5353109696618261 Value Date: 30/09/2020	2,762.60		29,410,210.39
02/10/2020	CBA MERCHANT FEE 5353109698451400 Value Date: 30/09/2020	51.88		29,412,972.99
02/10/2020	CBA MERCHANT FEE 5353109691010062 Value Date: 30/09/2020	105.87		29,270,717.64
02/10/2020	CBA MERCHANT FEE 5353109696848357 Value Date: 30/09/2020	3,117.45		29,270,823.51
02/10/2020	CBA MERCHANT FEE 5353109696596496 Value Date: 30/09/2020	0.05		29,273,940.96
02/10/2020	CBA MERCHANT FEE 5353109696836392 Value Date: 30/09/2020	808.71		29,273,941.01
02/10/2020	CBA MERCHANT FEE 5353109696872001 Value Date: 30/09/2020	2,941.44		29,274,749.72
02/10/2020	CBA MERCHANT FEE 5353109697952041 Value Date: 30/09/2020	54.16		29,277,691.16
02/10/2020	CBA MERCHANT FEE 5353109696596484 Value Date: 30/09/2020	590.99		29,277,745.32
02/10/2020	CBA MERCHANT FEE 5353109698392572 Value Date: 30/09/2020	69.28		29,278,336.31
02/10/2020	CBA MERCHANT FEE 5353109698464716 Value Date: 30/09/2020	84.24		29,278,405.59
02/10/2020	CBA MERCHANT FEE 5353109697964031 Value Date: 30/09/2020	51.24		29,278,489.83
02/10/2020	CBA MERCHANT FEE 5353109697953379 Value Date: 30/09/2020	82.86		29,278,541.07
02/10/2020	CBA MERCHANT FEE 5353109696439718 Value Date: 30/09/2020	51.63		29,278,623.93
02/10/2020	CBA MERCHANT FEE 5353109698040291 Value Date: 30/09/2020	49.50		29,278,675.56

1 of 3

Date	Transaction Detail	Debit	Credit	Balance
02/10/2020	CBA MERCHANT FEE 5353109696619599 Value Date: 30/09/2020	2,251.19		29,278,725.06
02/10/2020	CBA MERCHANT FEE 5353109697268361 Value Date: 30/09/2020	783.28		29,280,976.25
02/10/2020	CBA MERCHANT FEE 5353109697288621 Value Date: 30/09/2020	1,115.32		29,281,759.53
02/10/2020	CBA MERCHANT FEE 5353109696571190 Value Date: 30/09/2020	1,060.46		29,282,874.85
02/10/2020	CBA MERCHANT FEE 5353109696755483 Value Date: 30/09/2020	145.00		29,283,935.31
02/10/2020	CBA MERCHANT FEE 5353109698440748 Value Date: 30/09/2020	79.32		29,284,080.31
02/10/2020	CBA MERCHANT FEE 5353109697966696 Value Date: 30/09/2020	72.59		29,284,159.63
02/10/2020	CBA MERCHANT FEE 5353109698451722 Value Date: 30/09/2020	50.15		29,284,232.22
02/10/2020	CBA MERCHANT FEE 5353109698076224 Value Date: 30/09/2020	57.23		29,284,282.37
02/10/2020	CBA MERCHANT FEE 5353109697977335 Value Date: 30/09/2020	50.93		29,284,339.60
02/10/2020	CBA MERCHANT FEE 5353109698077563 Value Date: 30/09/2020	51.44		29,284,390.53
02/10/2020	CBA MERCHANT FEE 5353109696380694 Value Date: 30/09/2020	2,762.62		29,284,441.97
02/10/2020	CBA MERCHANT FEE 5353109697270690 Value Date: 30/09/2020	393.52		29,287,204.59
02/10/2020	CBA MERCHANT FEE 5353109697293331 Value Date: 30/09/2020	2,816.70		29,287,598.11
02/10/2020	CBA MERCHANT FEE 5353109690281165 Value Date: 30/09/2020	49.50		29,290,414.81
02/10/2020	CBA MERCHANT FEE 5353109698417829 Value Date: 30/09/2020	28,289.06		29,290,464.31
02/10/2020	CBA MERCHANT FEE 5353109691010086 Value Date: 30/09/2020	124.10		29,318,753.37
02/10/2020	CBA MERCHANT FEE 5353109697278767 Value Date: 30/09/2020	5,080.28		29,318,877.47
02/10/2020	CBA MERCHANT FEE 5353109697294670 Value Date: 30/09/2020	4,802.16		29,323,957.75
02/10/2020	CBA MERCHANT FEE 5353109696835065 Value Date: 30/09/2020	401.34		29,328,759.91

Account number: 600012320211

Date	Transaction Detail	Debit	Credit	Balance
02/10/2020	CBA MERCHANT FEE 5353109696199720 Value Date: 30/09/2020	1,035.56		29,329,161.25
02/10/2020	CBA MERCHANT FEE 5353109697965357 Value Date: 30/09/2020	51.09		29,330,196.81
02/10/2020	CBA MERCHANT FEE 5353109698066954 Value Date: 30/09/2020	79.00		29,330,247.90
02/10/2020	CBA MERCHANT FEE 5353109696263598 Value Date: 30/09/2020	89.46		29,330,326.90
02/10/2020	CBA MERCHANT FEE 5353109696209634 Value Date: 30/09/2020	2,085.59		29,330,416.36
	No. of transactions	40	0	
	Total debits			\$64,598.79
	Total credits			\$0.00

Transaction details contained in this report should not be relied upon for audit or reconciliation purposes. For audit and reconciliation purposes customers are advised to always use account statements issued by the Bank in accordance with the applicable account Terms and Conditions.





CommBiz Transaction History

Report from	15/09/2020	Ор
Report to	15/09/2020	Clo
Description	%FEE%	Cu

Opening balance	Not available
Closing balance	Not available
Currency	AUD

Account name: CITY OF PERTH - MUNICIPAL

Account number: 600012320211

Date	Transaction Detail	Debit	Credit	Balance
15/09/2020	(T) COMMBIZ FEES TRANS FEES-0003524	94.95		24,786,099.34
15/09/2020	(T)BPAY FEE TRANS FEES-0003524	1,726.29		24,786,194.29
15/09/2020	ACC SERV FEE TRANS FEES-0003524	56.80		24,787,920.58
15/09/2020	COMMBIZ FEES TRANS FEES-0003524	37.00		24,787,977.38
	No. of transactions	4	0	
	Total debits			\$1,915.04
	Total credits			\$0.00

Transaction details contained in this report should not be relied upon for audit or reconciliation purposes. For audit and reconciliation purposes customers are advised to always use account statements issued by the Bank in accordance with the applicable account Terms and Conditions.



Account Statement Report Sep 30, 2020

Account Name : COP MUNI TRANSAC			Opening Balance (Sep 30, 2020) :	0.00		
Number/CCY		: 016002-83567	73318 (AUD)		Closing Balance (Sep 30, 2020) :	-40.80
Company		: CITY OF PER	TH		Opening Available Balance (Sep 30, 2020) :	0.00
Bank		: ANZ Bank, Au	ıstralia	Closing Available Balance (Sep 30, 2020) :		
Country or Regi	ion	: Australia				
Post Date	Value Date	Tran Type	Bank Reference	Narrative	Debit	Credit
Opening balan	ce for Sep 30, 202	20				0.00
30,						
Sep 30, 2020	Sep 30, 2020	FEE		SVC FEE ACCOUNT SERVICE FEE	7.80	
Sep 30, 2020	Sep 30, 2020	FEE		A.F.T. FEE A.F.T. SERVICE FEE	33.00	
1 /	1 /					

Closing balance Bank Fees for Sep

,

, ,

30, 2020			40.80

Debit/Credit totals for Sep 30, 2020

40.80

40.80





Report from	01/09/2020
Report to	30/09/2020
Description	%amex%

Opening balance	Not available
Closing balance	Not available
Currency	AUD

Account name: CITY OF PERTH - MUNICIPAL

Date	Transaction Detail	Debit	Credit	Balance
30/09/2020	Direct Credit 403697 AMEX GR 67015.35 9798220224		67,015.35	44,982,750.31
30/09/2020	Direct Credit 403697 AMEX GR 30780.70 9790601470		30,780.70	44,915,734.96
30/09/2020	Direct Credit 403697 AMEX GR 246.87 9790539258		246.87	44,884,954.26
29/09/2020	Direct Credit 403697 AMEX GR 80139.60 9798220224		80,139.60	45,867,474.12
29/09/2020	Direct Credit 403697 AMEX GR 19512.12 9790601470		19,512.12	45,787,334.52
29/09/2020	Direct Credit 403697 AMEX GR 371.59 9790539258		371.59	45,767,822.40
28/09/2020	Direct Credit 403697 AMEX GR 2250.05 9790601470		2,250.05	41,819,540.40
28/09/2020	Direct Credit 403697 AMEX GR 980.30 9790601470		980.30	41,817,290.35
28/09/2020	Direct Credit 403697 AMEX GR 34359.50 9790601470		34,359.50	41,816,310.05
28/09/2020	Direct Credit 403697 AMEX GR 1558.31 9790539258		1,558.31	41,781,950.55
28/09/2020	Direct Credit 403697 AMEX GR 3183.30 9790539258		3,183.30	41,780,392.24
28/09/2020	Direct Credit 403697 AMEX GR 3703.08 9790539258		3,703.08	41,777,208.94
28/09/2020	Direct Credit 403697 AMEX GR 50934.90 9798220224		50,934.90	41,773,505.86
28/09/2020	Direct Credit 403697 AMEX GR 61987.40 9798220224		61,987.40	41,722,570.96
28/09/2020	Direct Credit 403697 AMEX GR118048.75 9798220224		118,048.75	41,660,583.56

Date	Transaction Detail	Debit	Credit	Balance
28/09/2020	Direct Credit 403697 AMEX GR 120.00 9791481484		120.00	41,542,534.81
25/09/2020	Direct Debit 125877 AMEX FEE DEBIT 9798220182261SAFGE	1.34		40,685,121.54
25/09/2020	Direct Debit 125877 AMEX FEE DEBIT 9790539258261SAC03	151.92		40,685,122.88
25/09/2020	Direct Debit 125877 AMEX FEE DEBIT 9790601470261SAC13	287.04		40,685,274.80
25/09/2020	Direct Debit 125877 AMEX FEE DEBIT 9798220224261SAFGF	1,104.93		40,685,561.84
25/09/2020	Direct Debit 125877 AMEX FEE DEBIT 9791481484261SADAR	2.07		40,686,666.77
25/09/2020	Direct Credit 403697 AMEX GR 1911.75 9791481484		1,911.75	45,198,133.72
25/09/2020	Direct Credit 403697 AMEX GR 4167.95 9790601470		4,167.95	45,196,221.97
25/09/2020	Direct Credit 403697 AMEX GR 3857.82 9790539258		3,857.82	45,192,054.02
25/09/2020	Direct Credit 403697 AMEX GR 72762.35 9798220224		72,762.35	45,188,196.20
24/09/2020	Direct Credit 403697 AMEX GR 14615.95 9790601470		14,615.95	50,112,639.03
24/09/2020	Direct Credit 403697 AMEX GR 79845.80 9798220224		79,845.80	50,098,023.08
24/09/2020	Direct Credit 403697 AMEX GR 1081.00 9798220182		1,081.00	50,018,177.28
24/09/2020	Direct Credit 403697 AMEX GR 3083.41 9790539258		3,083.41	50,017,096.28
23/09/2020	Direct Credit 403697 AMEX GR 68456.65 9798220224		68,456.65	48,137,399.94
23/09/2020	Direct Credit 403697 AMEX GR 10046.80 9790601470		10,046.80	48,068,943.29
23/09/2020	Direct Credit 403697 AMEX GR 1961.25 9790539258		1,961.25	48,058,896.49
22/09/2020	Direct Credit 403697 AMEX GR 79445.95 9798220224		79,445.95	46,410,301.88
22/09/2020	Direct Credit 403697 AMEX GR 81.00 9798220182		81.00	46,330,855.93
22/09/2020	Direct Credit 403697 AMEX GR 207.35 9791481484		207.35	46,330,774.93

Date	Transaction Detail	Debit	Credit	Balance
22/09/2020	Direct Credit 403697 AMEX GR 10544.80 9790601470		10,544.80	46,330,567.58
22/09/2020	Direct Credit 403697 AMEX GR 325.50 9790539258		325.50	46,320,022.78
21/09/2020	Direct Credit 403697 AMEX GR 9343.75 9798220224		9,343.75	42,272,642.11
21/09/2020	Direct Credit 403697 AMEX GR 1995.95 9798220224		1,995.95	42,263,298.36
21/09/2020	Direct Credit 403697 AMEX GR 10156.25 9798220224		10,156.25	42,261,302.41
21/09/2020	Direct Credit 403697 AMEX GR 135.00 9791481484		135.00	42,251,146.16
21/09/2020	Direct Credit 403697 AMEX GR 1709.00 9790601470		1,709.00	42,251,011.16
21/09/2020	Direct Credit 403697 AMEX GR 7372.75 9790601470		7,372.75	42,249,302.16
21/09/2020	Direct Credit 403697 AMEX GR 20000.00 9790601470		20,000.00	42,241,929.41
21/09/2020	Direct Credit 403697 AMEX GR 1113.29 9790539258		1,113.29	42,221,929.41
21/09/2020	Direct Credit 403697 AMEX GR 2871.36 9790539258		2,871.36	42,220,816.12
21/09/2020	Direct Credit 403697 AMEX GR 3347.43 9790539258		3,347.43	42,217,944.76
18/09/2020	Direct Debit 125877 AMEX FEE DEBIT 9791481484254SAC90	2.87		41,846,645.44
18/09/2020	Direct Debit 125877 AMEX FEE DEBIT 9798220182254SAFH1	1.34		41,846,648.31
18/09/2020	Direct Debit 125877 AMEX FEE DEBIT 9790539258254SACZ4	145.53		41,846,649.65
18/09/2020	Direct Debit 125877 AMEX FEE DEBIT 9790601470254SAC08	433.23		41,846,795.18
18/09/2020	Direct Debit 125877 AMEX FEE DEBIT 9798220224254SAFH2	1,264.42		41,847,228.41
18/09/2020	Direct Credit 403697 AMEX GR 3012.07 9790539258		3,012.07	40,515,572.33
18/09/2020	Direct Credit 403697 AMEX GR 44908.95 9798220224		44,908.95	40,512,560.26
18/09/2020	Direct Credit 403697 AMEX GR 4404.95 9790601470		4,404.95	40,467,651.31

Date	Transaction Detail	Debit	Credit	Balance
17/09/2020	Direct Credit 403697 AMEX GR 35871.20 9798220224		35,871.20	26,981,407.04
17/09/2020	Direct Credit 403697 AMEX GR 81.00 9798220182		81.00	26,945,535.84
17/09/2020	Direct Credit 403697 AMEX GR 8468.60 9790601470		8,468.60	26,945,454.84
17/09/2020	Direct Credit 403697 AMEX GR 3613.56 9790539258		3,613.56	26,936,986.24
16/09/2020	Direct Credit 403697 AMEX GR 16550.35 9798220224		16,550.35	25,774,194.86
16/09/2020	Direct Credit 403697 AMEX GR 100.00 9791481484		100.00	25,757,644.51
16/09/2020	Direct Credit 403697 AMEX GR 4271.90 9790601470		4,271.90	25,757,544.51
16/09/2020	Direct Credit 403697 AMEX GR 2665.17 9790539258		2,665.17	25,753,272.61
15/09/2020	Direct Credit 403697 AMEX GR 22256.65 9798220224		22,256.65	23,780,547.24
15/09/2020	Direct Credit 403697 AMEX GR 81.00 9798220182		81.00	23,758,290.59
15/09/2020	Direct Credit 403697 AMEX GR 853.95 9790601470		853.95	23,758,209.59
15/09/2020	Direct Credit 403697 AMEX GR 419.70 9790539258		419.70	23,757,355.64
14/09/2020	Direct Credit 403697 AMEX GR 3612.75 9798220224		3,612.75	21,505,242.60
14/09/2020	Direct Credit 403697 AMEX GR 2895.35 9798220224		2,895.35	21,501,629.85
14/09/2020	Direct Credit 403697 AMEX GR 7835.45 9798220224		7,835.45	21,498,734.50
14/09/2020	Direct Credit 403697 AMEX GR 150.00 9791481484		150.00	21,490,899.05
14/09/2020	Direct Credit 403697 AMEX GR 501.55 9790601470		501.55	21,490,749.05
14/09/2020	Direct Credit 403697 AMEX GR 13604.80 9790601470		13,604.80	21,490,247.50
14/09/2020	Direct Credit 403697 AMEX GR 2688.25 9790601470		2,688.25	21,476,642.70
14/09/2020	Direct Credit 403697 AMEX GR 1207.86 9790539258		1,207.86	21,473,954.45

Date	Transaction Detail	Debit	Credit	Balance
14/09/2020	Direct Credit 403697 AMEX GR 3549.23 9790539258		3,549.23	21,472,746.59
14/09/2020	Direct Credit 403697 AMEX GR 3939.94 9790539258		3,939.94	21,469,197.36
11/09/2020	Direct Debit 125877 AMEX FEE DEBIT 9798220224247SAFHO	1,177.41		21,140,482.76
11/09/2020	Direct Debit 125877 AMEX FEE DEBIT 9798220182247SAFHN	5.11		21,141,660.17
11/09/2020	Direct Debit 125877 AMEX FEE DEBIT 9790601470247SAC0Y	278.96		21,141,665.28
11/09/2020	Direct Debit 125877 AMEX FEE DEBIT 9790539258247SACZV	239.48		21,141,944.24
11/09/2020	Direct Debit 125877 AMEX FEE DEBIT 9791481484247SAC9N	0.84		21,142,183.72
11/09/2020	Direct Credit 403697 AMEX GR 29376.85 9798220224		29,376.85	19,595,542.94
11/09/2020	Direct Credit 403697 AMEX GR 1411.30 9790601470		1,411.30	19,566,166.09
11/09/2020	Direct Credit 403697 AMEX GR 3277.83 9790539258		3,277.83	19,564,754.79
10/09/2020	Direct Credit 403697 AMEX GR 23730.80 9798220224		23,730.80	23,037,366.14
10/09/2020	Direct Credit 403697 AMEX GR 80.00 9791481484		80.00	23,013,635.34
10/09/2020	Direct Credit 403697 AMEX GR 81.00 9798220182		81.00	23,013,555.34
10/09/2020	Direct Credit 403697 AMEX GR 19465.85 9790601470		19,465.85	23,013,474.34
10/09/2020	Direct Credit 403697 AMEX GR 2791.79 9790539258		2,791.79	22,994,008.49
09/09/2020	Direct Credit 403697 AMEX GR 36978.40 9798220224		36,978.40	22,068,005.21
09/09/2020	Direct Credit 403697 AMEX GR 13264.30 9790601470		13,264.30	22,031,026.81
09/09/2020	Direct Credit 403697 AMEX GR 2435.62 9790539258		2,435.62	22,017,762.51
08/09/2020	Direct Credit 403697 AMEX GR 19000.40 9798220224		19,000.40	20,372,613.20
08/09/2020	Direct Credit 403697 AMEX GR 81.00 9798220182		81.00	20,353,612.80

Date	Transaction Detail	Debit	Credit	Balance
08/09/2020	Direct Credit 403697 AMEX GR 210.00 9791481484		210.00	20,353,531.80
08/09/2020	Direct Credit 403697 AMEX GR 606.50 9790601470		606.50	20,353,321.80
08/09/2020	Direct Credit 403697 AMEX GR 419.92 9790539258		419.92	20,352,715.30
07/09/2020	Direct Credit 403697 AMEX GR 7547.40 9798220224		7,547.40	18,138,319.89
07/09/2020	Direct Credit 403697 AMEX GR 9793.65 9798220224		9,793.65	18,130,772.49
07/09/2020	Direct Credit 403697 AMEX GR 26835.30 9798220224		26,835.30	18,120,978.84
07/09/2020	Direct Credit 403697 AMEX GR 57.00 9791481484		57.00	18,094,143.54
07/09/2020	Direct Credit 403697 AMEX GR 2737.85 9790601470		2,737.85	18,094,086.54
07/09/2020	Direct Credit 403697 AMEX GR 13513.90 9790601470		13,513.90	18,091,348.69
07/09/2020	Direct Credit 403697 AMEX GR 1005.28 9790539258		1,005.28	18,077,834.79
07/09/2020	Direct Credit 403697 AMEX GR 3753.10 9790539258		3,753.10	18,076,829.51
07/09/2020	Direct Credit 403697 AMEX GR 3950.23 9790539258		3,950.23	18,073,076.41
07/09/2020	Direct Credit 403697 AMEX GR 1514.40 9790601470		1,514.40	18,069,126.18
04/09/2020	Direct Debit 125877 AMEX FEE DEBIT 9791481484240SAC82	23.96		17,744,478.70
04/09/2020	Direct Debit 125877 AMEX FEE DEBIT 9798220224240SAFEZ	1,495.91		17,744,502.66
04/09/2020	Direct Debit 125877 AMEX FEE DEBIT 9798220182240SAFEY	0.67		17,745,998.57
04/09/2020	Direct Debit 125877 AMEX FEE DEBIT 9790539258240SACY7	140.86		17,745,999.24
04/09/2020	Direct Debit 125877 AMEX FEE DEBIT 9790601470240SACZ9	85.68		17,746,140.10
04/09/2020	Direct Credit 403697 AMEX GR 3738.39 9790539258		3,738.39	16,410,353.58
04/09/2020	Direct Credit 403697 AMEX GR 13404.20 9798220224		13,404.20	16,406,615.19

Account number: 600012320211

Date	Transaction Detail	Debit	Credit	Balance
04/09/2020	Direct Credit 403697 AMEX GR 2504.55 9790601470		2,504.55	16,393,210.99
03/09/2020	Direct Credit 403697 AMEX GR 11330.60 9798220224		11,330.60	12,837,463.74
03/09/2020	Direct Credit 403697 AMEX GR 81.00 9798220182		81.00	12,826,133.14
03/09/2020	Direct Credit 403697 AMEX GR 14861.60 9790601470		14,861.60	12,826,052.14
03/09/2020	Direct Credit 403697 AMEX GR 14080.10 9790539258	14,080.10		12,811,190.54
02/09/2020	Direct Credit 403697 AMEX GR 21441.00 9798220224			10,502,041.08
02/09/2020	Direct Credit 403697 AMEX GR 4770.80 9790601470		4,770.80	10,480,600.08
02/09/2020	Direct Credit 403697 AMEX GR 2978.66 9790539258		2,978.66	10,475,829.28
01/09/2020	Direct Credit 403697 AMEX GR 21837.30 9798220224		21,837.30	10,845,714.50
01/09/2020	Direct Credit 403697 AMEX GR 538.11 9798220182		538.11	10,823,877.20
01/09/2020	Direct Credit 403697 AMEX GR 368.38 9790539258		368.38	10,823,339.09
	No. of transactions	20	106	
	Total debits			\$6,843.57
	Total credits			\$1,409,030.52

Transaction details contained in this report should not be relied upon for audit or reconciliation purposes. For audit and reconciliation purposes customers are advised to always use account statements issued by the Bank in accordance with the applicable account Terms and Conditions.

Payment De	etails By Inv	oice		TRUS	ST FUND			
From Period	3 To P	eriod 3	From Date 1/09/2020	To Date	30/09/2020			CITY of PERTH
Cheque/EFT Number	Payment Date	Payee						Payment Amount
		Invoice Number	Payment Details			<u>Amount</u>	<u>Discount</u>	<u>PPS</u>

TOTAL PAYMENTS

1

0.00

TRUST FUND

	-							
Cheque/EFT Number	Payment Date	e Paj	vee					Payment Amount
From Period	l 3 To	Period	3	From Date	1/09/2020	To Date	30/09/2020	City of Perth

Summary :

Payments - Trust Fund

0.00

VE IV

2

City of Perth		AP Volume Report by Date Trust Ledger							As At	6/11/2020	
		From Period	3	To Period	3	From Date	1/09/2020	To Date	30/09/2020		
A/C Number	Description				Current Month						

Grand Totals

14.3 Process for the Development of the 2021-2031 Strategic Community Plan

Responsible Officer	Bill Parker, General Manager Corporate Services
Voting Requirement	Absolute Majority
Attachments	Not applicable

Purpose

To seek Council approval of the proposed process for the development of the 2021-2031 Strategic Community Plan.

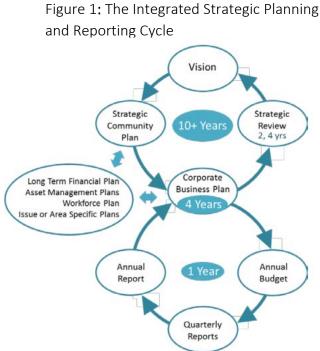
Recommendation

That Council <u>APPROVES</u> the proposed process for the development of the 2021-2031 Strategic Community Plan as follows:

- a) Gather existing engagement data and identify key themes (Nov 2020 Dec 2020)
- b) Perform Community and Elected Member Engagement (Nov 2020 Mar 2021)
- c) Develop the draft Strategic Community Plan (April 2021 June 2021)
- d) Finalise the Strategic Community Plan (July 2021 Sept 2021)

Background

- 1. Section 5.56 of the *Local Government Act 1995* requires all local governments to plan for the future and Division 3 of the Local Government (Administration) Regulations 1996 stipulates that each local government is to have a Strategic Community Plan and a Corporate Business Plan. Specifically, Regulation 19C indicates that:
 - a. A strategic community plan for a district is to cover the period specified in the plan, which is to be at least 10 financial years.
 - b. A strategic community plan for a district is to set out the vision, aspirations and objectives of the community in the district.
 - c. A local government is to review the current strategic community plan for its district at least once every 4 years.
 - d. In making or reviewing a strategic community plan, a local government is to have regard to:
 - *i. the capacity of its current resources and the anticipated capacity of its future resources*
 - *ii.* strategic performance indicators and the ways of measuring its strategic performance by the application of those indicators
 - *iii. demographic trends.*
 - e. A local government is to ensure that the electors and ratepayers of its district are consulted during the development of a strategic community plan and when preparing modifications of a strategic community plan.
 - f. A strategic community plan for a district is to contain a description of the involvement of the electors and ratepayers of the district in the development of the plan or the preparation of modifications of the plan.
- 2. In November 2019, Council approved its Integrated Strategic Planning and Reporting Framework (ISPRF) - a cyclical process which begins with the community vision, aspirations and strategic objectives as reflected in the Strategic Community Plan. identified The priorities are implemented through the Corporate Business Plan, with Asset Management Plans guiding capital works commitments. All these plans are mutually informing and informed by resource constraints as modelled in the City's Workforce and Long Term Financial Plans.



3. The City's previous major SCP review was

performed in 2017. The process cost in excess of \$450,000 and included:

- a. 40 days of engagement, 20 engagement sessions, 1945 engagement participants
- b. A Community and Council deliberation process, including five decision making workshops.

4. Two desktop Reviews were performed of the Strategic Community Plan in 2019 (May and December).

Discussion

- 5. A key element of the State Government requirements is that true community engagement should take place during the development of a local government's Strategic Community Plan. In this context, "community" refers to a group of people living in the Perth Local Government, as well as businesses and community groups in the locality.
- 6. Ultimately, following the community consultation period, the Council sets the local government's strategic and policy directions and makes the final judgement call on the best balance between aspirations and affordability.
- 7. Officers have identified opportunities to reduce the cost and improve the efficiency of the City's engagement process through the identification of key themes from consultation interventions across the city over the past 12 months. Furthermore, it is proposed that the engagement efforts for the development of the Strategic Community Plan and each of the Neighbourhood Plans be combined. Through a combined engagement approach, not only will cost savings be achieved, but also will a good alignment result between the City of Perth Strategic Community Plan and the Neighbourhood Plans. These engagement interactions should also be informative in nature, based on the knowledge of the Elected Members priorities as reflected in their campaigns.
- 8. The City will aim for the "Advanced Standard" (*as per the Integrated Planning and Reporting Advisory Standards September 2016*) to be met for the City of Perth Strategic Community Plan (*See in the "Further information" section for a full summary of these standards*). For the purposes of the City, this means in summary that:
 - a. Community engagement must involve at least 500 or 10% of community members, whichever is fewer, and be conducted by more than two documented mechanisms.
 - b. The Strategic Community Plan must connect most of the activities and services delivered with the community's aspirations
 - c. The Strategic Community Plan must take into account a range of relevant external factors, including relevant plans of State and Commonwealth
- 9. The proposed process for the development of the 2021-2031 Strategic Community Plan is summarised below and incorporates process incorporates all Statutory and Policy requirements. The role of Elected Members in this process is to approve the process, to understand the community aspirations and desired outcomes, and to adopt the Strategic Community Plan. It is anticipated that a draft Strategic Community Plan will be put before Council in accordance with the Strategy Development Policy at the June Council meeting for approval to advertise.

1. Gather existing engagement data and identify key themes (Nov 2020 – Dec 2020)	2. Community and Elected Member Engagement (Nov 2020 – Mar 2021)	3. Develop Draft SCP (April 2021 – June 2021)	4. Finalise SCP (July 2021 – Sept 2021)
 i) Gather data and identify key themes from existing survey and workshop data ii) Perform external environment analysis and benchmarking iii) Identify what has already been done to address identified themes iv) Develop high level communication summary 	 i) Develop scope and procure engagement consultant ii) Proceed with community and stakeholder engagement (includes business and community sector organisations, State, Federal and regional agencies) iii) Elected Member workshop to discuss and prioritise the findings (facilitated by the same consultant) 		i) Advertise Draft SCP ii) Develop final CP from community feedback iii) Test Final SCP with ELT / MLT iv) Submit Final SCP to Council

Figure 2: Proposed process for the development of the 2021-2031 Strategic Community Plan

- 10. Below is a summary of the approaches some of the other Local Governments have followed over past years.
 - a. *City of Melbourne:* The last major review of the SCP was conducted in 2016 and followed the same approach as the City of Perth in 2017. 2,000 people were engaged through over 30 face-to-face events and 2,000 were engaged online.
 - b. *City of Sydney:* The major review of the SCP was conducted in 2017. Engagement is deliberative with in all projects and strategic direction initiatives. Outcomes were leveraged from these interventions to refresh the SCP.
 - c. *City of Adelaide:* The major review of the SCP was conducted in 2019 and included online forms, key stakeholder forums and resident participation forums. The program received 300 feedback forms, 200 poll responses and over 3000 recorded interactions.
 - d. *City of Joondalup:* The major review of the SCP was conducted in 2017 and used online and print surveys to gather 414 responses throughout a 21-day consultation period.
- 11. The Advisory Standards (*as per the Integrated Planning and Reporting Advisory Standards September 2016*) for the Development of a Strategic Community Plan are as follows:
 - a. Achieving Standard is met when A Council has adopted a Strategic Community Plan that meets all of the regulatory requirements:
 - i. A minimum ten-year timeframe
 - ii. States community aspirations vision, outcomes5 and priorities
 - iii. Developed or modified through engagement with the community, and this is documented
 - iv. Has regard to current and future resource capacity, demographic trends and strategic performance measurement
 - v. Is adopted, or modifications to it are adopted, by an absolute majority of council
 - vi. is subject to a full review scheduled for 4 years from when it is adopted
 - vii. The local government has a community engagement policy or strategy

- viii. Community engagement involves at least 500 or 10% of community members, whichever is fewer, and is conducted by at least 2 documented mechanisms
 - ix. A Strategic Review is undertaken every two years, alternating between a Minor Strategic Review and a Major Strategic Review
- b. Intermediate Standard is met when:
 - i. The Strategic Community Plan connects most of the activities and services that are delivered by the local government with the community's aspirations - vision, outcomes and priorities
 - ii. The Strategic Community Plan takes into account a range of relevant external factors, including relevant plans of State and Commonwealth agencies
 - iii. Community engagement involves more than the minimum number of community members as provided for in the Achieving Standard, is inclusive and uses more than the minimum number of documented mechanisms that apply in the Achieving Standard
- c. Advanced Standard is met when:
 - i. The Strategic Community Plan meets "Achieving" and "Intermediate Standards"
 - ii. The Strategic Community Plan connects all of the activities and services that are delivered by the local government with the community's aspirations vision, outcomes and priorities
 - iii. The Strategic Community Plan demonstrates effectiveness in achieving community objectives

Stakeholder Engagement

- 12. Community engagement will be outsourced to an external consultant to ensure a contemporary and unbiased approach, and will involve residents living in the Perth Local Government, as well as businesses and community groups in the locality. It will also be extended to include those from other places who visit, work or recreate in Perth.
- 13. Business sector organisations, community sector organisations, and State, Federal and regional agencies also have a vital role to play in meeting community outcomes. Achieving some of the community outcomes will best be achieved through active engagement with these organisations during the engagement process for the development of the Strategic Community Plan.
- 14. The proposed engagement is expected to take place over a 4-6 week period, in February/March. The purpose of the engagement will be focused around the prioritisation of themes identified from current engagement information available, feedback to the community on what has been done around these themes and the identification of gaps. The approach will also involve a consolidation of the engagement required for Strategic Community Plan, Neighbourhood and City Planning projects.

Decision Implications

15. If Council approves the proposed process for the development of the 2021-2031 Strategic Community Plan, the Procurement of a suitable external consultant will commence immediately.

Strategic, Legal and Policy Implications

Strategic	
Strategic Community Plan Aspiration:	Performance
	A city led by a Council and supported by an administration that is committed to sound strategy and governance, excellence in customer service and effective and sincere engagement with all stakeholders.
Strategic Community Plan Objective:	Objective 5.1
	An integrated strategic framework with clear line of sight between community vision and operational outcome. Objective 5.2
	Contemporary community engagement systems that are inclusive, accessible and harness the capabilities of digital technologies.
Issue Specific Strategies and Plans:	All issue Specific Strategies and Plans will be impacted by the community Vision, Aspirations and Strategic Objectives in the 2021-2031 Strategic Community Plan.
Legal and Policy	
Legislation:	Section 5.56 of the Local Government Act 1995 requires all local governments to plan for the future
	Division 3 (Regulation 19 C) of the Local Government (Administration) Regulations 1996
	requires each local government to have a Strategic Community Plan and a Corporate Business Plan
	The proposed development of the 2021-2031 Strategic Community Plan will ensure that the City adheres to all legislative requirements.
Legal advice:	Not Applicable
Policy	Strategy Development Policy

The	process	proposed	adheres	to	the	policy	
requi	rements,	with multipl	e points f	for C	ouncil	inputs	
and c	discussion						

Financial Implications

16. Additional expenditure will be required above the \$28,000 that has been budgeted for in the Strategy and Reporting unit as full outsourcing to an external consultant has not previously been considered. A procurement process will be entered into, with anticipated cost of the engagement to be in the order of \$70,000. The additional required funding will be sourced from the other service units who will be benefitting from the consolidated engagement approach. If required, minor financial adjustments can be accommodated within the next budget review process.

Relevant Documents

Not Applicable.

Further Information

Not Applicable.

14.4 Reserve Transfer Request

Responsible Officer	Bill Parker, General Manager Corporate Services
Voting Requirement	Simple Majority
Attachments	Nil

Purpose

To consider a request from the State Government to relinquish Reserves 30347 and 24668, being the Perth Concert Hall and the Terrace Road car park.

Recommendation

That Council:

- 1. <u>AGREES</u> to the State Government's request to immediately relinquish the Management Order for Reserve 30347 to the Department of Local Government, Sport and Cultural Industries on the condition that the City of Perth is reimbursed with the equivalent number (416) of comparable parking bays.
- 2. <u>AGREES</u> to the State Government's request to relinquish the Management Order for Reserve 24668 to the Department of Local Government, Sport and Cultural Industries on the condition that:
 - 2.1 Reserve 24668 is required by the State Government as part of the Perth City Deal; and
 - 2.2 The City of Perth is reimbursed with the equivalent number (799) of comparable parking bays.

Background

- 16. On 27 July 2020, the City of Perth received correspondence from the Department of Planning, Lands and Heritage. The correspondence outlined that the State Government is considering significant investment in the Perth Central Business District (CBD) as a Part of the Perth City Deal and as a result is seeking to acquire two (2) Crown Reserves currently managed by the City of Perth.
- 17. To ensure the sites are available for redevelopment, the State Government has requested the City relinquish its Management Orders over the two reserves, enabling the Department of Local Government, Sport and Cultural Industries to assume management responsibility.

Discussion

- 18. A reserve is Crown land that has been set aside for a particular purpose in the public interest. Reserve 30347 and 24668 have been placed under the care, control and management of the City of Perth by way of a Management Order registered against the relevant parcels.
- 19. The Management Orders provide the City with a statutory right to manage and control the Crown land in accordance with the Management Order granted under the *Land Administration Act 1997* (LAA).
- 20. Management Orders may contain conditions on the use and development of the reserve and may grant the management body certain powers to deal with the land, such as the power to lease and/or license.
- 21. In a letter dated 27 July 2020, it was requested the City relinquish Reserve 30347 and Reserve 24688 to facilitate the delivery of the Perth City Deal.
- 22. The two reserves in question are detailed below:

a. Reserve 30347 – Perth Concert Hall

Reserve 30347 is currently contained within Lot 853 on Deposited Plan 174436 and being the whole of the land comprised in Crown Land Title Volume LR3062 Folio 782.

Reserve 30347 is vested in the City pursuant to a Management Order for the purpose of 'Concert Hall, Restaurant Tavern, Vehicle Parking & Uses Ancillary thereto' together with the power to lease for any term not exceeding 21 years subject to the consent of the Minister for Lands (Minister) first being obtained as required under section 18 of the LAA.

Lot 853 is currently subject to a registered lease in favour of the Perth Theatre Trust (PTT) and a heritage memorial. The site is currently subject to an easement to the Water Authority of Australia.

The subject site is 11,913m2 in area with improvements including the Perth Concert Hall and a City managed carpark comprising 416 parking bays.

b. Reserve 24668 – Terrace Road Carpark

Reserve 24688 is currently contained within Lot 478 on Deposited Plan 162097 and being the whole of the land comprised in Crown Land Title Volume LR3062 Folio 376.

Reserve 24688 is vested in the City pursuant to a Management Order E476393 for the purpose of 'Vehicle Park and Gardens Registered'.

The subject site is 31,972m2 in area with improvements including a City managed carpark and a small portion of landscaped public open space. The carpark comprises 799 parking bays.



Figure 1: The two reserves being requested by the State Government

- 23. The delivery of the Perth City Deal will provide significant benefits to the broader Perth economy. There are however direct financial implications associated with relinquishing 1,215 parking bays.
- 24. As indicated within the Financial Implications, a scenario whereby the City relinquishes both Management Orders, however retains the management of the parking businesses would be an ideal scenario delivering mutually beneficial outcomes for both the City of Perth and broader economy.
- 25. To understand the legal implications associated with the State Government's request, the City's administration sought legal advice seeking to understand:
 - a. Options around surrendering the Management Orders; and
 - b. The City's entitlement to compensation if the reserves were compulsorily taken.
- 26. The advice states that Section 50 of the LAA sets out three instances where the State may revoke a management order. They are:

- a. Where the local government agrees that the management order should be revoked;
- b. Where the Reserves have not been managed in compliance with the management order or any management plan (which is usually created by the local government in response to State concerns regarding the management of the Reserves); and
- c. It is in the public interest for the State to revoke the Management Order.
- 27. The advice confirms that it is likely that the components of the Perth City Deal would fall within the ambit of the 'public interest'. In this instance, the City would be required to surrender the Reserves.
- 28. In terms of compensation, in the event that the Minister was to determine that the revocation of the Management Orders was in the public interest, s50(3) of the LAA provides that the former management body may claim compensation under Part 10 of the LAA for any improvements made on the relevant reserve in accordance with the management order.
- 29. Under Part 10, if the State were to issue a taking order for the Reserves, the City is not entitled to compensation for the revocation of the management order itself. However, if the City were to lose the use of any erected structures or improvements on the Reserves, the City would be entitled to compensation from the State for the depreciated value of the structures and improvements.
- 30. Given that the City is in a reasonable negotiating position, it is recommended that Council relinquish both Management Orders on the condition that the equivalent number of parking bays are returned to the City of Perth for management.

Stakeholder Engagement

31. Stakeholder engagement has been limited to Commissioners, Elected Members, City of Perth employees, State Government employees and the City's nominated consultants.

Decision Implications

- 32. If Council agrees to the State's request, the City will apply to the Department of Lands for the revocation of the Management Orders. The Management Orders can then be reassigned to the Department of Local Government, Sport and Cultural Industries.
- 33. If Council declines the State Government's request, the relevant Minister may issue a Taking Order. In this instance, the City may be entitled to compensation from the State for the depreciated value of the structures and improvements.

Strategic, Legal and Policy Implications

Strategic					
Strategic Community Plan Aspiration:	People A safe, activated and welcoming city that celebrates its diversity and sense of community, providing unique educational, cultural, sporting and lifestyle offerings.				

Strategic Community Plan Objective:	Objective 1.6 Thriving and sustainable cultural, artistic and heritage industries, activities and events that encourage locals and visitors to come back for more
Issue Specific Strategies and Plans:	Not Applicable

Legal and Policy	
Legislation:	 Section 50 and Part 10 (particularly section 204) of the Land Administration Act 1997 These sections set out the instances where the State may revoke a management order and the circumstances whereby compensation may be payable to the management body for loss of use.
Legal advice:	To ensure that Council can make an informed decision on this matter, the Administration sought legal advice and commissioned a benefit cost analysis to understand the full legal and financial implications associated with the State's request.
Policy	Not applicable

Financial Implications

- 34. In terms of the financial implications, the City has approached this issue from two perspectives;
 - a. A budget perspective to understand the budget implications associated with the proposal; and
 - b. A broader economic perspective to understand the implicatons for both the City and wider economy over a 30 year time horizon.
- 35. *Budget Perspective* To understand the budget implications, the City firstly determined the net surplus for both the Perth Concert Hall and Terrace Road Carparks. In 2020/21, both carparks are forecast to generate revenue that will be offset with expenditure associated with operating the facilities. When combined, the net surplus for both carparks has been estimated at \$1.7m for the 2020/21 financial year.
- 36. Although the City would be foregoing \$1.7m by transferring both reserves, there are also benefits associated with the transfer. By transferring the reserves, the City would not need cover operating costs associated with the Perth Concert Hall (approx. \$330,000).
- 37. The greatest benefit of transferring the reserves is removing the Perth Concert Hall from the City's asset register. This facility has significant value and consequently depreciates at approximately \$1.5m per annum. From an asset management perspective, the City should be offsetting the annual depreciation with renewal expenditure. By transferring the ownership of this asset, the City would not need to renew the asset saving approximatley \$1.0m per annum.

- *38.* When taking the lost income and savings from transferring the assets into consideration, the negative impact of this proposal is estimated at \$370,000 per annum. In saying this and given the timing of the transferrs, it is unlikely to have an impact until 2021/22.
- 39. *Broader* Economic *Perspective*. Given the significant implications associated with this proposal and their intimate knowledge of the City's parking business, the City engaged ACIL Allen to undertake a financial and economic assessment over a 30 year time horizon.
- 40. A Benefit Cost Assessment ('BCA') is a commonly used quantitative framework for logically analysing the social and economic costs and benefits of a particular policy, project or investment. The output of a BCA is typically expressed as a Benefit Cost Ratio (BCR) where total benefits are divided by total costs. A BCR of greater than one indicates that the net benefits of the policy, project or investment exceed the costs this suggests economic value in investing in the option. The reverse applies for BCRs below (1) one.
- 41. ACIL Allen's BCA investigated two scenarios:
 - a. Under Scenario 1, it was assumed that parking management for the Perth Concert Hall and any development the Terrace Road site will not return to the City of Perth following construction.
 - b. Under Scenario 2, it was assumed that parking management for the Perth Concert Hall and any development on the Terrace Road site would be managed by the City of Perth following construction.
- 42. Under each scenario the BCA considers the direct implications from the City of Perth's perspective and the broader economic and social implications applicable to the wider economy.

43. Scenario 1

Under the set of assumptions used for Scenario 1, ACIL Allen estimated that the State Government's development proposal would come at a financial cost for the City of Perth, but would still generate broader economic benefits for the economy. This is a result of the City not receiving parking revenue for the Perth Concert Hall and Terrace Road Carparks over a 30 year time horizon.

- 44. From a financial perspective, the net financial cost to the City of Perth is estimated to be \$21.1 million on a discounted basis over the 30 year modelling period, with \$31.5 million in benefits offset by \$52.5 million in costs. This produces a BCR of 0.60, suggesting there are net financial costs associated with the State Government's proposal from the City of Perth's perspective.
- 45. When considering the net economic impacts, it is estimated that a further \$74.3 million in economic benefits would be generated as a result of the activity associated with the refurbishment of the Perth Concert Hall and the additional visitation to the City once the new facility opens.
- 46. Adding these additional economic benefits to the financial costs, the proposal realises an overall BCR of 2.01, which under the set of assumptions used for this study, suggests the State Government's proposal is likely to generate a positive net economic and social benefits.

		Benefits	Costs	Net	BCR*
Scenario 1	Financial	\$31.50m	-\$52.50m	-\$21.00 m	0.60

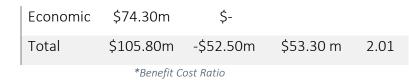


Table 1: The financial and economic implications associated with scenario 1 (\$m)

47. Scenario 2

Under the set of assumptions used for Scenario 2, ACIL Allen estimates that the State Government's development proposal would generate strong positive economic and financial benefits for the City of Perth relative to the previous scenario. This is due to the City receiving the parking revenue of both the redevelped Perth Concert Hall and any new facility constructed on the Terrace Road site.

- 48. From a financial perspective, the net benefit is estimated to be \$25.8 million on a discounted basis over the 30 year modelling period, with \$31.5 million in benefits offset by \$5.7 million in costs. This produces a BCR of 5.52, suggesting there are net financial benefits associated with the State Government's proposal from the City of Perth's perspective.
- 49. When also considering the net economic impacts, the net benefit grows to \$100.1 million on a discounted basis over the 30 year modelling period. This is the result of adding an additional \$74.3 million in net economic benefits with no additional costs, producing a BCR of 18.56. This suggests the State Government's proposal is likely to generate strongly positive net economic and social benefits.

		Benefits	Costs	Net	BCR*
Scenario 2	Financial	\$31.50m	-\$5.70m	\$25.80 m	5.53
	Economic	\$74.30 m	\$-		
	Total	\$105.80m	-\$5.70m	\$100.10 m	18.56

*Benefit Cost Ratio

Table 2: The financial and economic implications associated with scenario 2

Relevant Documents

Request from the State Government

Further information

Not applicable

15. Chief Executive Officer Reports

15.1 Appointment of Government Architect to the Design Advisory Committee

Responsible Officer	Michelle Reynolds, Chief Executive Officer	
Voting Requirement	Absolute Majority	
Attachments	Nil	

Purpose

To appoint Rebecca Moore as the state's new Government Architect to the Design Advisory Committee.

Recommendation

That Council <u>APPOINTS</u> Rebecca Moore as Government Architect to the Design Advisory Committee.

Background

- 1. The City's Design Advisory Committee is established under section 5.8 of the *Local Government Act 1995*, and is subject to the same legislative requirements as other Committees established by Council.
- 2. The membership of the Committee is confirmed by Council every two years following the Local Government ordinary elections.
- 3. At its meeting held on 26 November 2019, Council resolved to appoint the following members and deputy members to the Design Advisory Committee:

Organisation	Member	Deputy
Australian Institute of Architects	David Karotkin Warren Kerr	Peter Hobbs
Planning Institute of Australia	Chris Melsom Andrew Howe	Ben De Marchi
Landscape Architects Institute of Australia	Stuart Pullyblank	Tony Blackwell
Office of the Government Architect	Geoff Warn	Melinda Payne
City of Perth	Jayson Miragliotta	Craig Smith

Discussion

- 4. As part of the Committee's Terms of Reference, a member from the Office of the Government Architect is appointed to the Committee.
- 5. In 2019, Geoff Warn was re-appointed as the Government Architect and has now completed his term in Western Australia following seven years in the role.
- 6. Rebecca Moore has been appointed as the State's new Government Architect.

Stakeholder Engagement

Not applicable

Decision Implications

7. If Council does not support the recommendation, the role of the Government Architect will be vacant on the Design Advisory Committee.

Strategic, Legal and Policy Implications

Strategic		
Strategic Community Plan Aspiration:	Place A well planned and functional built form environment promoting	
	word class architecture, appreciation of heritage, diversity of land use and a sustainable, affordable and accessible integrated transport system Performance	
Strategic Community Plan Objective:	Objective 2.6 Stimulating, functional and attractive design outcomes across all developments	
Issue Specific Strategies and Plans:	Nil	

Legal and Policy	
Legislation:	Section 5.8 of the Local Government Act 1995
	Section 5.9(2) of the Local Government Act 1995
	Section 5.10 of the Local Government Act 1995(Absolute
	majority required for appointment of a committee member)
	Section 5.11 of the Local Government Act 1995
	Section 5.11A of the Local Government Act 1995
	(Absolute majority required for appointment of a deputy member)
Legal advice:	Not applicable
Policy	Not applicable

Financial Implications

There are no direct financial implications relating to the recommendation within this report.

Relevant Documents

Not applicable.

Further information

Not applicable.

16 Committee Reports

Nil

17 Matters for which the meeting may be closed

17.1 Security Services – Facilities and Car Parks – RFT26-20/21

Responsible Officer	Chris Kopec, General Manager Infrastructure and Operations Anne Banks-McAllister, General Manager Community Development	
Voting Requirement	Simple Majority	
Attachments	Confidential Attachment 17.1A – Evaluation Matrix	
	Confidential Attachment 17.1B – Comparative Parking and Facility Pricing Analysis	
	Confidential Attachment 17.1C – Comparative Safe City Pricing Analysis	
	Confidential Attachment 17.1D – Qualitative vs Price Matrix	
	Confidential Attachment 17.1E – Ace Security Schedule of Rates	

Purpose

To recommend appointment of a suitably qualified and experienced contractor for the supply of Security Services for City of Perth Facilities, Carparks and Safe City Patrols.

Recommendation

That Council <u>ACCEPTS</u> the most suitable tender, being that submitted by Ace Security for the Security Services for City of Perth Facilities and Car Parks (Tender RFT 000022) for a period of two years with an option to extend for a further period of one year.

Background

- 1. The City is seeking to continue a trial of the current Safe City Patrols to provide security, customer service and operational assistance throughout the City.
- 2. The City is seeking to renew an existing contract for the supply of Security patrols assisting with 24/7 operations and customer service through mobile and static guards.
- 3. The City is seeking to renew current provisions for on call Security services for City facilities responding to after hour alarms and suspicious activities.
- 4. This request for contract appointment has been considered with current Security needs across all three business areas of the City who utilise security services to provide safe and secure facilities across the City of Perth.
- 5. Selection criteria for this tender evaluation were
 - a. Resources, Personnel/Equipment 40%
 - b. Demonstrated Track Record and Personnel Experience 30%
 - c. Demonstrated Understanding and Methodology 30%

Discussion

- 6. Tenderers were required to address the following qualitative selection criteria as set out in the Tender Specifications including
 - a. Resources Key personnel and equipment able to be supplied
 - b. Demonstrated experience and track records in similar services
 - c. Demonstrated appreciation and methodology in providing the services.
- 7. Fourteen total responses were received and measured against the qualitative criteria. Of the fourteen suppliers four were shortlisted by the panel being Australian Guards and Patrols (67%), MA Services Group (67%), Ace Security (77%) and MSS Security (80%). These four suppliers were deemed low risk based on the qualitative evaluation scores above 65%.
- 8. Comparative pricing was conducted for all eligible submissions. Review of pricing between the four shortlisted suppliers indicated Ace Security was the best value for money supplier, meeting budget needs with a proposed saving of \$224,674 over the three-year term and demonstration of ability to provide the services.
- 9. MSS Security was the highest scorer from the qualitative evaluation but did not meet budget requirements. The tender panel agreed not to endorse this recommendation.

- 10. MA Services and Australian Guards and Patrols were the lowest priced submissions of the four shortlisted suppliers. The Tender panel agreed the savings on cost did not warrant the medium risk of the ability of the supplier to meet the operational needs in the qualitative criteria. The area of the submissions impacting these scores was demonstrated appreciation and methodology in providing the services. The panel agreed there was some concern in their ability to provide the level of service required for the customer facing roles. Australian Guards and Patrols hourly pricing raised concerns as there were no details relating to supply or training of guards to meet the required specifications in the tender. MA Services response indicates limited support in WA with main operations office operating out of Victoria which fails the requirement of a local WA based office as requested in the tender.
- 11. Referee checks conducted on the four shortlisted suppliers were in line with the panels scoring on service delivery. Australian Guards and Patrols and MA Services were noted with a low-level response to back of house requests including invoicing and comments on sourcing the right guards. MSS and Ace Security received high level recommendations on services provided.
- 12. Ace Security received the second highest qualitative evaluation score demonstrating a low risk and high understanding of how to supply the services to a high standard. Included were details on officers to be supplied in key roles along with proposed rosters to fit into the service requirements of the Tender. Ace also showed strong experience working within the City of Perth for large scale events, comprehensive details on delivery of services. With a saving in budget Ace was agreed as providing the best value for money for the City.

Stakeholder Engagement

13. The City has liaised with City of Perth ratepayers via a survey conducted in July 2020 regarding thoughts on how the City is performing. An outcome of this survey rated Safety and Security as an area of focus for the City.

Decision Implications

14. If the contract appointment is not approved or declined, this is likely to have a significant impact on security operations of Parking Services, Facility management, Community Amenity and Safety generally across the City. Provision of services under the two existing contracts will cease at the end of November and December 2020. Council approval is required for the continued operations and ensuring community safety and security across its facilities.

Strategic, Legal and Policy Implications

People		
A safe, activated and welcoming city that celebrates its diversity and sense of community, providing unique educational, cultural, sporting and lifestyle offerings.		
Objective 1.1		
Safe, clean and inviting public places that are well patronised and enjoyed by all.		
Corporate Business Plan – Parking and Safe City Strategy		
Area Specific Informing Strategies Table 2 and further details included in each Service Unit Plan section 10 Appendix.		
Legal and Policy		
Local Government Act 1995:		
Section 3.18 Re: administration of local laws		
Section 3.53 Re: control of unvested facilities		
Section 3.54 Re: control of land under the control of the City		
Section 3.57 Re: requirement to tender for goods and service provider		
Generally, Division 2 of the <u>Local Government (Functions and General)</u> <u>Regulations 1996</u> in relation to tendering for goods and service providers and Division 3 in relation to pre-qualification		
N/A		
19.1 Risk Management		
To protect the community, the City of Perth and its workers against foreseeable risks through eyes on the street detecting and deterring antisocial behaviour.		
9.7 Purchasing		
The tender process has been conducted in accordance with Council Policy 9.7.		

Financial Implications

The financial implications of the recommendation(s) are accommodated within the existing budget.

Account Number	1116-XXX-10-10001-7245	Operating
	1101-XXX-10-10001-7245	
	1067-100-50-10490-7245	
Account Description	Parking Services – Security Services	
	Infrastructure and Assets – Security Services	
	Community Amenity and Safety – Security Services	
Total Budget	\$4,800,000	
Budget – This report	\$4,575,326	
Remaining Budget	\$224,674	
Budget Impact	Projected under budget for 3 years of contract	

Relevant Documents

Not applicable.

Further information

Not applicable.



Confidential Attachments 17.1A – 17.1E

Item 17.1 – Security Services – Facilities and Car Parks – RFT26-20/21

Agenda Briefing Session 17 November 2020

Distributed to elected members under separate cover

18 Motions of which notice has been given

This item will be dealt with at the Ordinary Council Meeting.

19 Urgent Business

This item will be dealt with at the Ordinary Council Meeting.

20 Closure